# **Office of Attorney General**

## **Bureau of Criminal Investigation**

Crime in North Dakota, 2018

Wayne Stenehjem Attorney General

Prepared by Colleen Weltz NIBRS/UCR Program Manager 2019

#### INTRODUCTION

The North Dakota Incident-Based Reporting (IBR) program involves the collection, compilation, and analysis of crime and arrest statistics reported by the various local law enforcement agencies throughout the state. Fifty-three sheriff departments, 52 police departments, 10 Task Forces and the ND Highway Patrol reported to the ND IBR program in 2018.

Every effort is taken to include the homicide offenses/arrests that occur on the Tribal Law Enforcement jurisdictions. Tribal law enforcement agencies do not participate in the state ND IBR program.

**INCIDENT-BASED REPORTING:** North Dakota law enforcement agencies use a standard incident form or RMS software to collect data on each incident reported to their respective agencies. Data collected includes: type of incident, where and when the incident took place, victim characteristics, suspect/arrestee characteristics, property involved in the incident, etc.

To allow for comparison among several geographic or jurisdictional areas with differing populations or to allow comparisons across time in an area undergoing population fluctuations, the ND IBR program provides for the calculation of crime rates to remove any potential biases created by population differences. Because a rate relates the incidence of activity to population, it is possible to measure annual fluctuations in criminal activity by comparing rates of crime reported in any given year with those reported in other years. National publications report crime rates calculated based on the number of reported offenses per 100,000 population. This publication provides crime rate information calculated in the same manner.

#### **Trends**

The 2018 Crime in North Dakota is based solely upon incident data. Data submitted by ND IBR to the FBI is converted from incident based statistics to the summary system of reporting. In the FBI data, only the most serious of the eight Index crimes are reported. The number of victims is counted in the most serious offenses of homicide, assault, kidnapping or rape. We strongly discourage attempting to compare the ND IBR data to any previously UCR Summary data released by North Dakota or the FBI in the Crime in the United States publications. The data sets are not comparable due to the number of types of crimes reported and that all offenses in the incident are reported in ND IBR.

#### Differences between ND IBRS and FBI released data

The Crime in North Dakota 2018 is a crime statistic publication using the National Incident-Based Reporting System (NIBRS). There are important factors that must be considered when reading or using this report as well as crime statistic reports available from the FBI or other sources:

- 1. The data used to compile this report are based on a "snapshot" of the ND state repository database as of April 18<sup>th</sup>, 2019. In NIBRS, there are no 'fixed" statistics because law enforcement agencies update their incidents as new information becomes available
- 2. The data used in this report are based on the NIBRS method of submitting crime statistics. It is more comprehensive and detailed than the Summary Reporting System used in the past so the statistics in NIBRS and Summary Reporting should not be compared.
- 3. The data displayed in this report should not be compared to the FBI Crime in the US 2018 report which will be published later this year. Even though North Dakota forwards the crime data submitted via NIBRS to the FBI, the FBI converts that data to the Summary Reporting System and the offenses are counted differently.
- 4. The data displayed per agency in this report should <u>not</u> be used to compare to other agencies or compile "ranking" of cities and counties. There are several variables which contribute to crime in a particular jurisdiction, including the demographics/economics/cultural makeup of the population, the local industrial/economic base, its dependence upon neighboring jurisdictions, the transportation system, its economic dependence on non-residents (such as tourists, shoppers, or other day-time visitors), and its proximity to military installations, correctional facilities, universities/colleges, or state hospitals.

#### **Classification of Offenses**

All offenses are classified on the basis of law enforcement investigation in accordance with national NIBRS offense definitions and are not necessarily identical to the NDCC definitions. Because NIBRS identifies and tallies law enforcement contact, offense classifications are not based on filings of the prosecutor, court, medical examiner, jury, or other judicial or subsequent findings.

#### **National Incident-Based Reporting System (NIBRS)**

NIBRS divides offenses into two (2) categories of offenses designated as Group A - Incident and Group B -Arrest.

- 1. The Group A offenses collected in the NIBRS program are: Animal Cruelty; Arson; Assaults; Bribery; Burglary; Counterfeiting/Forgery; Destruction/Damage/Vandalism of Property; Drug/Narcotic Offenses; Embezzlement; Extortion/Blackmail; Frauds; Gambling Offenses: Homicide Offenses; Human Trafficking Offenses: Kidnapping/Abduction; Larceny/Theft Offenses; Motor Vehicle Theft: Pornography/Obscene Material Offenses; Prostitution Offenses; Robbery; Sex Offenses; Non-Forcible Sex Offenses; Stolen Property Offense and; Weapon Law Violations. Group A offenses include statistical data on the incident, all offenses committed, property involved, weapons involved, victim and offender demographics, arrest information, and clearance status.
- 2. Group B offenses, for which only arrest data are collected, include: Bad Checks; Curfew/Vagrancy Violations; Disorderly Conduct; Driving Under the Influence; Non-Violent Family Offenses; Liquor Law Violations; Peeping Tom; Trespass of Real Property; and All Other Non-Traffic Offenses.

#### **Counting Offenses**

For counting purposes, agencies should count one offense for each victim of a Crimes Against Persons, one offense for each distinct operation of a Crimes Against Property (with the exception of motor vehicle theft, where one offense is counted for each stolen vehicle), and one offense for each Crimes Against Society. All crimes committed within the same incident by the same person or group of persons, without a significant time or space interval separating them, are reported in NIBRS - a hierarchy rule does not exist as it does in Summary Reporting. For example, if a rape case involves crimes of motor vehicle theft and kidnapping, all crimes are reported. However, if a crime is an inherent part of another crime, only one crime may be appropriately reported. For example, larceny is inherent in the crime of burglary and would not be reported as a separate crime in the incident; however, if the suspect, upon leaving the residence, takes items outside the structure, larceny would be reported as a second crime. As another example, assault is an element in robbery and would not be reported as a crime separately from the robbery; however, if the suspect forces the victim to engage in a sexual act, both a robbery and sex offense would be reported because a sexual act is not an element of robbery.

#### **Arrests**

In NIBRS, the law enforcement agencies collect detailed data elements related to incidents and arrests. The Group A - Incident Reports are comprised of segments (Administrative, Offense, Property, Victim, Offender, and Arrestee) and within the segments are multiple data elements identifying the incident, such as originating agency identifier (ORI), incident number, date, location, offense, demographics, and other relevant segment categories. Therefore, unlike Summary Reporting, NIBRS arrests and clearances can be submitted as updates to the Group A - Incidents reported.

#### **Clearances**

In NIBRS, clearances are based on the incident-level rather than the offense-level. If one offense within an incident is cleared, all offenses in that incident are cleared. Likewise, the arrest of one offender in an incident will clear it even if other offenders have not been arrested yet. Clearances by arrest are automatically created when an Arrest Segment is submitted with a Group A - Incident. An incident cannot be cleared exceptionally if there has been an arrest. Not all crimes are cleared within the calendar year in which the offense occurs.

Clearances by Exceptional Means allow an agency to clear an incident without an arrest. The criteria include: 1) the identity of at least one offender must be known; 2) sufficient probable cause must have been developed to support the arrest and prosecution of the offender; 3) the offender's exact location must be known, and; 4) there must be a reason, outside of law enforcement's control, which prevents the arrest. For example, the death of the offender or the offender is in the custody of another jurisdiction.

## TABLE OF CONTENTS

<u>Introduction</u>	1
Table of Contents	4
North Dakota Crime Summary, 2018	5
Statewide Analysis	6
Group A Offenses	9
Crimes Against Persons	16
Crimes Against Property	21
Crimes Against Society	23
Group B Offenses	25
Arrests in 2018	28
Arrests 2014-2018	37
<u>Drug/Narcotics Analysis</u>	45
DUI Arrest Analysis	49
Crime Summary by Reporting County Sheriff's Office	51
Crime Summary by Reporting Police Department	105
NIBRS Offense Definitions	162
Full-Time Law Enforcement Employees	174

#### **NORTH DAKOTA CRIME SUMMARY, 2018**

In 2018, 48,188 Group A offenses were reported by local law enforcement agencies. This is an increase of 0.1 percent from the total of 48,148 reported in 2017.

The Census Bureau estimate of North Dakota's population for 2018 is 760,077. The crime rate per 100,000 population for 2018 is 6339.9. The crime rate for 2017 was 6373.9 per 100,000 population. This is a 0.5 percent decrease in the crime rate of the Group A offenses.

The total number of reported Crimes Against Persons (e.g. murder, rape, and assaults) was 10,310. This represents an increase of 5.3 percent from the total of 9,790 reported in 2017. In 2016, 9,606 Crimes Against Persons were reported.

Crimes Against Persons offenses comprised 21.4 percent of reported Group A crime offenses in North Dakota in 2018.

Collectively, Crimes Against Property (e.g. burglary, robbery, larceny/theft and motor vehicle theft) decreased by 4.6 percent from 25,012 reported in 2017 to 23,854 reported in 2018.

Crimes Against Property accounted for 49.5 percent of total Group A crime offenses reported in 2018.

In 2018, the total number of Crimes Against Society (e.g. drug/narcotics violations, drug equipment violations, and weapon violations) reported 14,024. This is an increase of 5.1 percent from 2017 total of 13,346. In 2016, 12,427 Crimes Against Society were reported.

North Dakota law enforcement agencies reported 33,056 arrests in 2018. A total of 34,309 arrests was reported in 2017.

In 2018, juvenile arrests accounted for 12.1 percent of the total arrests.

The number of reported arrests in 2018 for DUI decreased to 5,148 from 5,597 reported in 2017.

Arrests for Drug/Narcotics Violations increased 7.4 percent from a 2017 total of 5,078 to 5,455 in 2018.

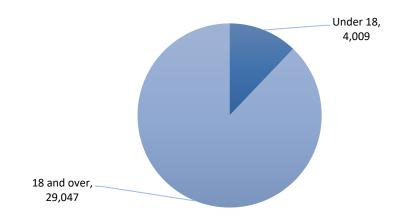
# STATEWIDE CRIME ANALYSIS

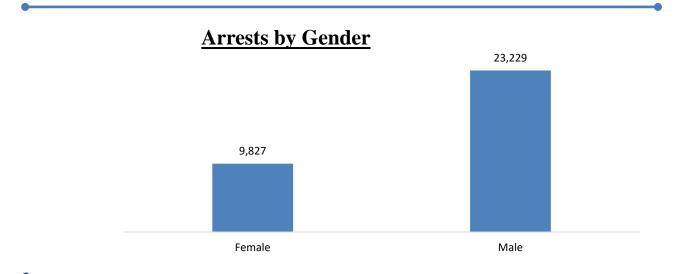
## North Dakota Statewide - 2018

2018 Population Estimate		760,077		Offenses Arrests		ests	
Offense Overview			Group A Offenses	Reported	Cleared	Adult	Juvenile
		40.400	Crimes Against Persons	·			
Offense Total		48,188	Murder	17	16	12	0
Number Cleared		22,630	Negligent Manslaughter	4	2	2	0
Percent Cleared		46.96 %	Kidnapping/Abduction	112	70	30	5
Group A Crimes per 100,	000	6,339.9	Rape Sodomy	315 32	69 11	25 3	14 4
population			Sexual Assault W/Object	7	2	0	1
Arrest Overview			Fondling	509	100	32	21
Total Aurosta		22.056	Incest	7	5	1	1
Total Arrests		33,056	Statutory Rape	91 1,304	25 795	20 543	8 63
Adult Arrests		29,047	Aggravated Assault Simple Assault	5,874	3,209	1,954	406
Juvenile Arrests		4,009	Intimidation	1,464	803	371	90
Unknown Age		0	Stalking	571	70	37	3
Arrests per 100,000 popula	tion	4,349.0	Commercial Sex Acts	3	0	2	0
Arrests per 100,000 popula	шоп	4,349.0	Involuntary Servitude	0	0	0	0
Average number offenses/in	ncident	1.25	Crimes Against Property			_	
			Arson Bribery	38	10 2	7	2
Domestic Incident Victims			Burglary	2,505	356	212	44
Offense	Reported	Cleared	Counterfeiting/Forgery	935	224	137	4
Murder	11	10	Destruction/Damage/Vandalism	4,223	822	320	122
	667		Embezzlement	119	42	32	2
Aggravated Assault Simple Assault	3,669	483 2,106	Extortion/Blackmail False Pretenses	35 985	1 290	0 223	0
Intimidation	3,009	2,100	Credit Card/ATM Fraud	436	61	19	6
Stalking	376 176	239 25	Impersonation	448	80	24	8
Rape	69	23 17	Welfare Fraud	2	0	0	0
Sodomy	17	8	Wire Fraud Identity Theft	146 598	2 80	1 38	0
Sexual Assault W/Object	3	2	Hacking/Computer Invasion	45	0	0	0
Fondling	122	31	Motor Vehicle Theft	1,626	374	165	51
Incest	5	4	Robbery	158	63	54	9
Statutory Rape	18	6	Stolen Property Offenses	559	379	256	
Kidnapping/Abduction	76	54	Pocket-picking Purse-snatching	5	1 0	0	0
Total	5,211	2,985	Shoplifting	2,442	1,543	1,445	189
·	0,211	2,300	Theft From Building	946	179	108	25
Group B Arrests			Theft From Coin Machine	40	3	3	1
Offense	Adult	Juvenile	Theft From Motor Vehicle Theft of Motor Vehicle Parts	1,439 174		92 1	11
Bad Checks	43	0	All Other Larceny	5,945	871	644	112
Curfew/Loitering/Vagrancy	43	106	Crimes Against Society	,		_	
Disorderly Conduct	946	644	Animal Cruelty	82	20	12	1
DUI	5,107	41	Drug/Narcotic Violations	6,884		5,025	
Family-Non Violent	113	244	Drug Equipment Violations	6,250	5,489	2,532	143
Liquor Law Violations	2,244	385	Betting/Wagering	0	0	0	0
Peeping Tom	2,244	2	Operating/Promoting Gambling Gambling Equipment Violations	0	0	1 0	0
Trespass	888		Sports Tampering	0	0	0	0
All Other Offenses	4,973		Pornography/Obscene Material	139	35	15	8
Total Group B	14,318		Prostitution	5	1	7	0
-our oroup B	1-7,010	2,173	Prostitution Assisting/Promoting	6	3	2	0
			Purchasing Prostitution Weapon Law Violations	12 646	7 525	2 318	23
			TOTAL POLICE TOTAL PROPERTY OF THE PROPERTY OF	0-10	J <b>2</b> J	210	23

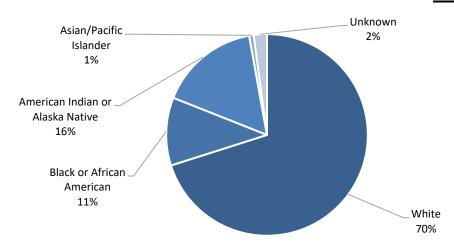
## **Statewide Total Arrests Reported, 2018**

### **Arrests by Age Group**





## **Arrests by Race**



## **Group A Offenses**

Group A offenses includes the crimes of Animal Cruelty; Arson; Assaults; Bribery; Burglary; Counterfeiting/Forgery; Homicide Offenses; Destruction/Damage/Vandalism of Property; Drug/Narcotic Offenses; Embezzlement; Extortion/Blackmail; Fraud; Gambling Offenses; Robbery; Kidnapping/Abduction; Larceny/Theft Offenses; Motor Vehicle Theft; Pornography/Obscene Material Offenses; Human Trafficking Offenses; Prostitution Offenses; Sex Offenses; Non-Forcible Sex Offenses; Stolen Property Offenses and; Weapon Law Violations.

In 2018, 48,188 Group A offenses were reported by local law enforcement agencies. This is an increase of 0.1 percent from the total of 48,148 reported in 2017.

The Census Bureau estimate of North Dakota's population for 2018 is 760,077. Based on that total, the crime rate per 100,000 population for 2018 was 6339.9, as compared to 6373.9 for 2017.

Nearly 47 percent of Group A crime offenses were reported as cleared by arrest or exceptional means. The NIBRS program defines an offense as "cleared" by law enforcement when at least one person is arrested, charged with the commission of the offense, and turned over to the court for prosecution. Several crimes may be cleared by the arrest of one person, while the arrests of many persons may clear only one offense. Law enforcement agencies may clear a crime by exceptional means when some element beyond law enforcement control precludes the placing of formal charges against the offender. Examples of circumstances that allow such clearances are the death of the offender (suicide, justifiably killed by police or private citizen, etc.); the victim's refusal to cooperate with prosecution after the offender has been identified; or the denial of extradition.

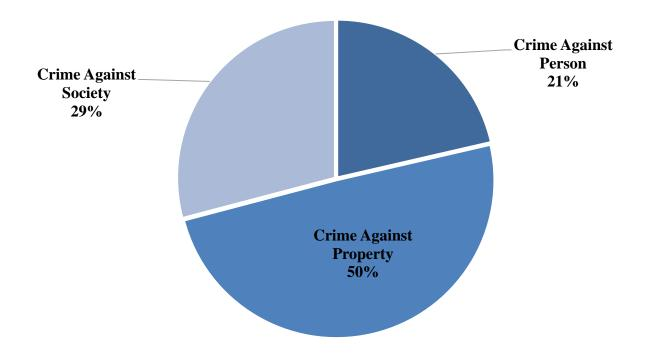
In 2018, 16,563 arrests were reported for Group A crime offenses. Of that total, 11.1 percent were arrests of juveniles.

More than \$39.3 million worth of property was reported stolen in 2018, with 33.2 percent of that amount reported as recovered by law enforcement officials.

### **Group A Offense Summary**

Year	Population	Group A Offense Total	% Change in Number from Previous Year	Crime Rate per 100,000 Population	% Change in Rate from Previous Year	Percent Cleared
2013	723,393	40,245	3.1%	5563.4	-0.3%	41.8%
2014	739,482	42,968	6.8	5810.6	4.4	42.6
2015	756,927	48,288	12.4	6379.5	9.8	42.5
2016	757,952	48,115	-0.4	6348.0	-0.5	43.7
2017	755,393	48,148	0.1	6373.9	0.4	45.7
2018	760,077	48,188	0.1	6339.9	-0.5	46.9

## Group 'A' Offenses - 2018



<b>Crimes Against Persons</b>	<b>Crimes Against Property</b>	<b>Crimes Against Society</b>
Murder	Robbery	Animal Cruelty <sup>+</sup>
Negligent Manslaughter	Burglary/Breaking & Entering	Drug/Narcotic Violations
Rape	Larceny/Theft Offenses*	<b>Drug Equipment Violations</b>
Sodomy	Motor Vehicle Theft	Gambling Offenses*
Sexual Assault w/Object	Arson	Pornography
Fondling	Destruction of Property	Prostitution Offenses*
Aggravated Assault	Counterfeiting/Forgery	Weapon Law Violations
Simple Assault	Fraud Offenses*+	
Intimidation	Embezzlement	
Stalking	Extortion/Blackmail	
Kidnapping/Abduction	Bribery	
Human Trafficking Offenses*+	Stolen Property Offense	
Incest		
Statutory Rape		
*Specific offenses exist within the crime	e category.	

<sup>&</sup>lt;sup>+</sup>Data collection for certain offenses began in 2016.

# Comparison of Group A Offenses Reported, 2017-2018

Group A Offenses	2017	2018	Percent Change
Crimes Against Persons			3 11 81
Murder	12	17	41.7%
Negligent Manslaughter	3	4	33.3
Kidnapping/Abduction	122	112	-8.2
Rape	310	315	1.6
Sodomy	27	32	18.5
Sexual Assault w/Object	13	7	-46.2
Fondling	531	509	-4.1
Incest	12	7	-41.7
Statutory Rape	104	91	-12.5
Aggravated Assault	1,216	1,304	7.2
Simple Assault	5,632	5,874	4.3
Intimidation	1,246	1,464	17.5
Stalking	551	571	3.6
Commercial Sex Acts	10	3	-70.0
Involuntary Servitude	1		-100.0
Crimes Against Property			1
Arson	61	38	-37.7
Bribery		3	
Burglary	2,673	2,505	-6.3
Counterfeiting/Forgery	931	935	0.4
Destruction/Damage/Vandalism	4,558	4,223	-7.3
Embezzlement	149	119	-20.1
Extortion/Blackmail	23	35	52.2
False Pretenses	924	985	6.6
Credit Card/ATM Fraud	532	436	-18.0
Impersonation	429	448	4.4
Welfare Fraud	2	2	0.0
Wire Fraud	106	146	37.7
Identity Theft	389	598	53.7
Hacking/Computer Invasion	22	45	104.5
Motor Vehicle Theft	1,640	1,626	-0.9
Robbery	183	158	-13.7
Stolen Property Offenses	491	559	13.8
Pocket-picking	3	2	-33.3
Purse-snatching	4	5	25.0
Shoplifting	2,805	2,442	-12.9
Theft From Building	1,024	946	-7.6
Theft From Coin Machine	25	40	60.0
Theft From Motor Vehicle	1,705	1,439	-15.6
Theft of Motor Vehicle Parts	198	174	-12.1
All Other Larceny/Theft	6,135	5,945	-3.1

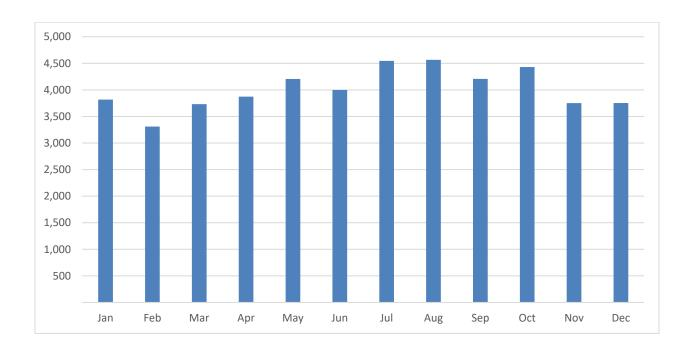
### Comparison of Group A Offenses Reported, 2017-2018 Continued

Group A Offenses	2017	2018	Percent Change
Crimes Against Society			
Animal Cruelty	45	82	82.2%
Drug/Narcotic Violations	6,453	6,884	6.7
Drug Equipment Violations	5,971	6,250	4.7
Betting/Wagering			
Gambling Equipment Violations	3		-100.0
Operating/Promoting Gambling			
Sports Tampering			
Pornography/Obscene Material	172	139	-19.2
Prostitution	20	5	-75.0
Prostitution - Assisting/Promoting	4	6	50.0
Purchasing Prostitution	45	12	-73.3
Weapon Law Violations	633	646	2.1
Total Group A Offenses	48,148	48,188	0.1

# "Top Five" Locations for Group A Offenses to Occur:

- 1. Residence/Home
- 2. Highway/Road Alley/Street
- 3. Department/Discount Stores
- 4. Parking Lots/Parking Garages
- 5. Hotel/Motels

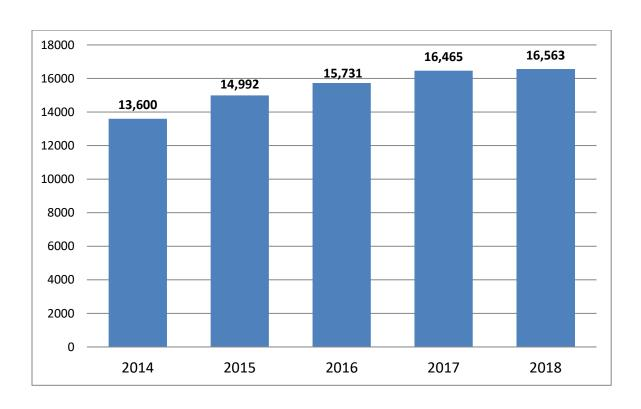
The most frequent months of crime occurrence were **July** and **August**; the least frequent was **February**.



# Arrest Totals for Group A Offenses 2014-2018

Year	Juvenile	Adult	Total
2014	1,828	11,772	13,600
2015	1,881	13,111	14,992
2016	1,892	13,839	15,731
2017	1,994	14,471	16,465
2018	1,834	14,729	16,563

# Arrest Totals for Group A Offenses 2014-2018



# Reported Group A Incidents where Offender is Suspected of Using

	Juspecie		Commenter	Not
Crimes Against Persons	Alcohol	Drugs/ Narcotics	Computer Equipment	Applicable
Murder	3	1	1	11
Negligent Manslaughter		3		1
Aggravated Assault	411	55	2	746
Simple Assault	1,505	197	1	3,262
Intimidation	191	72	21	822
Stalking	26	7	33	437
Kidnapping/Abduction	29	8		69
Rape	72	20	1	228
Sodomy	5	5		22
Sexual Assault w/Object	1	-	1	5
Fondling	79	19	1	382
Incest	1			5
Statutory Rape	8	1	5	76
Commercial Sex Acts				3
Involuntary Servitude				
Crimes Against Property				
Arson	5	2		33
Bribery	1	<u> </u>		2
Burglary	54	62	1	2,300
Counterfeiting/Forgery	14	27	31	865
Destruction/Damage/Vandalism	320	96	3	3,833
Embezzlement	2	1	5	112
Extortion/Blackmail	1	1	11	23
False Pretenses	45	40	87	814
Credit Card/ATM Fraud	3	14	38	382
Impersonation	7	4	59	379
Welfare Fraud	,	4	39	2
Wire Fraud	1	1	37	108
Identity Theft	4	3	69	522
Hacking/Computer Invasion	4	3		
		_	15	30
Robbery	26	7		127
Motor Vehicle Theft	64	55		1,437
Stolen Property Offenses	34	94	4	435
Pocket-picking				2
Purse-snatching	1			4
Shoplifting	124	54		2,269
Theft From Building	30	28		891
Theft From Coin Machine	•	1		39
Theft From Motor Vehicle	29	24	2	1,385
Theft of Motor Vehicle Parts	1 142	2	41	172
All Other Larceny/Theft	142	108	41	5,675
Crimes Against Society				
Animal Cruelty	6	2		75
Drug/Narcotic Violations	563	4,127	3	2,634
Drug Equipment Violations	516	3,807	2	2,338
Betting/Wagering	-			-
Operating/Promoting Gambling				
Gambling Equipment Violations				
Sports Tampering				
Pornography/Obscene Material	1	1	45	93
Prostitution		1		4
Prostitution - Assisting/Promoting	1	2		3
Purchasing Prostitution	1	1	1	10
Weapon Law Violations	96	169		405

st More than one category may be chosen for each offense so number will not equal the total offense counts.

## **Crimes Against Persons**

Crimes Against Persons offenses are classified according to victim type which includes the offenses of murder/non-negligent manslaughter, rape, and assaults. For counting purposes, agencies should count one offense for each victim of a Crimes Against Persons (See the NIBRS offense definitions section beginning on page 160 of this publication for definitions of these and other offenses.)

In 2018, 10,310 Crimes Against Persons were reported in North Dakota. This is a 5.3 percent increase from the 2017 total of 9,790 crimes reported. In 2016, 9,606 crimes were reported.

Crimes Against Persons offenses comprised 21.4 percent of reported Group A crime offenses in North Dakota in 2018.

The Crimes Against Persons crime rate for 2018 is 1356.4 per 100,000, as compared to 1296.0 per 100,000 in 2017. This is a 4.7 percent increase in the Crimes Against Persons crime rate. In 2016, the Crimes Against Persons crime rate was 1267.4 per 100,000 population.

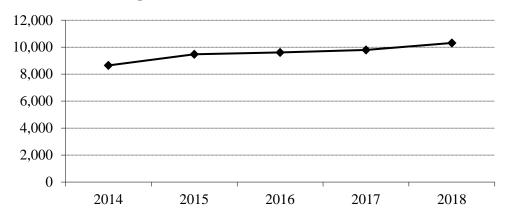
Over 50 percent of Crimes Against Persons offenses in 2018 were reported as cleared by arrest or exceptional means.

Of the 3,648 total arrests reported for Crimes Against Persons offenses, 16.9 percent were arrests of juveniles.

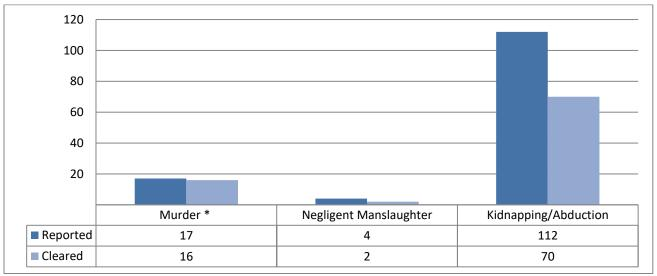
#### **Crimes Against Persons Summary**

Year	Population	Offenses	% Change in Number from Previous Year	Rate per 100,000 Population	% Change in Rate from Previous Year	Percent Cleared
2014	739,482	8,645	-1.6%	1169.1	-3.8%	51.4%
2015	756,927	9,469	9.5	1251.0	7.0	50.1
2016	757,952	9,606	1.5	1267.4	1.3	51.1
2017	755,393	9,790	1.9	1296.0	2.3	49.1
2018	760,077	10,310	5.3	1356.4	4.7	50.2

#### Crimes Against Persons Total Offenses, 2014-2018

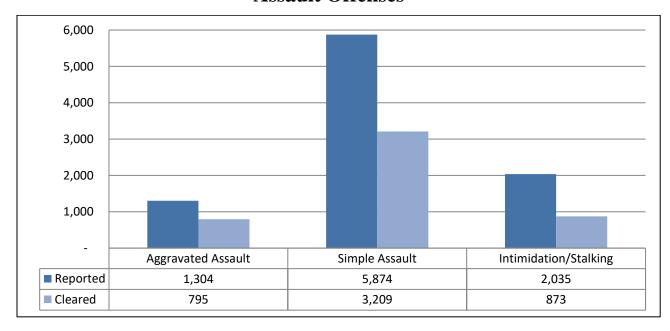


# **Crimes Against Persons Homicides & Kidnapping**

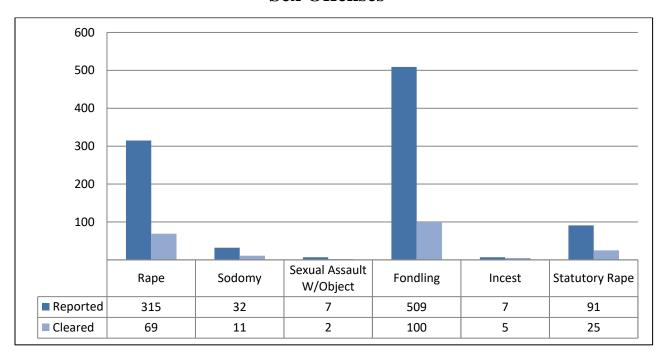


<sup>\*</sup> For a full report see Homicide in ND, 2018.


### Crimes Against Persons Assault Offenses



#### Crimes Against Persons Sex Offenses



### Crimes Against Persons Weapon Type, 2018



<sup>\*</sup>Up to 3 weapon types may be selected for each incident.

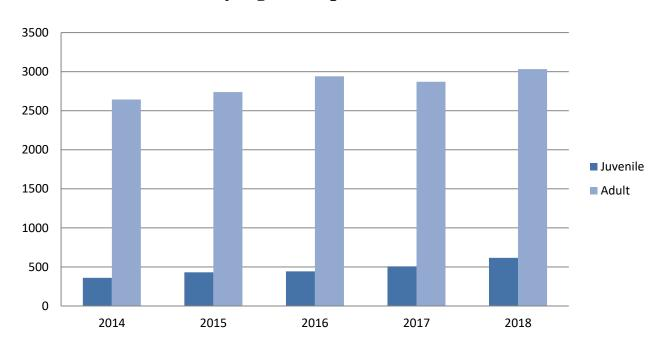
# Victim Relationships 2018

Victim to Offender	Total # of	% of Total
Relationship	Victims	Victims
Boyfriend/Girlfriend	1,953	19.1%
Acquaintance	1,767	17.3
Otherwise Known	1,241	12.1
Victim was Offender	991	9.7
Stranger	783	7.7
Former Boyfriend/Girlfriend	708	6.9
Spouse	667	6.5
Child	487	4.8
Friend	423	4.1
Sibling	419	4.1
Parent	395	3.9
Unknown	334	3.3
On-duty Peace Officer	272	2.7
Other Family Member	221	2.2
Neighbor	174	1.7
Ex-Spouse	116	1.1
Child of Boyfriend/Girlfriend	85	0.8
Stepchild	78	0.8
Homosexual Relationship	77	0.8
In-Law	76	0.7
Stepparent	60	0.6
Grandchild	40	0.4
Employer	27	0.3
Stepsibling	24	0.2
Babysittee (the baby/child)	24	0.2
Employee	20	0.2
Grandparent	15	0.2

# Arrests for Crimes Against Persons 2014-2018

Year	Juvenile	Adult	Total
2014	360	2,643	3,003
2015	431	2,738	3,169
2016	443	2,940	3,383
2017	507	2,871	3,378
2018	616	3,032	3,648

## Arrests for Crimes Against Persons By Age Group 2014-2018



## **Crimes Against Property**

Against Property includes the offenses of Burglary, Robbery, Crimes Fraud, Destruction/Damage/Vandalism, Larceny/Theft, Vehicle Theft, Motor Arson, Counterfeit/Forgery, Embezzlement, Extortion/Blackmail, Bribery and Stolen Property Offense.

In 2018, the total number of property crimes reported was 23,854. This is a decrease of 4.6 percent from the 2017 total of 25,012.

Crimes Against Property accounted for 49.5 percent of the Group A offenses reported in North Dakota. The property crime rate decreased 5.2 percent from 3311.1 per 100,000 population in 2017, to 3138.4 per 100,000 in 2018.

More than \$39.3 million worth of property was reported stolen in 2018, with 33.2 percent of that amount reported as recovered by law enforcement officials.

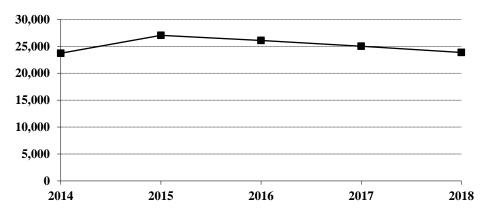
More than 23 percent of property crimes were cleared by arrest or exceptional means in 2018.

A total of 4,396 arrests was reported for property crimes. Of those, 13.9 percent were arrests of juveniles.

#### **Crimes Against Property Summary**

Year	Population	Property Offenses	% Change in Number from Previous Year	Rate per 100,000 Population	% Change in Rate from Previous Year	Percent Cleared
2014	739,482	23,712	3.8%	3206.6	1.6%	20.5%
2015	756,927	27,032	14.0	3571.3	11.4	21.5
2016	757,952	26,082	-3.5	3441.1	-3.6	22.2
2017	755,393	25,012	-4.1	3311.1	-3.8	23.6
2018	760,077	23,854	-4.6	3138.4	-5.2	23.2

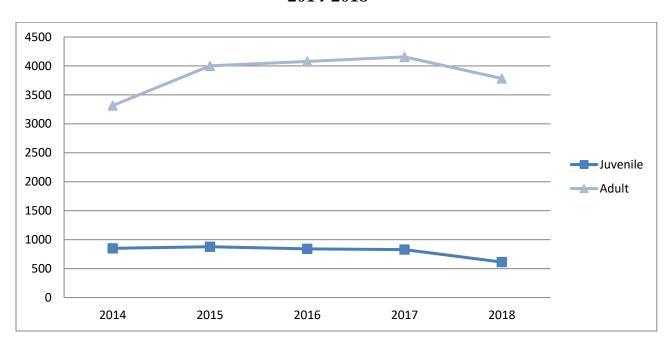
#### **Crimes Against Property Totals, 2014-2018**



### **Arrests for Crimes Against Property, 2014-2018**

Year	Juvenile	Adult	Total
2014	850	3,316	4,166
2015	878	4,001	4,879
2016	841	4,077	4,918
2017	829	4,156	4,985
2018	613	3,783	4,396

Arrests for Crimes Against Property 2014-2018



**Stolen Property Loss Due to Property Crime Offenses, 2014-2018** 

Year	Population	Total Stolen Property Loss	% Change from Previous Year	Property Loss per Capita	Percent Recovered
2014	739,482	\$38,605,788	2.9%	\$52.25	24.3%
2015	756,927	44,607,207	15.5	58.93	33.9
2016	757,952	40,167,740	-9.9	53.00	31.5
2017	755,393	37,265,230	-7.2	49.33	33.8
2018	760,077	39,393,532	5.7	51.83	33.2

## **Crimes Against Society**

Crimes Against Society includes the offenses of Drug/Narcotic Violations, Drug Equipment Violations, Prostitution Offenses, Weapon Violations, Gambling Offenses and Pornography/Obscene Material.

In 2018, the total number of Crimes Against Society reported was 14,024. This is an increase of 5.1 percent from the 2017 total of 13,346.

Crimes Against Society accounted for 29.1 percent of the Group A offenses reported in North Dakota. The Crimes Against Society rate increased 4.4 percent from 1766.8 per 100,000 population in 2017, to 1845.1 per 100,000 in 2018.

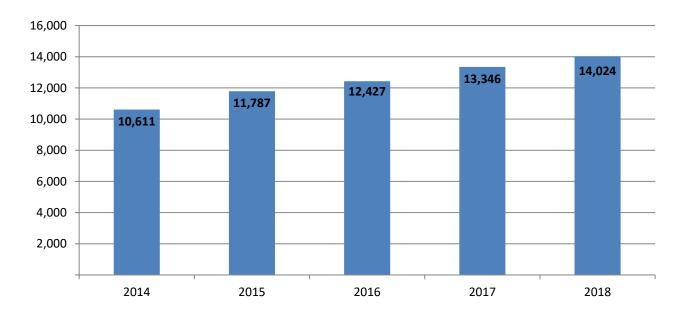
Nearly 85 percent of Crimes Against Society were cleared by arrest or exceptional means in 2018.

A total of 8,519 arrests were reported for Crimes Against Society. Of those, 7.1 percent were arrests of juveniles.

#### **Crimes Against Society Summary**

		Crimes Against	% Change in Number from	Rate per 100,000	% Change in Rate from	Percent
Year	Population	<b>Society Offenses</b>	Previous Year	Population	Previous Year	Cleared
2014	739,482	10,611	23.1%	1434.9	20.4%	84.7%
2015	756,927	11,787	11.1	1557.2	8.5	84.5
2016	757,952	12,427	5.4	1639.5	5.4	83.2
2017	755,393	13,346	7.4	1766.8	7.8	84.4
2018	760,077	14,024	5.1	1845.1	4.4	84.9

#### **Crimes Against Society, 2014-2018**



#### Crimes Against Society By Offense Type 2014-2018

Offense Type	2014	2015	2016	2017	2018
Animal Cruelty			7	45	82
Drug/Narcotic Violations	5,154	5,648	6,086	6,453	6,884
Drug Equipment Violations	4,650	5,120	5,467	5,971	6,250
Betting/Wagering					
Operating/Promoting Gambling	1	2	2	3	
Gambling Equipment Violations	1				
Sports Tampering					
Pornography/Obscene Material	105	124	107	172	139
Prostitution	54	87	51	20	5
Prostitution Assisting/Promoting	17	34	12	4	6
Purchasing Prostitution			14	45	12
Weapon Law Violations	629	772	681	633	646

#### Crimes Against Society Arrest By Gender 2014-2018

Year	Female	Male	Total
2014	1,593	4,838	6,431
2015	1,794	5,150	6,944
2016	1,976	5,454	7,430
2017	2,363	5,739	8,102
2018	2,583	5,936	8,519

#### Crimes Against Society Arrest By Age Group 2014-2018

Year	Juvenile	Adult	Total
2014	618	5,813	6,431
2015	572	6,372	6,944
2016	608	6,822	7,430
2017	658	7,444	8,102
2018	605	7,914	8,519

# **Group B Offenses**

Group B arrests include the offenses of Bad Checks, Curfew/Loitering/Vagrancy, Disorderly Conduct, Driving Under the Influence (DUI), Non-Violent Family Offenses, Liquor Law Violations, Peeping Tom, and Trespassing.

In 2018, the total number of Group B arrests reported was 16,493. This is a decrease of 7.6 percent from the 2017 total of 17,844.

Group B arrests accounted for 49.9 percent of all arrests reported in North Dakota.

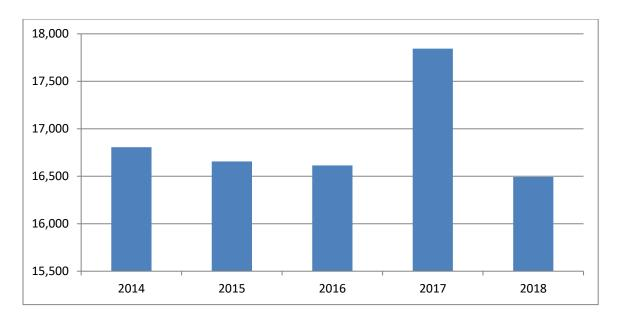
More than 72 percent of the total Group B arrests were of male in 2018.

In 2018, juvenile arrests accounted for 13.2 percent of Group B arrests.

**Group B Arrests Summary** 

Year	Population	Group B Offenses	% Change in Number from Previous Year	Rate per 100,000 Population	% Change in Rate from Previous Year
2014	739,482	16,806	-9.3%	2272.7	-11.3%
2015	756,927	16,656	-0.9	2200.5	-3.2
2016	757,952	16,614	-0.3	2192.0	-0.4
2017	755,393	17,844	7.4	2362.2	7.8
2018	760,077	16,493	-7.6	2169.9	-8.1

Group B Arrests Summary 2014-2018



#### Group B Arrests By Offense Type 2014-2018

0.00		2015	2015	20.45	
Offense Type	2014	2015	2016	2017	2018
Bad Checks	160	94	43	45	43
Curfew/Loitering/Vagrancy	88	104	114	107	110
Disorderly Conduct	1,637	1,800	1,743	1,833	1,590
DUI	6,705	6,229	5,406	5,597	5,148
Family-Non Violent	104	243	243	295	357
Liquor Law Violations	3,531	3,125	2,898	2,893	2,629
Peeping Tom	6	4	5	3	2
Trespass	477	642	999	965	912
All Other Offenses	4,098	4,415	5,163	6,106	5,702

### Group B Arrests By Gender 2014-2018

Year	Female	Male	Total
2014	4,172	12,634	16,806
2015	4,155	12,501	16,656
2016	4,572	12,042	16,614
2017	5,274	12,570	17,844
2018	4,588	11,905	16,493

Group B Arrests By Age Group 2014-2018

Year	Juvenile	Adult	Total
2014	1,829	14,977	16,806
2015	1,915	14,741	16,656
2016	1,818	14,796	16,614
2017	2,362	15,482	17,844
2018	2,175	14,318	16,493

# **ARREST ANALYSIS**

#### Arrests in 2018

Although primarily an indication of law enforcement activity, the number of arrests reported does provide a limited profile of the perpetrators of crime, especially for those crimes that have high clearance rates. Differing arrest practices, policies, and enforcement emphasis among agencies influence the volume of arrests for various offenses, particularly those against public order such as vagrancy, disorderly conduct, and related violations. However, arrests for serious crimes, e.g., robbery or burglary, are more likely to be uniform throughout all jurisdictions across the state.

The NIBRS program requires that an arrest be counted for each separate occasion an individual is taken into custody. Although several charges may be lodged against a person at the time of the arrest, only one arrest is counted for each time the person is taken into custody.

North Dakota law enforcement agencies reported 33,056 arrests in 2018. A total of 34,309 arrests was reported in 2017.

In 2018, over 12 percent of total arrests were arrests of juveniles. Seventy percent of the total was arrests of males.

The total of 7,777 reported arrests for DUI and liquor law violations represents 23.5 percent of the total arrests reported in the state of North Dakota in 2018. Arrests for DUI decreased from 5,597 in 2017 to 5,148 in 2018. Liquor law violation arrests decreased 9.1 percent from 2,893 in 2017 to 2,629 reported in 2018.

More than 70 percent of total arrests were white; over 16 percent were Native American.

These statistics are provided by local law enforcement agencies that contribute to the North Dakota IBR program. When available, only homicide arrest figures for reservations in the state are included in these totals. Tribal law enforcement agencies do not participate in the ND IBR program.

# Annual Comparison of Reported Arrests, 2017-2018

Number of Arrestees	2017	2018	% Change
Crimes Against Persons			
Murder	9	12	33.3%
Negligent Manslaughter	2	2	0.0
Kidnapping/Abduction	19	35	84.2
Rape	48	39	-18.8
Sodomy	4	7	75.0
Fondling	77	53	-31.2
Sexual Assault w/Object	1	1	0.0
Incest	4	2	-50.0
Statutory Rape	24	28	16.7
Aggravated Assault	575	606	5.4
Simple Assault	2,220	2,360	6.3
Intimidation	371	461	24.3
Stalking	23	40	73.9
Commercial Sex Acts	1	2	100.0
Involuntary Servitude			
Crimes Against Property			
Arson	14	9	-35.7
Bribery		2	
Burglary	316	256	-19.0
Counterfeiting/Forgery	143	141	-1.4
Destruction/Damage/Vandalism	463	442	-4.5
Embezzlement	53	34	-35.8
Extortion/Blackmail			
False Pretenses	229	227	-0.9
Credit Card/ATM Fraud	30	25	-16.7
Impersonation	66	32	-51.5
Welfare Fraud			
Wire Fraud	1	1	0.0
Identity Theft	37	40	8.1
Hacking / Computer Invasion			
Motor Vehicle Theft	206	216	4.9
Robbery	68	63	-7.4
Stolen Property Offenses	285	277	-2.8
Pocket-picking			
Purse-snatching	1		-100.0
Shoplifting	2,010	1,634	-18.7
Theft From Building	127	133	4.7
Theft From Coin Machine		4	
Theft From Motor Vehicle	108	103	-4.6
Theft of Motor Vehicle Parts	3	1	-66.7
All Other Larceny/Theft	825	756	-8.4

#### Annual Comparison of Reported Arrests, 2017-2018 Continued

Number of Arrestees	2017	2018	% Change
Crimes Against Society			
Animal Cruelty	10	13	30.0%
Drug/Narcotic Violations	5,078	5,455	7.4
Drug Equipment Violations	2,646	2,675	1.1
Betting/Wagering			
Gambling Equipment Violations			
Operating/Promoting Gambling	1	1	0.0
Sports Tampering			
Pornography/Obscene Material	32	23	-28.1
Prostitution	21	7	-66.7
Prostitution - Assisting/Promoting		2	
Purchasing Prostitution	17	2	-88.2
Weapon Law Violations	297	341	14.8
Group B Offenses			
Bad Checks	45	43	-4.4
Curfew/Loitering/Vagrancy	107	110	2.8
Disorderly Conduct	1,833	1,590	-13.3
Driving Under the Influence	5,597	5,148	-8.0
Family-Non Violent	295	357	21.0
Liquor Law Violations	2,893	2,629	-9.1
Peeping Tom	3	2	-33.3
Trespass	965	912	-5.5
All Other Offenses	6,106	5,702	-6.6
<b>Total Arrests</b>	34,309	33,056	-3.7

## Juvenile and Adult Arrests, 2018

Number of Arrestees	Juvenile	Adult	Total
Crimes Against Persons			
Murder		12	12
Negligent Manslaughter		2	2
Kidnapping/Abduction	5	30	35
Rape	14	25	39
Sodomy	4	3	7
Fondling	21	32	53
Sexual Assault w/Object	1		1
Incest	1	1	2
Statutory Rape	8	20	28
Aggravated Assault	63	543	606
Simple Assault	406	1,954	2,360
Intimidation	90	371	461
Stalking	3	37	40
Commercial Sex Acts		2	2
Involuntary Servitude			
Crimes Against Property			
Arson	2	7	9
Bribery		2	2
Burglary	44	212	256
Counterfeiting/Forgery	4	137	141
Destruction/Damage/Vandalism	122	320	442
Embezzlement	2	32	34
Extortion/Blackmail			
False Pretenses	4	223	227
Credit Card/ATM Fraud	6	19	25
Impersonation	8	24	32
Welfare Fraud			
Wire Fraud		1	1
Identity Theft	2	38	40
Hacking / Computer Invasion			
Motor Vehicle Theft	51	165	216
Robbery	9	54	63
Stolen Property Offenses	21	256	277
Pocket-picking			
Purse-snatching			
Shoplifting	189	1,445	1,634
Theft From Building	25	108	133
Theft From Coin Machine	1	3	4
Theft From Motor Vehicle	11	92	103
Theft of Motor Vehicle Parts		1	1
All Other Larceny/Theft	112	644	756

#### Juvenile and Adult Arrests By Offense, 2018 Continued

Number of Arrestees	Juvenile	Adult	Total
Crimes Against Society			
Animal Cruelty	1	12	13
Drug/Narcotic Violations	430	5,025	5,455
Drug Equipment Violations	143	2,532	2,675
Betting/Wagering			
Gambling Equipment Violations			
Operating/Promoting Gambling		1	1
Sports Tampering			
Pornography/Obscene Material	8	15	23
Prostitution		7	7
Prostitution - Assisting/Promoting		2	2
Purchasing Prostitution		2	2
Weapon Law Violations	23	318	341
Group B Offenses			
Bad Checks		43	43
Curfew/Loitering/Vagrancy	106	4	110
Disorderly Conduct	644	946	1,590
Driving Under the Influence	41	5,107	5,148
Family-Non Violent	244	113	357
Liquor Law Violations	385	2,244	2,629
Peeping Tom	2		2
Trespass	24	888	912
All Other Offenses	729	4,973	5,702
<b>Total Arrests</b>	4,009	29,047	33,056

## Arrests by Gender, 2018

Number of Arrestees	Female	Male	Total
Crimes Against Persons			
Murder	1	11	12
Negligent Manslaughter	1	1	2
Kidnapping/Abduction	2	33	35
Rape		39	39
Sodomy	1	6	7
Fondling	4	49	53
Sexual Assault w/Object		1	1
Incest	2		2
Statutory Rape	2	26	28
Aggravated Assault	108	498	606
Simple Assault	821	1,539	2,360
Intimidation	52	409	461
Stalking	7	33	40
Commercial Sex Acts	1	1	2
Involuntary Servitude			
Crimes Against Property			
Arson	1	8	9
Bribery		2	2
Burglary	50	206	256
Counterfeiting/Forgery	44	97	141
Destruction/Damage/Vandalism	93	349	442
Embezzlement	17	17	34
Extortion/Blackmail			
False Pretenses	81	146	227
Credit Card/ATM Fraud	12	13	25
Impersonation	13	19	32
Welfare Fraud			
Wire Fraud	1		1
Identity Theft	19	21	40
Hacking / Computer Invasion			
Motor Vehicle Theft	74	142	216
Robbery	13	50	63
Stolen Property Offenses	74	203	277
Pocket-picking			
Purse-snatching			
Shoplifting	833	801	1,634
Theft From Building	54	79	133
Theft From Coin Machine	3	1	4
Theft From Motor Vehicle	11	92	103
Theft of Motor Vehicle Parts		1	1
All Other Larceny/Theft	261	495	756

### Arrests by Gender, 2018 Continued

Number of Arrestees	Female	Male	Total
Crimes Against Society			
Animal Cruelty	6	7	13
Drug/Narcotic Violations	1,681	3,774	5,455
Drug Equipment Violations	855	1,820	2,675
Betting/Wagering			
Gambling Equipment Violations			
Operating/Promoting Gambling		1	1
Sports Tampering			
Pornography/Obscene Material	1	22	23
Prostitution	7		7
Prostitution - Assisting/Promoting		2	2
Purchasing Prostitution		2	2
Weapon Law Violations	33	308	341
Group B Offenses			
Bad Checks	16	27	43
Curfew/Loitering/Vagrancy	33	77	110
Disorderly Conduct	463	1,127	1,590
Driving Under the Influence	1,246	3,902	5,148
Family-Non Violent	187	170	357
Liquor Law Violations	826	1,803	2,629
Peeping Tom		2	2
Trespass	217	695	912
All Other Offenses	1,600	4,102	5,702
<b>Total Arrests</b>	9,827	23,229	33,056

#### Arrests by Race, 2018

Number of Arrestees	White	African American	Amer. Indian/ Alaskan Native	Asian/ Pacific Islander	Unknown	Total
Crimes Against Persons				T		
Murder	9	1	2			12
Negligent Manslaughter	2					2
Kidnapping/Abduction	24	8	3			35
Rape	18	15	4	1	1	39
Sodomy	6		1			7
Fondling	41	5	3		4	53
Sexual Assault w/Object			1			1
Incest	2					2
Statutory Rape	21	5	1	1		28
Aggravated Assault	384	109	92	7	14	606
Simple Assault	1,527	350	429	17	37	2,360
Intimidation	329	66	50	7	9	461
Stalking	37	2	1			40
Commercial Sex Acts	1				1	2
Involuntary Servitude						
Crimes Against Property						
Arson	6	1	1		1	9
Bribery	2					2
Burglary	171	33	50		2	256
Counterfeiting/Forgery	95	17	24		5	141
Destruction/Damage/Vandalism	302	48	86	1	5	442
Embezzlement	20	9	4		1	34
Extortion/Blackmail						
False Pretenses	142	22	56		7	227
Credit Card/ATM Fraud	13	5	6		1	25
Impersonation	22	5	5			32
Welfare Fraud						
Wire Fraud		1				1
Identity Theft	31	4	3		2	40
Hacking / Computer Invasion						
Motor Vehicle Theft	121	28	63		4	216
Robbery	29	17	15	1	1	63
Stolen Property Offenses	174	34	64	2	3	277
Pocket-picking						
Purse-snatching						
Shoplifting	1,073	173	358	19	11	1,634
Theft From Building	90	20	20	3		133
Theft From Coin Machine	2		2			4
Theft From Motor Vehicle	71	7	23	1	1	103
Theft of Motor Vehicle Parts	1					1
All Other Larceny/Theft	515	98	119	4	20	756

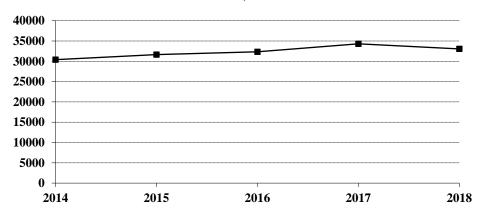
#### Arrests by Race, 2018 Continued

Number of Arrestees	White	African American	Amer. Indian/ Alaskan Native	Asian/ Pacific Islander	Unknown	Total
Crimes Against Society						
Animal Cruelty	10	1	2			13
Drug/Narcotic Violations	3,757	654	870	30	144	5,455
Drug Equipment Violations	1,971	199	427	17	61	2,675
Betting/Wagering						
Gambling Equipment Violations						
Operating/Promoting Gambling	1					1
Sports Tampering						
Pornography/Obscene Material	22	1				23
Prostitution	3	4				7
Prostitution - Assisting/Promoting	1	1				2
Purchasing Prostitution	2					2
Weapon Law Violations	238	42	46	3	12	341
Group B Offenses						
Bad Checks	33		4		6	43
Curfew/Loitering/Vagrancy	83	13	14			110
Disorderly Conduct	1,057	220	266	13	34	1,590
Driving Under the Influence	4,154	363	434	57	140	5,148
Family-Non Violent	235	30	86	2	4	357
Liquor Law Violations	2,005	134	410	20	60	2,629
Peeping Tom	1		1			2
Trespass	467	156	277	3	9	912
All Other Offenses	3,850	706	1017	33	96	5,702
<b>Total Arrests</b>	23,171	3,607	5,340	242	696	33,056

#### **Arrest Summary**

Year	Population	Arrest Total	% Change from Previous Year	Rate per 100,000 Pop.
2014	739,482	30,406	-2.3%	4111.8
2015	756,927	31,648	4.1	4181.1
2016	757,952	32,345	2.2	4267.4
2017	755,393	34,309	6.1	4541.9
2018	760,077	33,056	-3.7	4349.0

#### **Arrest Totals, 2014-2018**



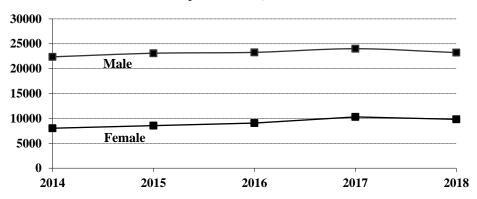
Arrests By Age Group 2014-2018

Age Group	2014	2015	2016	2017	2018
Under 10	78	89	74	72	71
10 - 17	3,579	3,707	3,636	4,284	3,938
18 - 24	9,985	9,447	9,193	9,286	8,316
25 - 34	8,313	9,207	9,887	10,595	10,384
35 - 44	4,392	4,751	4,986	5,429	5,776
45 - 54	2,862	3,121	3,072	3,029	2,932
55 - 64	1,028	1,103	1,243	1,381	1,344
65 and over	169	223	254	233	295

#### Arrests By Gender, 2014-2018

Year	Male	% of Total	Female	% of Total	Total
2014	22,376	73.6%	8,030	26.4%	30,406
2015	23,098	73.0	8,550	27.0	31,648
2016	23,275	72.0	9,070	28.0	32,345
2017	24,007	70.0	10,302	30.0	34,309
2018	23,229	70.3	9,827	29.7	33,056

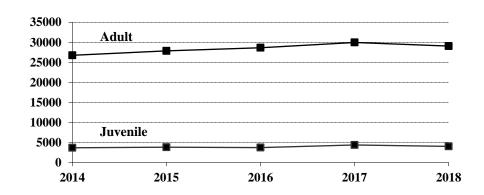
Arrests By Gender, 2014-2018



Juvenile and Adult Arrests 2014-2018

		Percent		Percent	
Year	Juvenile	of Total	Adult	of Total	Total
2014	3,657	12.0%	26,749	88.0%	30,406
2015	3,796	12.0	27,852	88.0	31,648
2016	3,710	11.5	28,635	88.5	32,345
2017	4,356	12.7	29,953	87.3	34,309
2018	4,009	12.1	29,047	87.9	33,056

Juvenile and Adult Arrests 2014-2018



#### Arrests by Offense, 2014-2018

Number of Arrestees	2014	2015	2016	2017	2018
Crimes Against Persons					
Murder	16	15	15	9	12
Negligent Manslaughter	6	4	3	2	2
Kidnapping/Abduction	17	22	25	19	35
Rape	50	35	31	48	39
Sodomy	3	4	9	4	7
Fondling	39	52	60	77	53
Sexual Assault w/Object	3	4	1	1	1
Incest		4	1	4	2
Statutory Rape	28	49	18	24	28
Aggravated Assault	492	505	526	575	606
Simple Assault	1,986	2,146	2,300	2,220	2,360
Intimidation	355	320	373	371	461
Stalking	8	9	20	23	40
Commercial Sex Acts			1	1	2
Involuntary Servitude					
Crimes Against Property					
Arson	15	16	154	14	9
Bribery	1		1		2
Burglary	230	282	272	316	256
Counterfeiting/Forgery	96	125	123	143	141
Destruction/Damage/Vandalism	437	476	504	463	442
Embezzlement	61	47	59	53	34
Extortion/Blackmail	2	1			
False Pretenses	135	169	221	229	227
Credit Card/ATM Fraud	34	31	25	30	25
Impersonation	44	38	48	66	32
Welfare Fraud			1		
Wire Fraud	1		2	1	1
Identity Theft			11	37	40
Hacking / Computer Invasion					
Motor Vehicle Theft	193	224	221	206	216
Robbery	57	44	76	68	63
Stolen Property Offenses	152	290	313	285	277
Pocket-picking	1	3			
Purse-snatching	1			1	
Shoplifting	1,845	2,162	1,905	2,010	1,634
Theft From Building	151	136	136	127	133
Theft From Coin Machine	2		3		4
Theft From Motor Vehicle	94	122	128	108	103
Theft of Motor Vehicle Parts	9	2	9	3	1
All Other Larceny/Theft	605	711	706	825	756

#### Arrests by Offense, 2014-2018 Continued

Number of Arrestees	2014	2015	2016	2017	2018
Crimes Against Society					
Animal Cruelty			3	10	13
Drug/Narcotic Violations	4,000	4,382	4,866	5,078	5,455
Drug Equipment Violations	1,996	2,080	2,179	2,646	2,675
Betting/Wagering					
Gambling Equipment Violations					
Operating/Promoting Gambling		3		1	1
Sports Tampering					
Pornography/Obscene Material	30	27	24	32	23
Prostitution	40	27	6	21	7
Prostitution - Assisting/Promoting	7	20	1		2
Purchasing Prostitution			13	17	2
Weapon Law Violations	358	405	338	297	341
Group B Offenses					
Bad Checks	160	94	43	45	43
Curfew/Loitering/Vagrancy	88	104	114	107	110
Disorderly Conduct	1,637	1,800	1,743	1,833	1,590
Driving Under the Influence	6,705	6,229	5,406	5,597	5,148
Family-Non Violent	104	243	243	295	357
Liquor Law Violations	3,531	3,125	2,898	2,893	2,629
Peeping Tom	6	4	5	3	2
Trespass	477	642	999	965	912
All Other Offenses	4,098	4,415	5,163	6,106	5,702
<b>Total Arrests</b>	30,406	31,648	32,345	34,309	33,056

#### **Juvenile Arrests by Offense, 2014-2018**

Number of Arrestees	2014	2015	2016	2017	2018
Crimes Against Persons					
Murder					
Negligent Manslaughter					
Kidnapping/Abduction	1				5
Rape	18	7	2	10	14
Sodomy	2	4	4	2	4
Fondling	12	12	19	33	21
Sexual Assault w/Object	2				1
Incest		1	1	1	1
Statutory Rape	2	6	2	5	8
Aggravated Assault	21	40	37	40	63
Simple Assault	256	322	324	349	406
Intimidation	44	39	53	64	90
Stalking	2		1	3	3
Commercial Sex Acts					
Involuntary Servitude					
Crimes Against Property					
Arson	5	4	7	4	2
Bribery					
Burglary	37	47	25	50	44
Counterfeiting/Forgery	1	2	3	5	4
Destruction/Damage/Vandalism	149	137	156	143	122
Embezzlement	7	4	8	7	2
Extortion/Blackmail					
False Pretenses	3	5	2	5	4
Credit Card/ATM Fraud	4	5	1	4	6
Impersonation	8	5	4	3	8
Welfare Fraud					
Wire Fraud					
Identity Theft				4	2
Hacking / Computer Invasion					
Motor Vehicle Theft	32	36	48	46	51
Robbery	5	9	6	8	9
Stolen Property Offenses	17	28	43	23	21
Pocket-picking					
Purse-snatching					
Shoplifting	365	428	339	350	189
Theft From Building	49	28	28	19	25
Theft From Coin Machine					1
Theft From Motor Vehicle	23	26	30	23	11
Theft of Motor Vehicle Parts	5				
All Other Larceny/Theft	140	114	141	135	112

#### Juvenile Arrests by Offense, 2014-2018 Continued

Number of Arrestees	2014	2015	2016	2017	2018
Crimes Against Society					
Animal Cruelty					1
Drug/Narcotic Violations	395	372	425	439	430
Drug Equipment Violations	195	166	150	173	143
Betting/Wagering					
Gambling Equipment Violations					
Operating/Promoting Gambling					
Sports Tampering					
Pornography/Obscene Material	7	8	11	14	8
Prostitution				2	
Prostitution - Assisting/Promoting		1			
Purchasing Prostitution					
Weapon Law Violations	21	25	22	30	23
Group B Offenses					
Bad Checks		1			
Curfew/Loitering/Vagrancy	86	104	109	106	106
Disorderly Conduct	525	703	644	658	644
Driving Under the Influence	33	40	23	24	41
Family-Non Violent	51	127	128	163	244
Liquor Law Violations	586	478	467	478	385
Peeping Tom		1	1	1	2
Trespass	44	54	42	67	24
All Other Offenses	504	407	404	865	729
<b>Total Arrests</b>	3,657	3,796	3,710	4,356	4,009

#### Juvenile Arrests By Gender 2014-2018

Year	Male	% of Total	Female	% of Total	Total
2014	2,374	64.9%	1,283	35.1%	3,657
2015	2,456	64.7	1,340	35.3	3,796
2016	2,410	65.0	1,300	35.0	3,710
2017	2,564	58.9	1,792	41.1	4,356
2018	2,466	61.5	1,543	38.5	4,009

#### **Adult Arrests by Offense, 2014-2018**

<b>Number of Arrestees</b>	2014	2015	2016	2017	2018
Crimes Against Persons					
Murder	16	15	15	9	12
Negligent Manslaughter	6	4	3	2	2
Kidnapping/Abduction	16	22	25	19	30
Rape	32	28	29	38	25
Sodomy	1		5	2	3
Fondling	26	40	41	44	32
Sexual Assault w/Object	1	4	1	1	
Incest		3		3	1
Statutory Rape	26	43	16	19	20
Aggravated Assault	471	465	489	535	543
Simple Assault	1,730	1,824	1,976	1,871	1,954
Intimidation	311	281	320	307	371
Stalking	6	9	19	20	37
Commercial Sex Acts			1	1	2
Involuntary Servitude					
Crimes Against Property					
Arson	10	12	147	10	7
Bribery	1		1		2
Burglary	193	235	247	266	212
Counterfeiting/Forgery	95	123	120	138	137
Destruction/Damage/Vandalism	288	339	348	320	320
Embezzlement	54	43	51	46	32
Extortion/Blackmail	2	1			
False Pretenses	132	164	219	224	223
Credit Card/ATM Fraud	30	26	24	26	19
Impersonation	36	33	44	63	24
Welfare Fraud			1		
Wire Fraud	1		2	1	1
Identity Theft			11	33	38
Hacking/Computer Invasion					
Motor Vehicle Theft	161	188	173	160	165
Robbery	52	35	70	60	54
Stolen Property Offenses	135	262	270	262	256
Pocket-picking	1	3			
Purse-snatching	1			1	
Shoplifting	1,480	1,734	1,566	1,660	1,445
Theft From Building	102	108	108	108	108
Theft From Coin Machine	2		3		3
Theft From Motor Vehicle	71	96	98	85	92
Theft of Motor Vehicle Parts	4	2	9	3	1
All Other Larceny/Theft	465	597	565	690	644

#### Adult Arrests by Offense, 2014-2018 Continued

Number of Arrestees	2014	2015	2016	2017	2018
Crimes Against Society					
Animal Cruelty			3	10	12
Drug/Narcotic Violations	3,605	4,010	4,441	4,639	5,025
Drug Equipment Violations	1,801	1,914	2,029	2,473	2,532
Betting/Wagering					
Gambling Equipment Violations					
Operating/Promoting Gambling		3		1	1
Sports Tampering					
Pornography/Obscene Material	23	19	13	18	15
Prostitution	40	27	6	19	7
Prostitution - Assisting/Promoting	7	19	1		2
Purchasing Prostitution			13	17	2
Weapon Law Violations	337	380	316	267	318
Group B Offenses					
Bad Checks	160	93	43	45	43
Curfew/Loitering/Vagrancy	2		5	1	4
Disorderly Conduct	1,112	1,097	1,099	1,175	946
Driving Under the Influence	6,672	6,189	5,383	5,573	5,107
Family-Non Violent	53	116	115	132	113
Liquor Law Violations	2,945	2,647	2,431	2,415	2,244
Peeping Tom	6	3	4	2	
Trespass	433	588	957	898	888
All Other Offenses	3,594	4,008	4,759	5,241	4,973
Total Arrests	26,749	27,852	28,635	29,953	29,047

#### Adult Arrests By Gender, 2014-2018

Year	Male	% of Total	Female	% of Total	Total
2014	20,002	74.8%	6,747	25.2%	26,749
2015	20,642	74.1	7,210	25.9	27,852
2016	20,865	72.9	7,770	27.1	28,635
2017	21,443	71.6	8,510	28.4	29,953
2018	20,763	71.5	8,284	28.5	29,047

#### **Drug/Narcotics Violation Analysis**

Drug/Narcotic Violations offenses increased by 6.7 percent from a total of 6,453 in 2017 to 6,884 in 2018.

More than 51 percent of the drug types for 2018 involved marijuana.

Drug/Narcotic Violations arrests increased by 7.4 percent from a total of 5,078 in 2017 to 5,455 in 2018. The arrest totals shown should not be interpreted as the number of individuals arrested for drug offenses because it is possible that some individuals may have been arrested on more than one occasion for this offense.

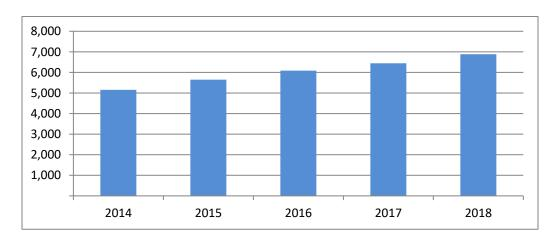
More than 69 percent of drug arrests in 2018 were arrests of males.

Juveniles (persons under the age of 18) comprised 7.9 percent of the total in 2018.

#### Drug/Narcotic Violations Offense Totals 2014-2018

Year	Total	% Change from Previous Year
2014	5,154	26.8%
2015	5,648	9.6
2016	6,086	7.8
2017	6,453	6.0
2018	6,884	6.7

# **Drug/Narcotic Violations Offense Totals 2014-2018**



#### Drug Types Seized in Drug/Narcotic Violations\* 2014-2018

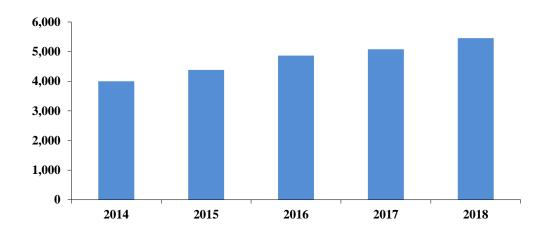
Drug Type	2014	2015	2016	2017	2018
Hashish	30	45	66	81	103
Marijuana	3,380	3,519	3,632	3,984	4,271
Crack Cocaine	4	14	20	15	9
Cocaine	75	100	112	142	118
Heroin	90	177	299	299	292
Morphine	32	29	32	18	14
Opium	28	34	43	46	52
Other Narcotics	302	361	361	297	249
Barbiturates	5	8	5	15	11
Other Depressants	71	78	110	126	109
Amphetamines/Methamphetamines	1,230	1,633	1,952	2,050	2,407
Other Stimulants	56	64	55	79	58
LSD	11	23	39	33	30
PCP	1	1			
Other Hallucinogens	50	56	52	48	79
Other Drugs	238	282	301	299	273
Unknown Type Drug	236	283	158	169	162

<sup>\*</sup>Up to 3 drug types may be selected for each incident.

# Arrests for Drug/Narcotic Violations Offense 2014-2018

Year	Total	% Change from Previous Year
2014	4,000	17.7%
2015	4,382	9.6
2016	4,866	11.0
2017	5,078	4.4
2018	5,455	7.4

# Arrests for Drug/Narcotic Violations Offense 2014-2018



Drug/Narcotic Violations Arrests By Gender, 2014-2018

		Percent		Percent	
Year	Male	of Total	Female	of Total	Total
2014	2,976	74.4%	1,024	25.6%	4,000
2015	3,200	73.0	1,182	27.0	4,382
2016	3,557	73.1	1,309	26.9	4,866
2017	3,560	70.1	1,518	29.9	5,078
2018	3,774	69.2	1,681	30.8	5,455

#### Drug/Narcotic Violations Arrests By Age Category, 2014-2018

		Percent		Percent	
Year	Juvenile	of Total	Adult	of Total	Total
2014	395	9.9%	3,605	90.1%	4,000
2015	372	8.5	4,010	91.5	4,382
2016	425	8.7	4,441	91.3	4,866
2017	439	8.6	4,639	91.4	5,078
2018	430	7.9	5,025	92.1	5,455

#### Drug/Narcotic Violations Arrests By Age Group, 2014-2018

Age Group	2014	2015	2016	2017	2018
10 - 17	395	372	425	439	430
18 - 24	1,581	1,613	1,605	1,538	1,720
25 - 34	1,154	1,358	1,577	1,773	1,784
35 - 44	483	611	743	768	928
45 - 54	301	312	355	373	424
55 - 64	79	105	150	171	156
65 and over	7	11	11	16	13

### **DUI** Analysis

Reported DUI arrests decreased 8 percent from 5,597 in 2017 to 5,148 in 2018. The arrest totals should not be interpreted as the number of individuals arrested for DUI offenses because it is possible that some individuals may have been arrested on more than one occasion.

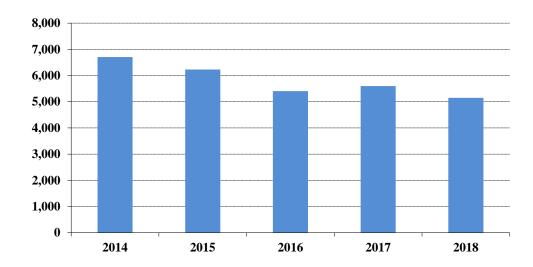
More than 75 percent of the DUI arrests in 2018 were arrests of males.

Juveniles, persons under the age of 18, made up 0.8 percent of the total in 2018.

**DUI Arrests 2014-2018** 

Year	DUI Arrests Reported	Percent Change from Previous Year
2014	6,705	-5.8%
2015	6,229	-7.1
2016	5,406	-13.2
2017	5,597	3.5
2018	5,148	-8.0

**DUI Arrests 2014-2018** 



DUI Arrests By Gender, 2014-2018

		Percent of		Percent of	
Year	Male	Total	Female	Total	Total
2014	5,361	80.0%	1,344	20.0%	6,705
2015	4,974	79.9	1,255	20.1	6,229
2016	4,215	78.0	1,191	22.0	5,406
2017	4,295	76.7	1,302	23.3	5,597
2018	3,902	75.8	1,246	24.2	5,148

DUI Arrests By Age Category, 2014-2018

Year	Juvenile	Percent of Total	Adult	Percent of Total	Total
2014	33	0.5%	6,672	99.5%	6,705
2015	40	0.6	6,189	99.4	6,229
2016	23	0.4	5,383	99.6	5,406
2017	24	0.4	5,573	99.6	5,597
2018	41	0.8	5,107	99.2	5,148

DUI Arrests By Age Group, 2014-2018

Age Group	2014	2015	2016	2017	2018
10 - 17	32	40	23	24	41
18 - 24	1,644	1,438	1,203	1,242	1,078
25 - 34	2,268	2,095	1,920	1,982	1,796
35 - 44	1,270	1,193	1,021	1,110	1,032
45 - 54	985	943	784	768	698
55 - 64	433	429	374	381	394
65 and over	72	91	81	90	109
Unknown	1				

### **REPORTING SHERIFFS' OFFICES**

### Adams County Sheriff's Office - 2018

2018 Population Estimate	•	2,288		Offen	ses	Arre	ests
Offense Overview			Group A Offenses	Reported	Cleared	Adult	Juvenile
Offense Total		67	Crimes Against Persons				
Number Cleared		13	Murder	0	0	0	0
Percent Cleared		19.40 %	Negligent Manslaughter	0	0	0	0
reiceill Clealeu		19.40 /6	Kidnapping/Abduction Rape	0	0	0 0	0 0
Group A Crimes per 100 population	,000	2,928.3	Sodomy	0	0	0	0
			Sexual Assault W/Object	0	0	0	0
Arrest Overview			Fondling Incest	2 0	0	0 0	0
Total Arrests		17	Statutory Rape	0	0	0	0
Adult Arrests		17	Aggravated Assault	2	1	1	0
Juvenile Arrests		0	Simple Assault Intimidation	6 3	2	2 0	0
Unknown Age		0	Stalking	2	0	0	0
· ·			Commercial Sex Acts	0	0	0	0
Arrests per 100,000 popula	ation	743.0	Involuntary Servitude	0	0	0	0
Average number offenses/	incident	1.26	Crimes Against Property				
Average number offerises/	ii iciu <del>c</del> i il	1.20	Arson	(		0	1
Domestic Incident			Bribery	(	1	0	1
Victims			Burglary Counterfeiting/Forgery		0 0	0	1
Offense	Reported	Cleared	Destruction/Damage/Vandalism	9		0	
Murder	0	0	Embezzlement		0	0	0
Aggravated Assault	2	1	Extortion/Blackmail	(	0	0	
Simple Assault	0	0	False Pretenses		0	0	
Intimidation	0	0	Credit Card/ATM Fraud Impersonation		0 0	0	-
Stalking	0	0	Welfare Fraud		0	0	
Rape	0	0	Wire Fraud	(	0	0	0
Sodomy	0	0			0	0	
Sexual Assault W/Object	0	0	Hacking/Computer Invasion		0	0	
Fondling	0	0	Motor Vehicle Theft Robbery		0 0	0	
Incest	0	0	Stolen Property Offenses			0	
Statutory Rape	0	0	Pocket-picking	(	0	0	0
Kidnapping/Abduction	0	0	Purse-snatching		0	0	
Total	2	1	Shoplifting Theft From Building	(	) 0 L 0	0	
			Theft From Coin Machine		0	0	
Group B Arrests			Theft From Motor Vehicle	•	3 2	0	0
Offense	Adult	Juvenile	Theft of Motor Vehicle Parts		0		1
Bad Checks	0	0	All Other Larceny	10	) 2	0	0
Curfew/Loitering/Vagrancy	0	0	Crimes Against Society				
Disorderly Conduct	1	0	Animal Cruelty	0	0	0	
DUI	6	0	Drug/Narcotic Violations Drug Equipment Violations	7	2	1 0	
Family-Non Violent	0	0	Betting/Wagering	0	0	0	
Liquor Law Violations	4	0	Operating/Promoting Gambling	0	0	0	0
Peeping Tom	0	0	Gambling Equipment Violations	0	0	0	
Trespass	0	0	Sports Tampering	0		0	
All Other Offenses	2	0	Pornography/Obscene Material Prostitution	0	0	0	
Total Group B	13	0	Prostitution Assisting/Promoting	0	0	0	_
			Purchasing Prostitution	0	0	0	0
			Weapon Law Violations	0	0		
			Total Group A Offenses	67	13	4	0

# **Barnes County Sheriff's Office - 2018**

2018 Population Estimat	е	4,145		Offen	ses	Arre	ests
Offense Overview			Group A Offenses	Reported	Cleared	Adult	Juvenile
Offense Total		50	Crimes Against Persons				
Number Cleared		23	Murder	0	0	0	0
Percent Cleared		46.00 %	Negligent Manslaughter	0	0	0	0
i ercent Oleareu			Kidnapping/Abduction Rape	0 0	0	0 0	0 0
Group A Crimes per 100 population	,000	1,206.3	Sodomy	0	0	0	0
			Sexual Assault W/Object	1	0	0	0
Arrest Overview			Fondling Incest	1 0	1	0 0	0
Total Arrests			Statutory Rape	0	0	0	0
Adult Arrests		64	Aggravated Assault	3 9	0	0	0
Juvenile Arrests		2	Simple Assault Intimidation	6	5 1	3 1	0
Unknown Age		0	Stalking	0	0	0	0
			Commercial Sex Acts	0	0	0	0
Arrests per 100,000 popula	ation	1,592.3	Involuntary Servitude	0	0	0	0
Average number offenses/	incident	1.11	Crimes Against Property				
Average number offerises/	ii ioiu <del>o</del> i Il	1.11	Arson	(		0	1
Domestic Incident			Bribery		0		1
Victims			Burglary	5		0	
Offense	Reported	Cleared	Counterfeiting/Forgery Destruction/Damage/Vandalism	1		2	
Murder	0	0	Embezzlement	(		0	
Aggravated Assault	0	0	Extortion/Blackmail	(	0	0	0
Simple Assault	5	3	False Pretenses	1	L 0	0	0
Intimidation	1	0	Credit Card/ATM Fraud	(		0	-
Stalking	0	0	Impersonation Welfare Fraud	(		0	
Rape	0	0	Wire Fraud			0	
Sodomy	0	0				0	
Sexual Assault W/Object	1	0		(	0	0	0
Fondling	0	0	Motor Vehicle Theft	3	1 -	1	0
Incest	0	0	Robbery	(		0	
Statutory Rape	0	0	Stolen Property Offenses Pocket-picking			0	
Kidnapping/Abduction	0	0	Purse-snatching			0	
Total	7	3	Shoplifting	(	0	0	0
			Theft From Building		L 0	0	
Group B Arrests			Theft From Coin Machine	(			
Offense	Adult	Juvenile	Theft From Motor Vehicle Theft of Motor Vehicle Parts	(		0	
Bad Checks	0	0	All Other Larceny		3 1	1	
Curfew/Loitering/Vagrancy		0	Crimes Against Society				
Disorderly Conduct	0	0	Animal Cruelty	0	0	0	0
DUI	17	0	Drug/Narcotic Violations	4		3	
		0	Drug Equipment Violations	8		6	0
Family-Non Violent	0		Betting/Wagering	0		0	
Liquor Law Violations	9	0	Operating/Promoting Gambling	0		0	
Peeping Tom	1	0 0	Gambling Equipment Violations Sports Tampering	0		0	
Trespass All Other Offenses	20	1	Pornography/Obscene Material	0		0	
			Prostitution	0	0	0	0
Total Group B	47	1	Prostitution Assisting/Promoting	0		0	0
			Purchasing Prostitution	0		0	
			Weapon Law Violations Total Group A Offenses	<b>50</b>		1 <b>7</b>	-
			Total Group A Offenses	50	23	17	1

### **Benson County Sheriff's Office - 2018**

2018 Population Estimat	е	6,895		Offen	ses	Arre	ests
Offense Overview			Group A Offenses	Reported	Cleared	Adult	Juvenile
Offense Total		53	Crimes Against Persons				
Number Cleared		19	Murder	0	0	0	0
Percent Cleared		35.85 %	Negligent Manslaughter	0	0	0	0
Percent Cleared		33.63 %	Kidnapping/Abduction	0 0	0	0 0	0 0
Group A Crimes per 100 population	,000	768.7	Rape Sodomy	0	0	0	0
Arrest Overview			Sexual Assault W/Object Fondling	0 4	0	0 0	0
			Incest	0	0	0	0
Total Arrests		32	Statutory Rape	0	0	0	0
Adult Arrests		30		0 6	0	0 2	0
Juvenile Arrests		2	Simple Assault Intimidation	0	0	0	0
Unknown Age		0	Stalking	2	0	0	0
			Commercial Sex Acts	1	0	0	0
Arrests per 100,000 popula	ation	464.1	Involuntary Servitude	0	0	0	0
Average number offenses/	incident	1.29	Crimes Against Property				
Average number offenses/	moldent	1.20	Arson	(		0	
Domestic Incident			Bribery	(	1		1
Victims			Burglary	1		0	
Offense	Reported	Cleared	Counterfeiting/Forgery Destruction/Damage/Vandalism	1		0 2	0
Murder	0	0	Embezzlement	(		0	-
Aggravated Assault	0	0	Extortion/Blackmail	(	0	0	0
Simple Assault	5	2	False Pretenses	(	0	0	0
Intimidation	0	0	Credit Card/ATM Fraud	(		0	-
Stalking	0	0	Impersonation Welfare Fraud	(		0	
Rape	0	0	Wire Fraud			0	
Sodomy	0	0		2	0	0	0
Sexual Assault W/Object	0	0		(	0	0	0
Fondling	1	0	Motor Vehicle Theft	6		1	0
Incest	0	0	Robbery Stolen Property Offenses	1	1	0	
Statutory Rape	0	0	Pocket-picking			0	
Kidnapping/Abduction	0	0	Purse-snatching			0	0
Total	6	2	Shoplifting	(	0	0	0
			Theft From Building	(		0	
Group B Arrests			Theft From Coin Machine	(			
Offense	Adult	Juvenile	Theft From Motor Vehicle Theft of Motor Vehicle Parts	1		0	
Bad Checks	0	0	All Other Larceny			1	0
Curfew/Loitering/Vagrancy		0	Crimes Against Society				
Disorderly Conduct	8	0	Animal Cruelty	1	0	0	0
DUI	4	0	Drug/Narcotic Violations	10		4	
Family-Non Violent	0	0	Drug Equipment Violations	7	5	3	0
Liquor Law Violations	2	0	Betting/Wagering	0	0	0	
Peeping Tom	0	0	Operating/Promoting Gambling	0	0	0	
, ,	0	0	Gambling Equipment Violations Sports Tampering	0	0	0	
Trespass All Other Offenses	3	0	Pornography/Obscene Material	0	0	0	
		-	Prostitution	0	0	0	0
Total Group B	17	0	Prostitution Assisting/Promoting	0	0	0	
			Purchasing Prostitution	0	0	0	
			Weapon Law Violations Total Group A Offenses	53	0 <b>19</b>	13	
			Total Gloup A Offerises	53	19	13	

### **Billings County Sheriff's Office - 2018**

2018 Population Estimat	е	820		Offen	ses	Arre	ests
Offense Overview			Group A Offenses	Reported	Cleared	Adult	Juvenile
Offense Total		25	Crimes Against Persons				
Number Cleared		4	Murder	0	0	0	0
Percent Cleared		16.00 %	Negligent Manslaughter	0	0	0	0
i ercent Oleareu			Kidnapping/Abduction Rape	0 0	0	0	0 0
Group A Crimes per 100 population	,000	3,048.8	Sodomy	0	0	0	0
population			Sexual Assault W/Object	0	0	0	0
Arrest Overview			Fondling	0	0	0	0
Total Arrests		9	Incest Statutory Rape	0 0	0	0	0
Adult Arrests		9	Aggravated Assault	0	0	0	0
Juvenile Arrests		0	Simple Assault	4	2	2	0
		·	Intimidation	0	0	0	0
Unknown Age		0	Stalking	0	0	0	0
Arrests per 100,000 popul	ation	1,097.6	Commercial Sex Acts Involuntary Servitude	0 0	0	0	0
		1,00110	Crimes Against Property	U	0	U	- U
Average number offenses	incident	1.19	Arson		0	0	0
B (1.1.1.1.1.1.1.1.1.1.1.1.1.1.1.1.1.1.1.			Bribery		0 0		1
Domestic Incident Victims			Burglary		0		
Offense	Reported	Cleared	Counterfeiting/Forgery	(	0	-	-
Murder	0	0	Destruction/Damage/Vandalism	4	1 -	0	1
Aggravated Assault	0	0	Embezzlement Extortion/Blackmail	(	0 0	0	
Simple Assault	4	2	False Pretenses		1 0		
Intimidation	0	0	Credit Card/ATM Fraud	(			
Stalking	0	0	Impersonation		0		1
Rape	0	0	Welfare Fraud		0	0	1
Sodomy	0	0	Wire Fraud Identity Theft		0 0		1
Sexual Assault W/Object	0	0					
Fondling	0	0	Motor Vehicle Theft		0	0	0
Incest	0	0	Robbery		0		
Statutory Rape	0	0	Stolen Property Offenses		0		
Kidnapping/Abduction	0	0	Pocket-picking Purse-snatching		0 0	0	
Total	4	2	Shoplifting	`	0	0	_
rotar	•	_	Theft From Building	(	0	0	0
Group B Arrests			Theft From Coin Machine		0		
Offense	Adult	Juvenile	Theft From Motor Vehicle Theft of Motor Vehicle Parts		0 0		
Bad Checks	Addit 0	0	All Other Larceny	1:			
Curfew/Loitering/Vagrancy		0	Crimes Against Society				
Disorderly Conduct	0	0	Animal Cruelty	C	0	0	0
DUI	3	0	Drug/Narcotic Violations	0			
Family-Non Violent	0	0	Drug Equipment Violations	O	0	0	
Liquor Law Violations	2	0	Betting/Wagering	0		0	
Peeping Tom	0	0	Operating/Promoting Gambling Gambling Equipment Violations	0		0	
Trespass	0	0	Sports Tampering			0	
All Other Offenses	1	0	Pornography/Obscene Material	o		0	
Total Group B	6	0	Prostitution	O	1	0	
Total Group D	•	J	Prostitution Assisting/Promoting	0		0	
			Purchasing Prostitution Weapon Law Violations	0		0	
			Total Group A Offenses	25		3	

# **Bottineau County Sheriff's Office - 2018**

2018 Population Estimat	e	6,470		Offen	ses	Arre	ests
Offense Overview			Group A Offenses	Reported	Cleared	Adult	Juvenile
Offense Total		189	Crimes Against Persons				
Number Cleared		100	Murder	0	0	0	0
Percent Cleared		52.91 %	Negligent Manslaughter	1	1	1	0
			Kidnapping/Abduction Rape	0 1	0	0 0	0
Group A Crimes per 100 population	,000	2,921.2	Sodomy Sexual Assault W/Object	0	0		0
Arrest Overview			Fondling	1	1	1	0
Total Arrests		113	Incest Statutory Rape	0 0	0	0 0	0
Adult Arrests		104	Aggravated Assault	3	2	2	0
Juvenile Arrests		9	Simple Assault	12	10	9	0
Unknown Age		0	Intimidation Stalking	3 2	1	0 1	1
J			Commercial Sex Acts	0	0	0	0
Arrests per 100,000 popula	ation	1,746.5	Involuntary Servitude	0	0	0	0
Average number offenses/	(incident	1.36	Crimes Against Property				
Average number onenses/	incidefit	1.30	Arson	(	0	0	0
Domestic Incident			Bribery	(			
Victims			Burglary	27		2	
Offense	Reported	Cleared	Counterfeiting/Forgery Destruction/Damage/Vandalism	13		1 2	-
Murder	0	0	Embezzlement		0		
Aggravated Assault	1	0	Extortion/Blackmail	:	ι o	0	0
Simple Assault	10	10	False Pretenses		1		
Intimidation	0	0	Credit Card/ATM Fraud Impersonation	3	0 0		
Stalking	1	1	Welfare Fraud				
Rape	1	0	Wire Fraud		0	0	
Sodomy	0	0	Identity Theft	(	0	0	0
Sexual Assault W/Object	0	0	Hacking/Computer Invasion	(			
Fondling	1	1	Motor Vehicle Theft Robbery	15	6 0		0
Incest	0	0	Stolen Property Offenses		3		
Statutory Rape	0	0	Pocket-picking		0		
Kidnapping/Abduction	0	0	Purse-snatching	(	0	0	0
Total	14	12	Shoplifting	12		11	0
			Theft From Building Theft From Coin Machine		0 0		
Group B Arrests			Theft From Motor Vehicle		3 0		
Offense	Adult	Juvenile	Theft of Motor Vehicle Parts				
Bad Checks	0	0	All Other Larceny	12	2 2	1	0
Curfew/Loitering/Vagrancy		0	Crimes Against Society				
Disorderly Conduct	0	0	Animal Cruelty	1	0	0	0
DUI	15	0	Drug/Narcotic Violations	28		19	
Family-Non Violent	0	2	Drug Equipment Violations	30		8	
Liquor Law Violations	12	1	Betting/Wagering Operating/Promoting Gambling	0	0	0	
Peeping Tom	0	0	Gambling Equipment Violations	0	0	0	
Trespass	0	0	Sports Tampering	0			
All Other Offenses	11	0	Pornography/Obscene Material	0	0	1	0
Total Group B	38	3	Prostitution	0	0	0	0
			Prostitution Assisting/Promoting Purchasing Prostitution	0	0	0	
			Weapon Law Violations	1	1	1	1
			Total Group A Offenses	189	100	66	

### Bowman County Sheriff's Office - 2018

2018 Population Estimat	е	1,473		Offen	ses	Arre	ests
Offense Overview			Group A Offenses	Reported	Cleared	Adult	Juvenile
Offense Total		19	Crimes Against Persons				
Number Cleared		7	Murder	0	0	0	0
Percent Cleared		36.84 %	Negligent Manslaughter	0	0	0	0
reiteili Glealeu		30.04 /6	Kidnapping/Abduction	0 0	0	0	0 0
Group A Crimes per 100 population	,000	1,289.9	Rape Sodomy	0	0	0	0
Arrest Overview			Sexual Assault W/Object Fondling	0 0	0	0 0	0 0
Total Arrests		9	Incest	0 0	0	0	0
		7	Statutory Rape Aggravated Assault	2	0	1	0
Adult Arrests		-	Simple Assault	4	3	2	1
Juvenile Arrests		2	Intimidation	1	1	0	1
Unknown Age		0	Stalking	0	0	0	0
400.000		044.0	Commercial Sex Acts	0	0	0	0
Arrests per 100,000 popul	ation	611.0	involuntary servicade	0	0	0	0
Average number offenses	incident	1.12	Crimes Against Property				
Average number energes	molachi	1.12	Arson	(		0	
Domestic Incident			Bribery	(		-	
Victims			Burglary	(			
Offense	Reported	Cleared	Counterfeiting/Forgery Destruction/Damage/Vandalism	(		-	-
Murder	0	0	Embezzlement			0	
Aggravated Assault	2	2	Extortion/Blackmail		0	0	0
Simple Assault	3	3	False Pretenses	3	0	0	0
Intimidation	1	1	Credit Card/ATM Fraud	(		1	-
Stalking	0	0	Impersonation	(		-	1
Rape	0	0	Welfare Fraud	(		0	_
Sodomy	0	0	Wire Fraud Identity Theft				
Sexual Assault W/Object	0	0					
Fondling	0	0	Motor Vehicle Theft	1	١ 1	1	. 0
Incest	0	0	Robbery	(	0	0	0
Statutory Rape	0	0	Stolen Property Offenses		0		
Kidnapping/Abduction	0	0	Pocket-picking	(			
			Purse-snatching Shoplifting	(	1	0	1
Total	6	6	Theft From Building		0	0	
O D. A(-			Theft From Coin Machine		0		
Group B Arrests			Theft From Motor Vehicle	(	0	0	0
Offense	Adult	Juvenile	Theft of Motor Vehicle Parts	(			-
Bad Checks	0	0	All Other Larceny	(	0	0	0
Curfew/Loitering/Vagrancy	0	0	Crimes Against Society				
Disorderly Conduct	0	0	Animal Cruelty	2		0	0
DUI	1	0	Drug/Narcotic Violations	3			
Family-Non Violent	0	0	Drug Equipment Violations	2		0	
Liquor Law Violations	2	0	Betting/Wagering Operating/Promoting Gambling			0	
Peeping Tom	0	0	Gambling Equipment Violations				
Trespass	0	0	Sports Tampering	0		0	
All Other Offenses	0	0	Pornography/Obscene Material	C	0	0	0
Total Group B	3	0	Prostitution	C	1	0	
Total Group D	,	Ū	Prostitution Assisting/Promoting	0		0	
			Purchasing Prostitution Weapon Law Violations	0		0	
			Total Group A Offenses	19		4	
			Total Group It Officiacs	13	<u>'</u>		

# **Burke County Sheriff's Office - 2018**

2018 Population Estimate	9	1,849		Offen	ses	Arre	ests
Offense Overview			Group A Offenses	Reported	Cleared	Adult	Juvenile
Offense Total		24	Crimes Against Persons				
Number Cleared		17	Murder	0	0	0	0
Percent Cleared		70.83 %	Negligent Manslaughter	0	0	0	0
		70.03 /6	Kidnapping/Abduction Rape	0 0	0	0 0	0 0
Group A Crimes per 100 population	,000	1,298.0	Sodomy	0	0	0	0
			Sexual Assault W/Object	0	0	0	0
Arrest Overview			Fondling Incest	0 0	0	0 0	0
Total Arrests		23	1	0	0	0	0
Adult Arrests		23	Aggravated Assault	0	0	0	0
Juvenile Arrests		0	Simple Assault Intimidation	3 1	3 1	3 1	0
Unknown Age		0	Stalking	0	0	0	0
			Commercial Sex Acts	0	0	0	0
Arrests per 100,000 popula	ation	1,243.9	Involuntary Servitude	0	0	0	0
Average number offenses/	incident	1.26	Crimes Against Property				
		1.20	Arson	(		0	1
Domestic Incident			Bribery	(		0	1
Victims			Burglary Counterfeiting/Forgery			0	1
Offense	Reported	Cleared	Destruction/Damage/Vandalism		2 0	0	
Murder	0	0	Embezzlement	(	0	0	0
Aggravated Assault	0	0	Extortion/Blackmail	(	1	0	
Simple Assault	2	2	False Pretenses	= = = = = = = = = = = = = = = = = = = =	1	1 0	
Intimidation	0	0	Credit Card/ATM Fraud Impersonation			0	-
Stalking	0	0	Welfare Fraud			0	1
Rape	0	0	Wire Fraud	(	0	0	0
Sodomy	0	0		(		0	1
Sexual Assault W/Object	0	0	Hacking/Computer Invasion  Motor Vehicle Theft	(	0 1	0	
Fondling	0	0	Robbery	(		0	
Incest	0	0	Stolen Property Offenses	(	0	0	0
Statutory Rape	0	0	Pocket-picking	(	0	0	0
Kidnapping/Abduction	0	0	Purse-snatching	(		0	1
Total	2	2	Shoplifting Theft From Building	(	0	0	
			Theft From Coin Machine			0	
Group B Arrests			Theft From Motor Vehicle	1	. 0	0	0
Offense	Adult	Juvenile	Theft of Motor Vehicle Parts	(			
Bad Checks	0	0	All Other Larceny		0	0	0
Curfew/Loitering/Vagrancy	0	0	Crimes Against Society				
Disorderly Conduct	1	0	Animal Cruelty	0	0	0	
DUI	3	0	Drug/Narcotic Violations Drug Equipment Violations	7	5 6	6	0
Family-Non Violent	0	0	Betting/Wagering	0	0	0	
Liquor Law Violations	2	0	Operating/Promoting Gambling	0	0	0	0
Peeping Tom	0	0	Gambling Equipment Violations	0	0	0	
Trespass	0	0	Sports Tampering Pornography/Obscene Material	0		0	
All Other Offenses	2	0	Pornography/Obscene Material Prostitution	0	0	n	0
Total Group B	8	0	Prostitution Assisting/Promoting	0	0	0	_
			Purchasing Prostitution	0	0	0	-
			Weapon Law Violations	0	0	0	
			Total Group A Offenses	24	17	15	0

# **Burleigh County Sheriff's Office - 2018**

2018 Population Estimate	е	17,410		Offen	ses	Arre	ests
Offense Overview			Group A Offenses	Reported	Cleared	Adult	Juvenile
Offense Total		1,351	Crimes Against Persons				
Number Cleared		923	Murder	0	0	0	0
Percent Cleared		68.32 %	Negligent Manslaughter	0	0	0	0
			Kidnapping/Abduction Rape	0 5	0	0 1	0 1
Group A Crimes per 100 population	,000	7,759.9	Sodomy	1	1	0	0
Arrest Overview			Sexual Assault W/Object Fondling	0 7	0	0	0 0
Total Arrests		4 074	Incest	0	0	0	0
Adult Arrests		1,271 1,188	Statutory Rape Aggravated Assault	0 15	0 12	0 11	0 3
		•	Simple Assault	125	82	49	5
Juvenile Arrests		83	Intimidation	48	25	10	1
Unknown Age		0	Stalking	1	0	0	0
Arresta par 100 000 papul	otion	7,300.4	Commercial Sex Acts	0	0	0	0
Arrests per 100,000 popula	ation	7,300.4	Involuntary Servitude	0	0	0	0
Average number offenses/	incident	1.35	Crimes Against Property				
			Arson	(		C	
Domestic Incident			Bribery		1	1	-
Victims			Burglary Counterfeiting/Forgery	64		5	
Offense	Reported	Cleared	Destruction/Damage/Vandalism	104			
Murder	0	0	Embezzlement	1		0	
Aggravated Assault	10		Extortion/Blackmail	(	0	O	0
Simple Assault	42	36	False Pretenses	4		0	
Intimidation	13	12	Credit Card/ATM Fraud	20	_	0	
Stalking	0	0	Impersonation Welfare Fraud	29		2	
Rape	1	1	Wire Fraud			0	-
Sodomy	0	0	Identity Theft			0	
Sexual Assault W/Object	0	0	Hacking/Computer Invasion	(	0	O	0
Fondling	5	1	Motor Vehicle Theft	24		10	
Incest	0	0	Robbery			0	-
Statutory Rape	0	0	Stolen Property Offenses Pocket-picking	3		5	
Kidnapping/Abduction	0	0	Purse-snatching			0	
Total	71	59	Shoplifting		1	0	-
rotar	• •		Theft From Building	2	0	C	0
Group B Arrests			Theft From Coin Machine		0		
	A duilt	luvonilo	Theft From Motor Vehicle	6		2	
Offense	Adult	Juvenile	Theft of Motor Vehicle Parts All Other Larceny	81		0 14	
Bad Checks	0	0	Crimes Against Society	0.	20	14	·
Curfew/Loitering/Vagrancy		0		_			
Disorderly Conduct	8	0	Animal Cruelty Drug/Narcotic Violations	0 473		391	
DUI	214	3	Drug Equipment Violations	319		109	
Family-Non Violent	3	3	Betting/Wagering	0	0	0	
Liquor Law Violations	168	20	Operating/Promoting Gambling	0	0	C	0
Peeping Tom	0		Gambling Equipment Violations	0			
Trespass	6	0	Sports Tampering	0	0	C	
All Other Offenses	145	7	Pornography/Obscene Material Prostitution	5	0	0	-
Total Group B	544	33	Prostitution Prostitution Assisting/Promoting	0	0		
			Purchasing Prostitution	0	0		
			Weapon Law Violations	17	13	8	0
			Total Group A Offenses	1,351	923	644	50

# Cass County Sheriff's Office - 2018

Percent Cleared   39.08 %   Group A Crimes per 100.000   3.685.4   Agapine   Advanced   Section   Arrest Overview   Total Arrests   417   Statutory Rape   Section   Adult Arrests   417   Statutory Rape   Section   Arrest Overview   Total Arrests   417   Statutory Rape   Section   O   O   O   O   O   O   O   O   O	2018 Population Estimate	9	17,773		Offen	ses	Arre	ests
Murder   Clarad   256	Offense Overview			Group A Offenses	Reported	Cleared	Adult	Juvenile
Number Cleared   39.08	Offense Total		655	Crimes Against Persons				
Percent Cleared   39.08 %   Group A Crimes per 100.000   3.685.4   Against Proportion   2	Number Cleared		256				0	
Arrest Overview	Percent Cleared		30 08 %					0
Section   Sect								
Fondling		,000	3,685.4	Sodomy	0	0	0	0
Adult Arrests 392   Aggravated Assault 9 9 3 3 3 0 0   Aggravated Assault 174   24 8 1   Intimidation 17 4 4 2 1   Aggravated Assault 174   24 8 1   Intimidation 17 4 4 2 1   Aggravated Assault 174   24 8 1   Intimidation 17 4 4 2 1   Aggravated Assault 2   Aggravated Assault 3   Aggravated Assaul	Arrest Overview			Fondling	6	0	0	0
Juvenile Arrests   25	Total Arrests		417	Statutory Rape	0	0	0	0
Unknown Age	Adult Arrests		392					0
Unknown Age	Juvenile Arrests		25	· ·				
Arrests per 100,000 population	Unknown Age		0					
Arrests per 100,000 population				_				
Arrange number offenses/incident   1.35   Arrange   Northern   N	Arrests per 100,000 popula	ation	2,346.3		0	0	0	0
Arson				Crimes Against Property				
Surglary   S3   4   1   0   0   0   0   0   0   0   0   0	Average number offenses/	incident	1.35	Arson	(	0	0	0
Victims         Reported Offense         Cleared Offense         Cleared Offense         Counterfeiting/Forgery         53         4         1         0           Murder         0         0         Destruction/Damage/Vandalism         66         6         2         0           Aggravated Assault         45         12         False Pretenses         16         0         0         0           Simple Assault         45         12         False Pretenses         16         0         0         0         0           Stalking         1         0         Wife Facult         5         0	Domestic Incident			Bribery	(	0	0	0
Destruction/Damage/Vandalism   66   6   2   0   0   0   0   0   0   0   0   0	Victims			Burglary	53	3 4	1	0
Murder         0         0         Embezzlement         0         0         0           Aggravated Assault         4         1         Extortion/Blackmail         0	Offense	Reported	Cleared					0
Aggravated Assault	Murder	0	0	_				
Simple Assault         45         12 Intimidation         10 Credit Card/ATM Fraud         5         0	Aggravated Assault	4	1					_
Intimidation		45	12	•				0
Stalking         1         0         Impresonation         5         0         0         0           Rape         3         0         Wire Fraud         0         <	· ·		4	Credit Card/ATM Fraud	Ĺ	5 0	0	0
Rape			0	•				0
Sodomy	ŭ		1					1
Sexual Assault W/Object         0         0         Hacking/Computer Invasion         0	· ·							1
Motor Vehicle Theft	,	_						
Robbery   1			Ĭ	·	17			
Statutory Rape	_	•	Ĭ	•	1	1 1	0	1
Note   Composite			1	1				1
Shoplifting   1		_	1					
Theft From Building		•	10					
Theft From Coin Machine	Total	68	18					0
Offense         Adult         Juvenile         Theft of Motor Vehicle Parts         9         3         1         0           Bad Checks         0         0         0         0         0         0         0           Curfew/Loitering/Vagrancy         0         0         0         0         0         0         0         0           DUI         140         2         2         Animal Cruelty         0         0         0         0         0         0           Family-Non Violent         0	Croup B Arrects						0	0
All Other Larceny   62   5   1   0   0				Theft From Motor Vehicle	ğ	3	1	0
Crimes Against Society   Conduct   3	Offense	Adult	Juvenile					0
Disorderly Conduct 3 0 0 0 0 0 0 0 0 0 0 0 0 0 0 0 0 0 0	Bad Checks	0	0	·	62	2 5	1	0
DUI         140         2           Family-Non Violent         0         0           Liquor Law Violations         84         14           Peeping Tom         0         0           Trespass         2         0           All Other Offenses         37         0           Total Group B         266         16           140         2           Drug/Narcotic Violations         129         102         70         3           Drug Equipment Violations         111         85         28         0           Betting/Wagering         0         0         0         0           Operating/Promoting Gambling         0         0         0         0           Gambling Equipment Violations         0         0         0         0           Sports Tampering         0         0         0         0           Pornography/Obscene Material         5         0         0         0           Prostitution         0         0         0         0           Prostitution Assisting/Promoting         0         0         0         0           Purchasing Prostitution         0         0         0         0 <td></td> <td>0</td> <td>0</td> <td></td> <td></td> <td></td> <td></td> <td></td>		0	0					
DOT	Disorderly Conduct	3	0	•				
Family-Non Violent         0	DUI	140	2	1				
Liquor Law Violations       84       14       Operating/Promoting Gambling       0	Family-Non Violent	0	0	1				
Trespass         2         0         Sports Tampering         0	Liquor Law Violations	84	14	1				
All Other Offenses 37 0  Total Group B 266 16  Pornography/Obscene Material 5 0 0 0 0 0 0 0 0 0 0 0 0 0 0 0 0 0 0	Peeping Tom	0	0	1			0	1 1
Prostitution   0   0   0   0   0   0   0   0   0	Trespass	2	0					
Total Group B         266         16         Prostitution Assisting/Promoting         0         0         0         0         0           Purchasing Prostitution         0         0         0         0         0         0         0           Weapon Law Violations         12         9         4         1	All Other Offenses	37	0	1				
Purchasing Prostitution 0 0 0 0 0 Weapon Law Violations 12 9 4 1	Total Group B	266	16					
Weapon Law Violations 12 9 4 1								0
Total Group A Offenses 655 256 126 9				1			4	1
				Total Group A Offenses	655	256	126	9

# **Cavalier County Sheriff's Office - 2018**

2018 Population Estimat	е	3,689		Offer	ises	Arre	ests
Offense Overview			Group A Offenses	Reported	Cleared	Adult	Juvenile
Offense Total		49	Crimes Against Persons				
Number Cleared		14	Murder	0	0	0	0
Percent Cleared		28.57 %	Negligent Manslaughter	0	0	0	0
reiceill Cleared		20.57 /6	Kidnapping/Abduction	0 1	0 0	0 0	0
Group A Crimes per 100 population	,000	1,328.3	Rape Sodomy	0	0	0	0
Arrest Overview			Sexual Assault W/Object Fondling	0	0	0	0
Total Arrests		25	Incest Statutory Rape	0 0	0 0	0 0	0
Adult Arrests		21	Aggravated Assault	1	1	1	0
Juvenile Arrests		4	Simple Assault	4	1	1	0
		•	Intimidation	3	1	1	0
Unknown Age		0	Stalking Commercial Sex Acts	0	0 0	0	0
Arrests per 100,000 popul	ation	677.7	Involuntary Servitude	0 0	0	0	0
, , , , ,			Crimes Against Property	- J	Ü	Ü	Ü
Average number offenses	/incident	1.20	Arson		2 0	0	0
			Bribery		0 0	0	
Domestic Incident Victims			Burglary		5 0	0	
Offense	Reported	Cleared	Counterfeiting/Forgery	(	0	0	0
	·		Destruction/Damage/Vandalism		5 2	0	
Murder	0	0	Embezzlement		0	0	1
Aggravated Assault	1	1	Extortion/Blackmail False Pretenses		0 0	0	
Simple Assault	1	1	Credit Card/ATM Fraud		1 0	0	
Intimidation	2	1	Impersonation		0	0	
Stalking _	0	0	Welfare Fraud	(	0	0	0
Rape	1	0	Wire Fraud		0	0	
Sodomy	0		Identity Theft		0	0	1
Sexual Assault W/Object	0	0	Hacking/Computer Invasion  Motor Vehicle Theft		0 0	0	1
Fondling	0	0	Robbery		0 0	0	
Incest	0	0	Stolen Property Offenses		0	0	0
Statutory Rape	0	0	Pocket-picking	(	0	0	0
Kidnapping/Abduction	0	0	Purse-snatching	(	0	0	0
Total	5	3	Shoplifting Theft From Building		0 0	0	1
			Theft From Coin Machine		0 0	0	
Group B Arrests			Theft From Motor Vehicle		0	0	1
Offense	Adult	Juvenile	Theft of Motor Vehicle Parts	(	0	0	0
Bad Checks	0	0	All Other Larceny		7 1	0	1
Curfew/Loitering/Vagrancy	, 0	0	Crimes Against Society				
Disorderly Conduct	2	0	Animal Cruelty	0	0	0	0
DUI	8	0	Drug/Narcotic Violations	6		4	1
Family-Non Violent	0	0	Drug Equipment Violations	4	3	0	
Liquor Law Violations	3	0	Betting/Wagering Operating/Promoting Gambling	0		0	
Peeping Tom	0	1	Gambling Equipment Violations	0		0	1
Trespass	0	0	Sports Tampering	0		0	
All Other Offenses	1	0	Pornography/Obscene Material	0	0	0	0
Total Group B	14	1	Prostitution	0		0	
Total Oroup D		•	Prostitution Assisting/Promoting	0		0	
			Purchasing Prostitution Weapon Law Violations	0		0	
			Total Group A Offenses	49	-	7	
						•	

# **Dickey County Sheriff's Office - 2018**

2018 Population Estimate		1,889		Offen	ses	Arre	ests
Offense Overview			Group A Offenses	Reported	Cleared	Adult	Juvenile
Offense Total		40	Crimes Against Persons				
Number Cleared		6	Murder	0	0	0	0
Percent Cleared		15.00 %	Negligent Manslaughter	0	0	0	0
			Kidnapping/Abduction Rape	0 1	0	0 0	0 0
Group A Crimes per 100,0 population	000	2,117.5	Sodomy	0	0	0	0
Arrest Overview			Sexual Assault W/Object Fondling	0 0	0	0 0	0 0
Total Arrests		17	Incest Statutory Rape	0 0	0	0 0	0
Adult Arrests			Aggravated Assault	4	4	1	0
		0	Simple Assault	4	0	0	0
Juvenile Arrests		· ·	Intimidation	0	0	0	0
Unknown Age		0	Stalking	10	0	0	0
Arrests per 100,000 popula	tion	899.9	Commercial Sex Acts Involuntary Servitude	0 0	0	0 0	0
			Crimes Against Property	U	0	U	O O
Average number offenses/in	ncident	1.18	Arson		0	0	0
Demonstratural dent			Bribery		0 0		
Domestic Incident Victims			Burglary		0	0	
	Reported	Cleared	Counterfeiting/Forgery		L 0	0	0
Murder	0	0	Destruction/Damage/Vandalism	8		0	1
Aggravated Assault	4	4	Embezzlement Extortion/Blackmail		0 0	0	
Simple Assault	2	0	False Pretenses			0	
· ·	0	0	Credit Card/ATM Fraud			0	
Intimidation	0	Ĭ	Impersonation	(	0	0	0
Stalking	-	0	Welfare Fraud	(		0	1
Rape	0	0	Wire Fraud	(		0	
Sodomy	0	0		(		0	
Sexual Assault W/Object	0	0 0	Motor Vehicle Theft			0	-
Fondling	_	Ĭ	Robbery	(	0	0	0
Incest Statutory Dana	0	0	Stolen Property Offenses	(	0	0	0
Statutory Rape	0	0	Pocket-picking	(		0	
Kidnapping/Abduction	0	0	Purse-snatching Shoplifting	(	1	0	0
Total	6	4	Theft From Building			0	
Custon D. Amanda			Theft From Coin Machine		0		
Group B Arrests	,		Theft From Motor Vehicle	(	0	0	0
Offense	Adult	Juvenile	Theft of Motor Vehicle Parts	(		0	-
Bad Checks	7	0	All Other Larceny	7	7 0	0	0
Curfew/Loitering/Vagrancy	0	0	Crimes Against Society	_,			
Disorderly Conduct	0	0	Animal Cruelty	0		0	
DUI	5	0	Drug/Narcotic Violations Drug Equipment Violations	1	1	1 0	
Family-Non Violent	0	0	Betting/Wagering			0	
Liquor Law Violations	0	0	Operating/Promoting Gambling	0		0	
Peeping Tom	0	0	Gambling Equipment Violations	C	0	0	0
Trespass	0	0	Sports Tampering	0		0	
All Other Offenses	3	0	Pornography/Obscene Material	0	1	0	
Total Group B	15	0	Prostitution Prostitution Assisting/Promoting	0	1	0	
			Purchasing Prostitution			0	
			Weapon Law Violations	O		0	1
			Total Group A Offenses	40	6	2	0

# **Divide County Sheriff's Office - 2018**

2018 Population Estimate	е	2,295		Offer	ises	Arre	ests
Offense Overview			Group A Offenses	Reported	Cleared	Adult	Juvenile
Offense Total		27	Crimes Against Persons				
Number Cleared		17	Murder	0	0	0	0
Percent Cleared		62.96 %	Negligent Manslaughter	0	0	0	0
			Kidnapping/Abduction Rape	0	0	0	0 0
Group A Crimes per 100 population	,000	1,176.5	Sodomy	0	0	0	0
			Sexual Assault W/Object	0 0	0	0	0 0
Arrest Overview			Fondling Incest	0	0	0	0
Total Arrests		30	Statutory Rape	0	0	0	0
Adult Arrests		30	Aggravated Assault	0 3	0	0 2	0 0
Juvenile Arrests		0	Simple Assault Intimidation	1	2 1	0	0
Unknown Age		0	Stalking	0	0	0	0
			Commercial Sex Acts	0	0	0	0
Arrests per 100,000 popula	ation	1,307.2	Involuntary Servitude	0	0	0	0
Avorage number effects	inoidor:	4.05	Crimes Against Property				
Average number offenses/	incident	1.35	Arson	(	0	0	0
Domestic Incident			Bribery	(	0	0	0
Victims			Burglary	:	2 1	1	
Offense	Reported	Cleared	Counterfeiting/Forgery		0	0	
Murder	0	0	Destruction/Damage/Vandalism Embezzlement		0 0	0	
Aggravated Assault	0	0	Extortion/Blackmail		0 0	0	
Simple Assault	2	2	False Pretenses		1 1	1	
Intimidation	0	0	Credit Card/ATM Fraud	(	0	0	0
Stalking	0	0	Impersonation	(	0	0	
Rape	0	0	Welfare Fraud	(	1	0	
Sodomy	0	0	Wire Fraud		0	0	
Sexual Assault W/Object	0	0	Identity Theft Hacking/Computer Invasion		0 0	1 0	
Fondling	0	0	Motor Vehicle Theft		0	0	
_		0	Robbery	(	0	0	0
Incest	0	ŭ	Stolen Property Offenses	:	1 1	0	0
Statutory Rape	0	0	Pocket-picking	(	0	0	
Kidnapping/Abduction	0	0	Purse-snatching		٦	0	
Total	2	2	Shoplifting Theft From Building		0 0	0	
			Theft From Coin Machine		0	0	
Group B Arrests			Theft From Motor Vehicle	:	1 0	0	0
Offense	Adult	Juvenile	Theft of Motor Vehicle Parts	(	0	0	
Bad Checks	0	0	All Other Larceny	4	1 0	0	0
Curfew/Loitering/Vagrancy	0	0	Crimes Against Society				
Disorderly Conduct	3	0	Animal Cruelty	0	1	C	
DUI	10	0	Drug/Narcotic Violations	5		4	
Family-Non Violent	0	0	Drug Equipment Violations Betting/Wagering	4		1	
Liquor Law Violations	1	0	Operating/Promoting Gambling				
Peeping Tom	0	0	Gambling Equipment Violations	0		C	
Trespass	1	0	Sports Tampering	0	0	c	0
All Other Offenses	4	0	Pornography/Obscene Material	0		C	
Total Group B	19	0	Prostitution	0		C	1
"	. •	J	Prostitution Assisting/Promoting	0		0	
			Purchasing Prostitution Weapon Law Violations	2	1	1	. 0
			Total Group A Offenses	27		11	

# **Dunn County Sheriff's Office - 2018**

2018 Population Estimate	9	3,144		Offen	ises	Arre	ests
Offense Overview			Group A Offenses	Reported	Cleared	Adult	Juvenile
Offense Total		164	Crimes Against Persons				
Number Cleared		98	Murder	0	0	0	0
Percent Cleared		59.76 %	Negligent Manslaughter	0	0	0	0
Percent Cleared		39.76 %	Kidnapping/Abduction	0	0	0	0 0
population 5,216.3		Rape Sodomy Sexual Assault W/Object	0	0	0	0	
Arrest Overview			Fondling Incest	0	0	0	0
Total Arrests		156	Statutory Rape	0	0	0	0
Adult Arrests		154	Aggravated Assault	8	6	3	0
Juvenile Arrests		2	Simple Assault	14	5	5	0
Unknown Age		0	Intimidation	11 0	5 0	2 0	1 0
Officiowit 7 tgo		· ·	Stalking Commercial Sex Acts	0	0	0	0
Arrests per 100,000 popula	ation	4,961.8	Involuntary Servitude	0	0	0	0
			Crimes Against Property				
Average number offenses/	incident	1.46	Arson		0	0	0
Domestic Incident			Bribery			0	
Victims			Burglary	2	2 0	0	0
Offense	Reported	Cleared	Counterfeiting/Forgery	(	0	0	0
Murder	0	0	Destruction/Damage/Vandalism	7	1	1	1
	2	1	Embezzlement	(			
Aggravated Assault	9	5	Extortion/Blackmail False Pretenses	(		0	0 0
Simple Assault	_	5	Credit Card/ATM Fraud				
Intimidation	0	0	Impersonation		5 0		0
Stalking	0	0	Welfare Fraud	(	0	0	0
Rape	0	0	Wire Fraud	(	1	0	0
Sodomy	0	0	Identity Theft	(	1		
Sexual Assault W/Object	0	0	Hacking/Computer Invasion  Motor Vehicle Theft	(	0 0	0	0 0
Fondling	0	0	Robbery				0
Incest	0	0	Stolen Property Offenses	(	0	0	0
Statutory Rape	0	0	Pocket-picking	(	0	0	0
Kidnapping/Abduction	0	0	Purse-snatching	(		0	0
Total	11	6	Shoplifting	(			0
			Theft From Building Theft From Coin Machine		0 0	0	0
Group B Arrests			Theft From Motor Vehicle				
Offense	Adult	Juvenile	Theft of Motor Vehicle Parts		0		
Bad Checks	0	0	All Other Larceny	8	3 0	0	0
Curfew/Loitering/Vagrancy	0	0	Crimes Against Society				
Disorderly Conduct	1	0	Animal Cruelty	0	0	0	0
DUI	55	0	Drug/Narcotic Violations	49	39	46	0
Family-Non Violent	1	0	Drug Equipment Violations	39		8	
Liquor Law Violations	'	0	Betting/Wagering	0		0	
Peeping Tom	0	0	Operating/Promoting Gambling	0		0	1
	2	0	Gambling Equipment Violations Sports Tampering	0		-	1
Trespass All Other Offenses	23	0	Pornography/Obscene Material	0		0	
		_	Prostitution	0		0	
Total Group B	83	0	Prostitution Assisting/Promoting	0		0	1
			Purchasing Prostitution	0		0	1
			Weapon Law Violations	9			
			Total Group A Offenses	164	98	71	2

# **Eddy County Sheriff's Office - 2018**

2018 Population Estimate	9	2,280		Offer	ises	Arre	ests
Offense Overview			Group A Offenses	Reported	Cleared	Adult	Juvenile
Offense Total		110	Crimes Against Persons				
Number Cleared		28	Murder	0	0	0	0
Percent Cleared		25.45 %	Negligent Manslaughter	0	0	1	0
			Kidnapping/Abduction Rape	0	0	0 0	0 0
Group A Crimes per 100 population	,000	4,824.6	Sodomy	0	0	1	0
• •			Sexual Assault W/Object	0	0	1	0
Arrest Overview			Fondling Incest	1 0	0	0 0	0
Total Arrests		34		1	0	1	0
Adult Arrests		34	Aggravated Assault	1	0	1	0
Juvenile Arrests		0	Simple Assault Intimidation	4 0	1 0		0 0
Unknown Age		0	Stalking	3	0	0	0
			Commercial Sex Acts	0	0	0	0
Arrests per 100,000 popula	ation	1,491.2	Involuntary Servitude	0	0	0	0
Average number offenses/	incident	1.28	Crimes Against Property				
Average number offenses/	inologin	1.20	Arson		0		
Domestic Incident			Bribery		0		1
Victims			Burglary Counterfeiting/Forgery		0 0		
Offense	Reported	Cleared	Destruction/Damage/Vandalism	1:			
Murder	0	0	Embezzlement	:	1 0	0	0
Aggravated Assault	1	0	Extortion/Blackmail		0		
Simple Assault	2	1	False Pretenses		1 1		
Intimidation	0	0	Credit Card/ATM Fraud Impersonation		0 0		-
Stalking	0	0	Welfare Fraud		0 0		1
Rape	0	0	Wire Fraud	(	0	0	0
Sodomy	0	0	· · · · · · · · · · · · · · · · ·		2 0		1
Sexual Assault W/Object	0	0	Hacking/Computer Invasion  Motor Vehicle Theft		0 4 0		1
Fondling	1	0	Robbery		0 0		1
Incest	0	0	Stolen Property Offenses		1 1		
Statutory Rape	0	0	Pocket-picking	(	0	0	0
Kidnapping/Abduction	0	0	Purse-snatching		0		1
Total	4	1	Shoplifting Theft From Building		0 0		
			Theft From Coin Machine		0 0		
Group B Arrests			Theft From Motor Vehicle	!	5 0	0	0
Offense	Adult	Juvenile	Theft of Motor Vehicle Parts		2 1		
Bad Checks	0	0	All Other Larceny	10	0	0	0
Curfew/Loitering/Vagrancy	0	0	Crimes Against Society				
Disorderly Conduct	0	0	Animal Cruelty	0			
DUI	13	0	Drug/Narcotic Violations Drug Equipment Violations	28			
Family-Non Violent	0	0	Betting/Wagering	33			
Liquor Law Violations	0	0	Operating/Promoting Gambling	C	0	0	0
Peeping Tom	0	0	Gambling Equipment Violations	C			
Trespass	0	0	Sports Tampering Pornography/Obscene Material				
All Other Offenses	3	0	Pornography/Obscene Material Prostitution				0
Total Group B	16	0	Prostitution Assisting/Promoting	C			
			Purchasing Prostitution	C	0		
			Weapon Law Violations	1		0	
			Total Group A Offenses	110	28	18	0

### **Emmons County Sheriff's Office - 2018**

2018 Population Estimate	е	3,232		Offer	ses	Arre	ests
Offense Overview			Group A Offenses	Reported	Cleared	Adult	Juvenile
Offense Total		85	Crimes Against Persons				
Number Cleared		16	Murder	0	0	0	0
Percent Cleared		18.82 %	Negligent Manslaughter	0	0	0	0
			Kidnapping/Abduction Rape	0 1	0	0 0	0 0
Group A Crimes per 100 population	,000	2,630.0	Sodomy	0	0	0	0
Arrest Overview			Sexual Assault W/Object Fondling	0	0	0 1	0 0
			Incest	0	0	0	0
Total Arrests		37	otatato. y mape	0	0	0	0
Adult Arrests		35	Aggravated Assault	0	0	0	0
Juvenile Arrests		2	Simple Assault Intimidation	0	4	3 0	0
Unknown Age		0	Stalking	1	0	0	0
			Commercial Sex Acts	0	0	0	0
Arrests per 100,000 popula	ation	993.8	Involuntary Servitude	0	0	0	0
Average number offenses/	incident	1.25	Crimes Against Property				
Average number offenses/	moldent	1.20	Arson	(	0	0	0
Domestic Incident			Bribery		0		1
Victims			Burglary	10		0	
Offense	Reported	Cleared	Counterfeiting/Forgery Destruction/Damage/Vandalism	14	0	0 2	-
Murder	0	0	Embezzlement		0	0	
Aggravated Assault	0	0	Extortion/Blackmail		0	0	0
Simple Assault	4	2	False Pretenses	(	0	0	
Intimidation	0	0	Credit Card/ATM Fraud		0	0	-
Stalking	1	0	Impersonation Welfare Fraud		0 0	0	
Rape	0	0	Wire Fraud		2 0	0	
Sodomy	0	0			2 0	0	0
Sexual Assault W/Object	0	0		(	0	0	0
Fondling	0	0	Motor Vehicle Theft		0	0	
Incest	0	0	Robbery Stolen Property Offenses		0 0	0	
Statutory Rape	0	0	Pocket-picking		0 0	0	
Kidnapping/Abduction	0	0	Purse-snatching			0	
Total	5	2	Shoplifting	(	0	0	0
			Theft From Building		5 0	0	
Group B Arrests			Theft From Coin Machine Theft From Motor Vehicle		0		
Offense	Adult	Juvenile	Theft of Motor Vehicle Parts		0 0	0	
Bad Checks	1	0	All Other Larceny	2			_
Curfew/Loitering/Vagrancy		0	Crimes Against Society				
Disorderly Conduct	2	0	Animal Cruelty	1	0	0	0
DUI	8	0	Drug/Narcotic Violations	3		1	
Family-Non Violent	0	0	Drug Equipment Violations	5	4	3	0
Liquor Law Violations	1	2	Betting/Wagering	0		0	
Peeping Tom	0	0	Operating/Promoting Gambling	0		0	
, ,	0	0	Gambling Equipment Violations Sports Tampering	0		0	
Trespass All Other Offenses	12	0	Pornography/Obscene Material			0	
		-	Prostitution	0	0	0	0
Total Group B	24	2	Prostitution Assisting/Promoting	0		0	
			Purchasing Prostitution	0	0	0	
			Weapon Law Violations Total Group A Offenses	85	1 16	1 11	
			Total Gloup A Offerises	65	10	''	

# Foster County Sheriff's Office - 2018

2018 Population Estimate	•	1,201		Offen	ses	Arre	ests
Offense Overview			Group A Offenses	Reported	Cleared	Adult	Juvenile
Offense Total		26	Crimes Against Persons				
Number Cleared		5	Murder	0	0	0	0
Percent Cleared		19.23 %	Negligent Manslaughter	0	0	0	0
			Kidnapping/Abduction Rape	0 0	0	0 0	0
Group A Crimes per 100 population	,000	2,164.9	Sodomy	0	0		0
population			Sexual Assault W/Object	0	0	0	0
Arrest Overview			Fondling	0	0	0	0
Total Arrests		7	Incest Statutory Rape	0 0	0	0 0	0
Adult Arrests		7	Aggravated Assault	0	0		0
Juvenile Arrests		0	Simple Assault	1	1	1	0
Unknown Age		0	Intimidation	2	0	0	0
Olikilowii Age		U	Stalking Commercial Sex Acts	1 0	0	0 0	0
Arrests per 100,000 popula	ation	582.8	1	0	0		0
			Crimes Against Property				
Average number offenses/	incident	1.30	Arson	(	0	0	0
Domestic Incident			Bribery	(			-
Victims			Burglary	(			1
Offense	Reported	Cleared	Counterfeiting/Forgery	1			
Murder	0	0	Destruction/Damage/Vandalism Embezzlement	4		0	_
Aggravated Assault	0	0	Extortion/Blackmail	(	1	0	_
Simple Assault	0	0	False Pretenses	1	. 1	1	. 0
Intimidation	2	0	Credit Card/ATM Fraud	(		1	_
Stalking	0	0	Impersonation Welfare Fraud	(			_
Rape	0	0	Wire Fraud			0	_
Sodomy	0	0	Identity Theft	(	0	0	0
Sexual Assault W/Object	0	0	Hacking/Computer Invasion	(			_
Fondling	0	0	Motor Vehicle Theft Robbery	= = = = = = = = = = = = = = = = = = = =			_
Incest	0	0	Stolen Property Offenses				_
Statutory Rape	0	0	Pocket-picking	(	0	0	0
Kidnapping/Abduction	0	0	Purse-snatching	(		0	
Total	2	0	Shoplifting	(			
			Theft From Building Theft From Coin Machine	(			
Group B Arrests			Theft From Motor Vehicle		1		_
Offense	Adult	Juvenile	Theft of Motor Vehicle Parts	1	. 0	0	0
Bad Checks	0	0	All Other Larceny	(	0	0	0
Curfew/Loitering/Vagrancy	0	0	Crimes Against Society				
Disorderly Conduct	0	0	Animal Cruelty	0		0	
DUI	1	0	Drug/Narcotic Violations	3		1	
Family-Non Violent	0	0	Drug Equipment Violations Betting/Wagering	3		1 0	
Liquor Law Violations	0	0	Operating/Promoting Gambling	0		0	
Peeping Tom	0	0	Gambling Equipment Violations	O		0	_
Trespass	1	0	Sports Tampering	0			
All Other Offenses	1	0	Pornography/Obscene Material Prostitution	0		0	
Total Group B	3	0	Prostitution Assisting/Promoting		_	0	1
			Purchasing Prostitution	O		0	
			Weapon Law Violations	0	_		
			Total Group A Offenses	26	5	4	0

### **Golden Valley County Sheriff's Office - 2018**

Offense Overview         Group A Offenses         Reported         Cleared         Adult           Offense Total         2         Crimes Against Persons         Wurder         0	0 0 0
Number Cleared   O   Negligent Manslaughter   O   O   O   O   O   O   O   O   O	0 0 0 0 0 0 0 0 0
Negligent Manslaughter   0   0   0   0   0   0   0   0   0	0 0 0 0 0 0 0 0 0
Negligent Manslaughter	0 0 0 0 0 0 0 0 0
Sape	000000000000000000000000000000000000000
Sodomy   Domestic Incident   Sodomy   Domestic Incident   Victims   Sodomy   Domestic Incident   Victims   Sodomy   Domestic Incident   Victims   Sodomy   Domestic Incident   Domestic Incident   Sodomy   Domestic Incident   Sodomy   Domestic Incident   Sodomy   Domestic Incident   Do	000000000000000000000000000000000000000
Fondling	0 0 0 0 0 0 0
Total Arrests         2         Statutory Rape         0         0         0           Adult Arrests         2         Aggravated Assault         0         0         0           Juvenile Arrests         0         Intimidation         0         0         0           Unknown Age         0         Stalking         0         0         0           Arrests per 100,000 population         112.0         Involuntary Servitude         0         0         0           Average number offenses/incident         1.00         Crimes Against Property           Arson         0         0         0           Bribery         0         0         0           Burglary         0         0         0           Counterfeiting/Forgery         0         0         0           Destruction/Damage/Vandalism         0         0         0	000000000000000000000000000000000000000
Simple Assault	0 0 0 0 0
Unknown Age	0 0 0 0
Unknown Age         0         Stalking         0	0 0 0 0 0 0
Commercial Sex Acts   0   0   0   0	0 0 0 0 0
Arrests per 100,000 population         112.0         Involuntary Servitude         0         0         0           Average number offenses/incident         1.00         Crimes Against Property           Arson         0         0         0           Bribery         0         0         0           Bribery         0         0         0           Burglary         0         0         0           Counterfeiting/Forgery         0         0         0           Destruction/Damage/Vandalism         0         0         0	0 0 0 0
Average number offenses/incident   1.00   Arson   0   0   0   0	0 0 0
Arson	0 0 0
Domestic Incident Victims  Offense Reported Cleared Destruction/Damage/Vandalism  Bribery 0 0 0 0 0 0 0 0 0 0 0 0 0 0 0 0 0 0 0	0
Victims     Burglary     0     0     0       Offense     Reported     Cleared     Counterfeiting/Forgery     0     0     0       Destruction/Damage/Vandalism     0     0     0	0
Destruction/Damage/Vandalism 0 0 0	
Mundan	Λ
The state of the s	
Aggravated Assault 0 0 Extortion/Blackmail 0 0 0	1
Simple Assault 0 0 False Pretenses 0 0 0	1
Intimidation 0 0 Credit Card/ATM Fraud 0 0	0
Stalking 0 0 0 0	1
Welfare Fraud 0 0 0	1
Rape	1
Sexual Assault W/Object 0 0 Hacking/Computer Invasion 0 0	1
Fondling 0 0 Motor Vehicle Theft 0 0 0	
Incest 0 0 Robbery 0 0 0	0
Stolen Property Offenses 0 0 0	1
i deket picking	1
Sharifolia a	1
Total 0 0 Shoplifting 1 0 0 0 0 0	
Group B Arrests  Theft From Coin Machine  0 0 0 0	0
I nett From Motor Venicle 0 0 0	0
Offense Adult Juvenile Theft of Motor Vehicle Parts 0 0 0	
Bad Checks 0 0 0 All Other Larceny 0 0 0	0
Curfew/Loitering/Vagrancy 0 Crimes Against Society	
Disorderly Conduct 0 0 Animal Cruelty 0 0 0	
DUI 2 0 Drug/Narcotic Violations 0 0 0 0 0 0 0 0 0 0 0 0 0 0 0 0 0 0 0	
Family-Non Violent 0 0 Betting/Wagering 0 0 0	
Liquor Law Violations 0 0 0 Operating/Promoting Gambling 0 0	
Peeping Tom 0 0 Gambling Equipment Violations 0 0	0
Trespass 0 0 Sports Tampering 0 0 0	1
All Other Offenses 0 0 Pronography/Obscene Material 0 0 0 0 0 0 0 0 0 0 0 0 0 0 0 0 0 0 0	1
Total Group B 2 0 Prostitution 0 0 0 0 0 0 0 0 0 0 0 0 0 0 0 0 0 0 0	0 0
Purchasing Prostitution 0 0 0	
Weapon Law Violations 0 0 0	
Total Group A Offenses 2 0	0

# **Grand Forks County Sheriff's Office - 2018**

2018 Population Estimate	•	10,531		Offen	ises	Arre	ests
Offense Overview			Group A Offenses	Reported	Cleared	Adult	Juvenile
Offense Total		528	Crimes Against Persons				
Number Cleared		287	Murder	0	0	0	0
Percent Cleared		54.36 %	Negligent Manslaughter	0	0	0	0
			Kidnapping/Abduction Rape	1 5	1 1	1 1	0 0
Group A Crimes per 100 population	,000	5,013.8	Sodomy	0	0	0	0
p op anamen			Sexual Assault W/Object	0	0	0	0
Arrest Overview			Fondling Incest	5 0	0	1 0	0 0
Total Arrests		559	Statutory Rape	1	1	1	0
Adult Arrests		532	Aggravated Assault	8	6	3	1
Juvenile Arrests		27	Simple Assault	44	21	23	1 0
Unknown Age		0	Intimidation Stalking	21 26	6 3	3 2	0
- · · · · · · · · · · · · · · · · · · ·			Commercial Sex Acts	0	0	0	0
Arrests per 100,000 popula	ation	5,308.1	Involuntary Servitude	0	0	0	0
			Crimes Against Property				
Average number offenses/	incident	1.24	Arson		0 0	C	0
Domestic Incident			Bribery	(	0	C	0
Victims			Burglary	13	3 0	1	. 0
Offense	Reported	Cleared	Counterfeiting/Forgery		3 0		
Murder	. 0	0	Destruction/Damage/Vandalism	43		3	
Aggravated Assault	3	2	Embezzlement Extortion/Blackmail		0 0		
Simple Assault	14	- 11	False Pretenses		3 7	7	
Intimidation	5	2	Credit Card/ATM Fraud	15	5 1	1	. 0
Stalking	7	0	Impersonation	(	0	C	0
Rape	0	0	Welfare Fraud		0	C	
Sodomy	0	0	Wire Fraud		2 0		
*	_	0	Identity Theft Hacking/Computer Invasion		9 0 4 0		
Sexual Assault W/Object Fondling	0 2	0	Motor Vehicle Theft	10		3	
· ·		0	Robbery	3	3 0	C	0
Incest	0	Ĭ	Stolen Property Offenses		7 6	3	0
Statutory Rape	0	0	Pocket-picking	(	0	C	
Kidnapping/Abduction	0	0	Purse-snatching		0 0	0	
Total	31	15	Shoplifting Theft From Building	12		1	
			Theft From Coin Machine		0 0		
Group B Arrests			Theft From Motor Vehicle		2 1	C	1
Offense	Adult	Juvenile	Theft of Motor Vehicle Parts		1 0		
Bad Checks	0	0	All Other Larceny	53	3 4	6	0
Curfew/Loitering/Vagrancy	0	0	Crimes Against Society				
Disorderly Conduct	4	7	Animal Cruelty	5			
DUI	105	0	Drug/Narcotic Violations	110		108	
Family-Non Violent	0	4	Drug Equipment Violations Betting/Wagering	111		66	
Liquor Law Violations	41	3	Operating/Promoting Gambling	0			
Peeping Tom	0	0	Gambling Equipment Violations	0			
Trespass	0	0	Sports Tampering	0		c	
All Other Offenses	142	1	Pornography/Obscene Material	0		C	
Total Group B	292	15	Prostitution /	0		C	
	202	.0	Prostitution Assisting/Promoting	0		C	
			Purchasing Prostitution Weapon Law Violations	0		C	0
			Total Group A Offenses	528		240	
			The street of th	320	_5,		

# **Grant County Sheriff's Office - 2018**

2018 Population Estimat	е	2,347		Offer	ises	Arre	ests
Offense Overview			Group A Offenses	Reported	Cleared	Adult	Juvenile
Offense Total		18	Crimes Against Persons				
Number Cleared		8	Murder	0	0	0	0
Percent Cleared		44.44 %	Negligent Manslaughter	0	0		0
reiteill Glealeu			Kidnapping/Abduction	0	0	0	0
Group A Crimes per 100	,000	766.9	Rape Sodomy	0	0	0	0
population			Sexual Assault W/Object	0	0	_	0
Arrest Overview			Fondling	1	0	0	0
Total Arrests		15	Incest	0	0		0
			Statutory Rape Aggravated Assault	0	0	0	0
Adult Arrests		14	Simple Assault	5	5	5	0
Juvenile Arrests		1	Intimidation	0	0		0
Unknown Age		0	Stalking	0	0	0	0
A	- <b>.</b>	000.4	Commercial Sex Acts	0	0	0	0
Arrests per 100,000 popula	ation	639.1	Involuntary Servitude	0	0	0	0
Average number offenses/	incident	1.00	Crimes Against Property				
			Arson		1 1		1
Domestic Incident			Bribery		0 0		
Victims			Burglary Counterfeiting/Forgery		0 0		1 0
Offense	Reported	Cleared	Destruction/Damage/Vandalism		0		
Murder	0	0	Embezzlement	(	0	0	0
Aggravated Assault	0	0	Extortion/Blackmail	(	0		
Simple Assault	3	3	False Pretenses		1 0		
Intimidation	0	0	Credit Card/ATM Fraud Impersonation		0 0		
Stalking	0	0	Welfare Fraud				
Rape	0	0	Wire Fraud		0		
Sodomy	0	0	Identity Theft	(	0	0	0
Sexual Assault W/Object	0	0	Hacking/Computer Invasion		0		
Fondling	0	0	Motor Vehicle Theft		0		
Incest	0	0	Robbery Stolen Property Offenses		0 0		
Statutory Rape	0	0	Pocket-picking		0 0		
Kidnapping/Abduction	0	0	Purse-snatching	(	0	0	0
Total	3	3	Shoplifting	(	0	0	0
			Theft From Building	:	1 0		
Group B Arrests			Theft From Coin Machine Theft From Motor Vehicle		0	1	_
Offense	Adult	Juvenile	Theft of Motor Vehicle Parts		0 0		
Bad Checks	0	0	All Other Larceny		0		_
Curfew/Loitering/Vagrancy		0	Crimes Against Society				
Disorderly Conduct	2	0	Animal Cruelty	C	0	0	0
DUI	3	0	Drug/Narcotic Violations	C			_
Family-Non Violent	0	0	Drug Equipment Violations	C	0	0	0
Liquor Law Violations	0	0	Betting/Wagering	С			
'	0		Operating/Promoting Gambling	C			
Peeping Tom	4	0	Gambling Equipment Violations Sports Tampering				
Trespass	1 1	0	Pornography/Obscene Material		1	1	_
All Other Offenses	1	0	Prostitution	C			
Total Group B	7	0	Prostitution Assisting/Promoting	C	0	0	0
			Purchasing Prostitution	C			
			Weapon Law Violations	10	-		
			Total Group A Offenses	18	8		1

### **Griggs County Sheriff's Office - 2018**

2018 Population Estimat	е	2,212		Offen	ses	Arre	ests
Offense Overview			Group A Offenses	Reported	Cleared	Adult	Juvenile
Offense Total		24	Crimes Against Persons				
Number Cleared		7	Murder	0	0	0	0
Percent Cleared		29.17 %	Negligent Manslaughter	0	0	0	0
i ercent Gleared			Kidnapping/Abduction Rape	0 0	0	0	0 0
Group A Crimes per 100 population	,000	1,085.0	Sodomy	0	0	0	0
Arrest Overview			Sexual Assault W/Object Fondling	0 0	0	0	0
Total Amenta		20	Incest	0	0	0	0
Total Arrests			Statutory Rape	0 0	0	0	0
Adult Arrests		19	Aggravated Assault Simple Assault	5	2	2	0
Juvenile Arrests		1	Intimidation	1	1	1	0
Unknown Age		0	Stalking	0	0	0	0
			Commercial Sex Acts	0	0	0	0
Arrests per 100,000 popul	ation	904.2	Involuntary Servitude	0	0	0	0
Average number offenses	incident	1.26	Crimes Against Property				
Average number offenses/	molacin	1.20	Arson	(	0	0	0
Domestic Incident			Bribery		0	-	
Victims			Burglary		0		
Offense	Reported	Cleared	Counterfeiting/Forgery Destruction/Damage/Vandalism	(		0	-
Murder	0	0	Embezzlement			0	
Aggravated Assault	0	0	Extortion/Blackmail		0		
Simple Assault	3	2	False Pretenses		0	0	0
Intimidation	0	0	Credit Card/ATM Fraud	(		1	
Stalking	0	0	Impersonation			-	
Rape	0	0	Welfare Fraud Wire Fraud	(		0	
Sodomy	0	0					
Sexual Assault W/Object	0	0					
Fondling	0	0	Motor Vehicle Theft	2	2 0	0	0
Incest	0	0	Robbery	(	0	0	
Statutory Rape	0	0	Stolen Property Offenses		1	0	
Kidnapping/Abduction	0	0	Pocket-picking Purse-snatching	(		0	1
Total	3	2	Shoplifting		1	0	1
Total	3	2	Theft From Building	(		0	1
Group B Arrests			Theft From Coin Machine	(	0	0	0
			Theft From Motor Vehicle	(	0		1
Offense	Adult	Juvenile	Theft of Motor Vehicle Parts	(			-
Bad Checks	0	0	All Other Larceny	7	7 0	0	0
Curfew/Loitering/Vagrancy	0	0	Crimes Against Society				
Disorderly Conduct	1	0	Animal Cruelty	0		0	
DUI	5	0	Drug/Narcotic Violations Drug Equipment Violations	1		1 1	
Family-Non Violent	0	0	Betting/Wagering	2		0	
Liquor Law Violations	5	1	Operating/Promoting Gambling			0	
Peeping Tom	0	0	Gambling Equipment Violations	O	0	0	0
Trespass	0	0	Sports Tampering	C	0	0	
All Other Offenses	3	0	Pornography/Obscene Material	0	1	0	
Total Group B	14	1	Prostitution	0		0	
			Prostitution Assisting/Promoting Purchasing Prostitution	0		0	1
			Weapon Law Violations			0	
			Total Group A Offenses	24		5	
							<u> </u>

### **Hettinger County Sheriff's Office - 2018**

2018 Population Estimate	•	2,457		Offer	ises	Arre	ests
Offense Overview			Group A Offenses	Reported	Cleared	Adult	Juvenile
Offense Total		73	Crimes Against Persons				
Number Cleared		11	Murder	0	0	0	0
Percent Cleared		15.07 %	Negligent Manslaughter	0	0	0	0
i ercent Oleared			Kidnapping/Abduction Rape	0 2	0 1	0 1	0
Group A Crimes per 100 population	,000	2,971.1	Sodomy	0	0	0	0
population			Sexual Assault W/Object	0	0	0	0
Arrest Overview			Fondling	3	1	2	0
Total Arrests		14	Incest Statutory Rape	0	0 0	0 0	0 0
Adult Arrests		11	Aggravated Assault	4	1	1	0
Juvenile Arrests		3	Simple Assault	9	3	1	0
		0	Intimidation	5	1	1	0
Unknown Age		U	Stalking Commercial Sex Acts	3 0	0 0	0 0	0
Arrests per 100,000 popula	ation	569.8	Involuntary Servitude	0	0	0	0
			Crimes Against Property				
Average number offenses/	incident	1.18	Arson		0 0	0	0
Domestic Incident			Bribery		0 0	0	
Victims			Burglary		6 0	0	0
Offense	Reported	Cleared	Counterfeiting/Forgery		4 0	0	
Murder	0	0	Destruction/Damage/Vandalism	10		0	
Aggravated Assault	4	1	Embezzlement Extortion/Blackmail		0 0	0	
Simple Assault	4	2	False Pretenses		0 0	0	
Intimidation	1	0	Credit Card/ATM Fraud	:	1 0	0	0
Stalking	1	0	Impersonation		0	0	
Rape	1	0	Welfare Fraud		0	0	
Sodomy	0	0	Wire Fraud Identity Theft		0 0	0	
Sexual Assault W/Object	0	0	Hacking/Computer Invasion			0	
Fondling	2	1	Motor Vehicle Theft		1 1	0	
Incest	0		Robbery		0	0	0
Statutory Rape	0	0	Stolen Property Offenses		2 0	0	
Kidnapping/Abduction	0	0	Pocket-picking Purse-snatching		0 0	0	
Total	13	4	Shoplifting		0 0	0	
Total	13	4	Theft From Building		3 0	0	
Group B Arrests			Theft From Coin Machine	(	0	0	0
	A al. 16	lumanila.	Theft From Motor Vehicle		1	0	
Offense	Adult	Juvenile	Theft of Motor Vehicle Parts All Other Larceny		0 9 1	0	
Bad Checks	0	0	Crimes Against Society				o o
Curfew/Loitering/Vagrancy		0		1	0	0	0
Disorderly Conduct	4	1	Animal Cruelty Drug/Narcotic Violations	1 1		0	
DUI	0	0	Drug Equipment Violations	0		0	
Family-Non Violent	0	0	Betting/Wagering	0	0	0	0
Liquor Law Violations	0	0	Operating/Promoting Gambling	0		0	
Peeping Tom	0	0	Gambling Equipment Violations	0		0	
Trespass	0	0	Sports Tampering Pornography/Obscene Material	0		0	
All Other Offenses	0	0	Prostitution			0	
Total Group B	4	1	Prostitution Assisting/Promoting	0		0	0
			Purchasing Prostitution	0		0	
			Weapon Law Violations	1	-	0	
			Total Group A Offenses	73	11	7	2

#### **Kidder County Sheriff's Office - 2018**

2018 Population Estimate	<b>e</b>	1,743		Offer	ises	Arre	ests
Offense Overview			Group A Offenses	Reported	Cleared	Adult	Juvenile
Offense Total		12	Crimes Against Persons				
Number Cleared		3	Murder	0	0	0	0
Percent Cleared		25.00 %	Negligent Manslaughter	0	0	0	0
i ercent oleared		23.00 /8	Kidnapping/Abduction Rape	0 1	0	0	0 0
Group A Crimes per 100 population	,000	688.5	Sodomy	0	0	0	0
population			Sexual Assault W/Object	0	0	0	0
Arrest Overview			Fondling	0	0	0	0
Total Arrests		4	Incest Statutory Rape	0	0 0	0 0	0 0
Adult Arrests		4	Aggravated Assault	0	0	0	0
		0	Simple Assault	3	1	1	0
Juvenile Arrests		·	Intimidation	0	0	0	0
Unknown Age		0	Stalking	0	0	0	0
Arrests per 100,000 popula	ation	229.5	Commercial Sex Acts Involuntary Servitude	0	0	0	0 0
, co.to po co, coo popu			Crimes Against Property	U	U	U	U
Average number offenses/	incident	1.20	Arson		0	0	0
			Bribery		0 0	0	
Domestic Incident Victims			Burglary		3 0	0	
Offense	Reported	Cleared	Counterfeiting/Forgery	(	0	0	0
Murder	0	0	Destruction/Damage/Vandalism		1 0	0	
Aggravated Assault	0	0	Embezzlement Extortion/Blackmail		0 0	0	
Simple Assault	3	1	False Pretenses		0 0	0	
Intimidation	0	0	Credit Card/ATM Fraud		0	0	
Stalking	0	0	Impersonation	(	0	0	0
ŭ	0	0	Welfare Fraud	(		0	
Rape Sodomy	0	0	Wire Fraud		0	0	
Sexual Assault W/Object	0	0	Identity Theft Hacking/Computer Invasion		0 0	0	
Fondling	0	0	Motor Vehicle Theft		0	0	
Incest	0	0	Robbery	(	0	0	0
Statutory Rape	0	0	Stolen Property Offenses		0	0	
Kidnapping/Abduction	0	0	Pocket-picking		0 0	0	
Total	3	1	Purse-snatching Shoplifting		0 0	0	
Total		'	Theft From Building		1 1	2	0
Group B Arrests			Theft From Coin Machine	(	0	0	0
	A duilt	luncopilo	Theft From Motor Vehicle		0	0	
Offense	Adult	Juvenile	Theft of Motor Vehicle Parts All Other Larceny		0 0	0	
Bad Checks	0	0	Crimes Against Society				U
Curfew/Loitering/Vagrancy		0				0	0
Disorderly Conduct	0	0	Animal Cruelty Drug/Narcotic Violations	2		0	
DUI	0	0	Drug Equipment Violations	1		0	
Family-Non Violent	0	0	Betting/Wagering	C	0	0	0
Liquor Law Violations	0	0	Operating/Promoting Gambling	C		0	
Peeping Tom	0	0	Gambling Equipment Violations Sports Tampering	C		0	
Trespass	0	0	Pornography/Obscene Material			0	
All Other Offenses	0	0	Prostitution			0	
Total Group B	0	0	Prostitution Assisting/Promoting	C	0	0	0
			Purchasing Prostitution	C		0	
			Weapon Law Violations Total Group A Offenses	12		0 <b>4</b>	
			Total Group A Offenses	12	3	4	l u

### **LaMoure County Sheriff's Office - 2018**

2018 Population Estimate	е	4,035		Offen	ises	Arre	ests
Offense Overview			Group A Offenses	Reported	Cleared	Adult	Juvenile
Offense Total		38	Crimes Against Persons				
Number Cleared		2	Murder	0	0	0	0
Percent Cleared		5.26 %	Negligent Manslaughter	0	0	0	0
i ercent oleared		3.20 /6	Kidnapping/Abduction Rape	1 0	0	0	0 0
Group A Crimes per 100 population	,000	941.8	Sodomy	0	0	0	0
population			Sexual Assault W/Object	0	0	0	0
Arrest Overview			Fondling	3	0	0	0
Total Arrests		14	Incest Statutory Rape	0 0	0 0	0 0	0 0
Adult Arrests		14	Aggravated Assault	2	1	1	0
			Simple Assault	15	1	1	0
Juvenile Arrests		0	Intimidation	4	0	0	0
Unknown Age		0	Stalking	3	0	0	0
Arrests per 100,000 popula	ation	347.0	Commercial Sex Acts	0	0	0	0
Arrests per 100,000 popul	allon	347.0	Involuntary Servitude	0	0	0	0
Average number offenses/	incident	1.19	Crimes Against Property				
			Arson			0	
Domestic Incident			Bribery Burglary		0 0	0	
Victims	D ( )	01 1	Counterfeiting/Forgery		0 0	0	
Offense	Reported	Cleared	Destruction/Damage/Vandalism	(	0	0	
Murder	0	0	Embezzlement	(	0	0	0
Aggravated Assault	2	1	Extortion/Blackmail		0	0	
Simple Assault	8	1	False Pretenses		0	0	
Intimidation	4	0	Credit Card/ATM Fraud Impersonation		0 0	0	
Stalking	3	0	Welfare Fraud			0	
Rape	0	0	Wire Fraud	(	0	0	0
Sodomy	0	0	Identity Theft	(	0	1	0
Sexual Assault W/Object	0	0	Hacking/Computer Invasion		0	0	
Fondling	2	0	Motor Vehicle Theft Robbery		0 0	0	
Incest	0	0	Stolen Property Offenses		0 0	0	
Statutory Rape	0	0	Pocket-picking		0	0	
Kidnapping/Abduction	0	0	Purse-snatching	(	0	0	0
Total	19	2	Shoplifting	(		0	
			Theft From Building		0	0	
Group B Arrests			Theft From Coin Machine Theft From Motor Vehicle		0 0	0	
Offense	Adult	Juvenile	Theft of Motor Vehicle Parts		0	0	
Bad Checks	0	0	All Other Larceny	g	0	0	0
Curfew/Loitering/Vagrancy		0	Crimes Against Society				
Disorderly Conduct	0	0	Animal Cruelty	C	0	0	0
DUI	6	0	Drug/Narcotic Violations	O		0	
Family-Non Violent	0	0	Drug Equipment Violations	O		0	
Liquor Law Violations	5	0	Betting/Wagering	0		0	
Peeping Tom	0	0	Operating/Promoting Gambling Gambling Equipment Violations	0		0	
Trespass	0	0	Sports Tampering			0	
All Other Offenses	0	0	Pornography/Obscene Material	0		0	
	11	,	Prostitution	C	0	0	0
Total Group B	11	0	Prostitution Assisting/Promoting	0		0	
			Purchasing Prostitution	0		0	
			Weapon Law Violations Total Group A Offenses	38		3	
			Total Gloup A Offenses	30	<u>'</u>		<u> </u>

# **Logan County Sheriff's Office - 2018**

2018 Population Estimate	9	1,112		Offen	ses	Arre	ests
Offense Overview			Group A Offenses	Reported	Cleared	Adult	Juvenile
Offense Total		11	Crimes Against Persons				
Number Cleared		8	Murder	0	0	0	0
Percent Cleared		_	Negligent Manslaughter	0	0		0
Percent Cleared		72.73 %	Kidnapping/Abduction	0	0		0 0
Group A Crimes per 100	,000	989.2	Rape Sodomy	0	0		0
population			Sexual Assault W/Object	0	0	0	0
Arrest Overview			Fondling	0	0		0
Total Arrests		9	Incest Statutory Rape	0 0	0		0
Adult Arrests		8	Aggravated Assault	0	0		0
		1	Simple Assault	0	0		0
Juvenile Arrests		•	Intimidation	1	0	0	0
Unknown Age		0	Stalking	0	0		0
Arrests per 100,000 popula	ation	809.4	Commercial Sex Acts Involuntary Servitude	0	0	_	0
	- •	220.1	Crimes Against Property	U	U .		U
Average number offenses/	incident	1.22	Arson		0 0	0	0
Domostic Insident			Bribery				
Domestic Incident Victims			Burglary		0		
Offense	Reported	Cleared	Counterfeiting/Forgery	(	0		
Murder	0	0	Destruction/Damage/Vandalism		1		
Aggravated Assault	0	0	Embezzlement Extortion/Blackmail	(			-
Simple Assault	0	0	False Pretenses		0 0		
Intimidation	0	0	Credit Card/ATM Fraud	(	0	0	0
Stalking	0	0	Impersonation	(			
Rape	0	0	Welfare Fraud	(			
Sodomy	0	0	Wire Fraud Identity Theft	(	1		
Sexual Assault W/Object	0	0	Hacking/Computer Invasion		0		
Fondling	0	0	Motor Vehicle Theft	(	0	0	0
Incest	0	0	Robbery	(	1		-
Statutory Rape	0	0	Stolen Property Offenses Pocket-picking	(		1	-
Kidnapping/Abduction	0	0	Purse-snatching				
Total	0	0	Shoplifting	(	0	0	0
			Theft From Building		0		
Group B Arrests			Theft From Coin Machine Theft From Motor Vehicle	(		1	1
Offense	Adult	Juvenile	Theft of Motor Vehicle Parts				
Bad Checks	0	0	All Other Larceny		0		
Curfew/Loitering/Vagrancy		0	Crimes Against Society				
Disorderly Conduct	1	0	Animal Cruelty	0	0	0	0
DUI	1	0	Drug/Narcotic Violations	5			
Family-Non Violent	0	0	Drug Equipment Violations	3			
Liquor Law Violations	0	0	Betting/Wagering Operating/Promoting Gambling	0			
Peeping Tom	0	0	Gambling Equipment Violations				
Trespass	0	0	Sports Tampering				-
All Other Offenses	0	0	Pornography/Obscene Material	O			
Total Group B	2	0	Prostitution	0	1		
	_	٦	Prostitution Assisting/Promoting Purchasing Prostitution	0			
			Weapon Law Violations				
			Total Group A Offenses	11	8		

#### **McHenry County Sheriff's Office - 2018**

2018 Population Estimat	е	5,908		Offer	ises	Arre	ests
Offense Overview			Group A Offenses	Reported	Cleared	Adult	Juvenile
Offense Total		123	Crimes Against Persons				
Number Cleared		50	Murder	0	0	0	0
Percent Cleared		40.65 %	Negligent Manslaughter	0	0	0	0
i ercent Oleareu			Kidnapping/Abduction Rape	0	0	0	0 0
Group A Crimes per 100 population	,000	2,081.9	Sodomy	0	0	0	0
population			Sexual Assault W/Object	0	0	0	0
Arrest Overview			Fondling	1	0	0	0
Total Arrests		64	Incest Statutory Rape	0	0 0	0	0 0
Adult Arrests		63	Aggravated Assault	4	1	1	0
			Simple Assault	7	1	1	0
Juvenile Arrests		1	Intimidation	8	5	3	0
Unknown Age		0	Stalking	0	0	0	0
Arrests per 100,000 popula	ation	1,083.3	Commercial Sex Acts	0	0	0	0 0
Arrests per 100,000 popul	ation	1,000.0	Involuntary Servitude Crimes Against Property	U	U	U	U
Average number offenses/	incident/	1.34					
			Arson Bribery		0 0		
Domestic Incident Victims			Burglary	13			
Offense	Reported	Cleared	Counterfeiting/Forgery		1 0		
	•		Destruction/Damage/Vandalism	10		3	
Murder	0	0	Embezzlement		0	0	
Aggravated Assault	0	0	Extortion/Blackmail False Pretenses		0 1 0		
Simple Assault	6	1	Credit Card/ATM Fraud		0 0		
Intimidation	5	4	Impersonation		0		
Stalking	0	0	Welfare Fraud	(	0	0	0
Rape	0	0	Wire Fraud	(	0		
Sodomy	0	0	Identity Theft		0 0	0	
Sexual Assault W/Object	0	0	Hacking/Computer Invasion Motor Vehicle Theft		0 4 1	1	
Fondling	0	0	Robbery		0	0	
Incest	0	0	Stolen Property Offenses	(	5 4	7	0
Statutory Rape	0	0	Pocket-picking	(	0	0	
Kidnapping/Abduction	0	0	Purse-snatching		0 0	0	
Total	11	5	Shoplifting Theft From Building		0 0		
O D. A			Theft From Coin Machine		0		
Group B Arrests			Theft From Motor Vehicle	(	0	0	0
Offense	Adult	Juvenile	Theft of Motor Vehicle Parts		0		
Bad Checks	0	0	All Other Larceny	1	2 2	3	0
Curfew/Loitering/Vagrancy	0	0	Crimes Against Society				
Disorderly Conduct	6	0	Animal Cruelty	1			
DUI	7	0	Drug/Narcotic Violations Drug Equipment Violations	20 21		14 5	
Family-Non Violent	1	0	Betting/Wagering	0		0	
Liquor Law Violations	0	0	Operating/Promoting Gambling	d		0	
Peeping Tom	0	0	Gambling Equipment Violations	C			
Trespass	0	0	Sports Tampering	0		0	
All Other Offenses	9	0	Pornography/Obscene Material Prostitution	C		0	
Total Group B	23	0	Prostitution Assisting/Promoting			0	
			Purchasing Prostitution	d			
			Weapon Law Violations	1	. 0	0	
			Total Group A Offenses	123	50	40	1

### **McIntosh County Sheriff's Office - 2018**

2018 Population Estimat	е	1,624		Offen	ses	Arre	ests
Offense Overview			Group A Offenses	Reported	Cleared	Adult	Juvenile
Offense Total		10	Crimes Against Persons				
Number Cleared		5	Murder	0	0	0	0
Percent Cleared		50.00 %	Negligent Manslaughter	0	0	0	0
			Kidnapping/Abduction Rape	0 0	0	0	0
Group A Crimes per 100 population	0,000	615.8	Sodomy	0	0	0	0
population			Sexual Assault W/Object	0	0	0	0
Arrest Overview			Fondling 	0	0	0	0
Total Arrests		13	Incest Statutory Rape	0 0	0	0	0
Adult Arrests		12	Aggravated Assault	0	0	0	0
		1	Simple Assault	3	0	0	C
Juvenile Arrests			Intimidation	1	0	0	C
Unknown Age		0	Stalking	0	0	0	0
Arrests per 100,000 popul	ation	800.5	Commercial Sex Acts Involuntary Servitude	0 0	0	0	0
7.1.100.10 por 100,000 popu.	a	000.0	Crimes Against Property	U	U	U	U
Average number offenses	/incident	1.43			<u> </u>		
			Arson Bribery	(			
Domestic Incident Victims			Burglary				
Offense	Reported	Cleared	Counterfeiting/Forgery	(	0	0	0
			Destruction/Damage/Vandalism	(	0	0	0
Murder	0	0	Embezzlement	(		-	
Aggravated Assault	0	0	·	(			
Simple Assault	3	0	False Pretenses Credit Card/ATM Fraud	(		0	
Intimidation	1	0	Impersonation			-	
Stalking	0	0	Welfare Fraud	(	0	0	0
Rape	0	0	Wire Fraud	(	0	0	0
Sodomy	0	0	Identity Theft	(		-	
Sexual Assault W/Object	0	0	Hacking/Computer Invasion  Motor Vehicle Theft	(		-	-
Fondling	0	0	Robbery				
Incest	0	0	Stolen Property Offenses	(			
Statutory Rape	0	0	Pocket-picking	(	0	0	0
Kidnapping/Abduction	0	0	Purse-snatching	(	1	0	
Total	4	0	Shoplifting	(		0	0
			Theft From Building Theft From Coin Machine		0 0		0
Group B Arrests			Theft From Motor Vehicle				
Offense	Adult	Juvenile	Theft of Motor Vehicle Parts	(	0	0	0
Bad Checks	0	0	All Other Larceny	1	l 1	0	0
Curfew/Loitering/Vagrancy	, 0	0	Crimes Against Society				
Disorderly Conduct	0	0	Animal Cruelty	1	0	0	0
DUI	6	0	Drug/Narcotic Violations	1		1	-
Family-Non Violent	0	0	Drug Equipment Violations	3		2	
Liquor Law Violations	3	1	Betting/Wagering Operating/Promoting Gambling	0		0	
Peeping Tom	0	0	Gambling Equipment Violations			0	
Trespass	0	0	Sports Tampering	O		0	
All Other Offenses	0	0	Pornography/Obscene Material	C	0	0	
Total Group B	9	1	Prostitution	0	1	0	
July 2	J	•	Prostitution Assisting/Promoting	0			
			Purchasing Prostitution Weapon Law Violations	0		0	
			Total Group A Offenses	10			

### McKenzie County Sheriff's Office - 2018

2018 Population Estimat	e	5,818		Offen	ses	Arre	ests
Offense Overview			Group A Offenses	Reported	Cleared	Adult	Juvenile
Offense Total		605	Crimes Against Persons				
Number Cleared		272	Murder	0	0	0	0
Percent Cleared		44.96 %	Negligent Manslaughter	0	0	0	0
			Kidnapping/Abduction Rape	4 10	4	4 1	0
Group A Crimes per 100 population	,000	10,398.8	Sodomy	2	0	0	0
			Sexual Assault W/Object	0	0	0	0
Arrest Overview			Fondling Incest	22 0	1	1 0	0
Total Arrests		403	Statutory Rape	3	0	0	0
Adult Arrests		391	Aggravated Assault	19	14	9	0
Juvenile Arrests		12	Simple Assault	53	26		1
Unknown Age		0	Intimidation Stalking	44 1	29 0	13 0	1
3.			Commercial Sex Acts	0	0	0	0
Arrests per 100,000 popula	ation	6,926.8	Involuntary Servitude	0	0	0	0
Avorage number effects	linoidos t	4.00	Crimes Against Property				
Average number offenses/	iricident	1.33	Arson	1	. 0	0	0
Domestic Incident			Bribery	(	0	0	0
Victims			Burglary	24		3	0
Offense	Reported	Cleared	Counterfeiting/Forgery Destruction/Damage/Vandalism	11 51		3 2	0 0
Murder	0	0	Embezzlement	31		0	0
Aggravated Assault	13	11	Extortion/Blackmail	(		0	0
Simple Assault	31	20	False Pretenses	2		0	0
Intimidation	11	8	Credit Card/ATM Fraud	3		0	-
Stalking	0	0	Impersonation Welfare Fraud	(		0	0 0
Rape	6	3	Wire Fraud			0	0
Sodomy	2	0				0	0
Sexual Assault W/Object	0	0	Hacking/Computer Invasion	(	0	0	0
Fondling	12	0	Motor Vehicle Theft	29		3	0
Incest	0	0	Robbery Stolen Property Offenses	13		0 6	0 0
Statutory Rape	2	0	Pocket-picking	1.		0	0
Kidnapping/Abduction	3	3	Purse-snatching	(		0	0
Total	80	45		(	0	0	0
			Theft From Building			1	0
Group B Arrests			Theft From Coin Machine Theft From Motor Vehicle	20			0
Offense	Adult	Juvenile	Theft of Motor Vehicle Parts	(			-
Bad Checks	0	0	All Other Larceny	108	10	9	0
Curfew/Loitering/Vagrancy		0	Crimes Against Society				
Disorderly Conduct	24	2	Animal Cruelty	0	0	0	0
DUI	147	1	Drug/Narcotic Violations	74		1	
Family-Non Violent	1	0	Drug Equipment Violations	78			
Liquor Law Violations	14	3	Betting/Wagering Operating/Promoting Gambling	0	0	0	
Peeping Tom	0	0	Gambling Equipment Violations	0	0	0	
Trespass	1	0	Sports Tampering	0	0	0	0
All Other Offenses	35	1	Pornography/Obscene Material	5	1		0
Total Group B	222	7	Prostitution	0	0		_
		1	Prostitution Assisting/Promoting Purchasing Prostitution	0	0	0	_
			Weapon Law Violations	13	13		
			Total Group A Offenses	605			

### McLean County Sheriff's Office - 2018

2018 Population Estimat	е	9,677		Offen	ses	Arre	ests
Offense Overview			Group A Offenses	Reported	Cleared	Adult	Juvenile
Offense Total		405	Crimes Against Persons				
Number Cleared		222	Murder	0	0	0	0
Percent Cleared		54.81 %	Negligent Manslaughter	0	0	0	0
reiteilt Glealeu		34.01 /6	Kidnapping/Abduction Rape	1 1	1 0	0 0	0 0
Group A Crimes per 100	,000	4,185.2	Sodomy	0	0	0	0
population			Sexual Assault W/Object	0	0	0	0
Arrest Overview			Fondling	8	1	0	1
Total Arrests		269	Incest	0	0	0	0
			statutory rape	1 4	0	0 2	0 0
Adult Arrests		247	Simple Assault	31	15	10	3
Juvenile Arrests		22	Intimidation	9	3	2	0
Unknown Age		0	Stalking	11	1	0	0
Arresta par 100 000 papul	otion	2,779.8	Commercial Sex Acts	0	0	0	0
Arrests per 100,000 popula	ation	2,779.8		0	0	0	0
Average number offenses/	incident	1.30	Crimes Against Property		,		
_			Arson		0	0	1
Domestic Incident Victims			Bribery Burglary	12	0 0		
	Description	Oleaned	Counterfeiting/Forgery	1.		0	
Offense	Reported	Cleared	Destruction/Damage/Vandalism	32	2 3	2	0
Murder	0	0	Embezzlement		0	0	1
Aggravated Assault	1	0			0		
Simple Assault	16	7	False Pretenses		1 0		0
Intimidation	2	1	Credit Card/ATM Fraud Impersonation				
Stalking	4	0	Welfare Fraud		0	0	
Rape	1	0	Wire Fraud	:	2 0	0	0
Sodomy	0	0	· · · · · · · · · · · · · · · · · · ·	9			
Sexual Assault W/Object	0	0		(			
Fondling	3	1	Motor Vehicle Theft Robbery		0 0	1 0	0
Incest	0	0	Stolen Property Offenses		5 2		0
Statutory Rape	0	0	Pocket-picking	(	0	0	0
Kidnapping/Abduction	1	1	Purse-snatching	(	0	0	0
Total	28	10			0	0	0
			Theft From Building Theft From Coin Machine		0 0		
Group B Arrests			Theft From Motor Vehicle		3 0		
Offense	Adult	Juvenile	Theft of Motor Vehicle Parts		3 0		
Bad Checks	0	0	All Other Larceny	4:	1 6	4	2
Curfew/Loitering/Vagrancy	0	0	Crimes Against Society				
Disorderly Conduct	3	2	Animal Cruelty	1	0		
DUI	42	0	Drug/Narcotic Violations	99		1	
Family-Non Violent	2	2	Drug Equipment Violations Betting/Wagering	101	91 0	42 0	
Liquor Law Violations	17	4		0		0	
Peeping Tom	0	0	•	0			
Trespass	3	0	Sports Tampering	0	0	0	0
All Other Offenses	24	0	Pornography/Obscene Material	0		0	
Total Group B	91	8	Prostitution Assisting/Promoting	0		0	
			Prostitution Assisting/Promoting Purchasing Prostitution	0		0	1
			Weapon Law Violations	6		2	0
			Total Group A Offenses	405	222	156	14

### **Mercer County Sheriff's Office - 2018**

2018 Population Estimate	е	2,722		Offen	ses	Arre	ests
Offense Overview			Group A Offenses	Reported	Cleared	Adult	Juvenile
Offense Total		148	Crimes Against Persons				
Number Cleared		88	Murder	0	0	0	0
Percent Cleared		59.46 %	Negligent Manslaughter	0	0	0	0
			Kidnapping/Abduction Rape	0 1	0	0	0
Group A Crimes per 100 population	,000	5,437.2	Sodomy	0	0	1	0
population			Sexual Assault W/Object	0	0	0	0
Arrest Overview			Fondling	0	0	0	0
Total Arrests		167	Incest Statutory Rape	0	0	0	0
Adult Arrests		157	Aggravated Assault	3	2	1	0
Juvenile Arrests		10	Simple Assault	12	8	6	0
Unknown Age		0	Intimidation	8	7	4	0
Olikilowii Age		O	Stalking Commercial Sex Acts	3 0	1	1 0	0
Arrests per 100,000 popula	ation	6,135.2	Involuntary Servitude	0	0	1	0
			Crimes Against Property				
Average number offenses/	incident	1.45	Arson	(	0	0	0
Domestic Incident			Bribery	(	0	0	0
Victims			Burglary		0		
Offense	Reported	Cleared	Counterfeiting/Forgery Destruction/Damage/Vandalism	14	1 3	0	
Murder	0	0	Embezzlement		0	0	
Aggravated Assault	3	2	Extortion/Blackmail	(	0	0	0
Simple Assault	9	7	False Pretenses		2 1		
Intimidation	1	0	Credit Card/ATM Fraud Impersonation	:	0 0		_
Stalking	0	0	Welfare Fraud		0		_
Rape	0	0	Wire Fraud			0	_
Sodomy	0	0		(	0	0	0
Sexual Assault W/Object	0	0	Hacking/Computer Invasion		0		
Fondling	0	0	Motor Vehicle Theft Robbery		0 0		
Incest	0	0	Stolen Property Offenses		1	1	
Statutory Rape	0	0	Pocket-picking	(	0	0	0
Kidnapping/Abduction	0	0	Purse-snatching		0		_
Total	13	9	Shoplifting Theft From Building	(	0 1		
			Theft From Coin Machine		0		
Group B Arrests			Theft From Motor Vehicle	4	1 1	1	0
Offense	Adult	Juvenile	Theft of Motor Vehicle Parts				
Bad Checks	21	0	All Other Larceny	13	3 1	1	. 0
Curfew/Loitering/Vagrancy	0	0	Crimes Against Society				
Disorderly Conduct	1	0	Animal Cruelty Drug/Narcotic Violations	31		0 19	
DUI	13	0	Drug Equipment Violations	31		15	
Family-Non Violent	0	2	Betting/Wagering	0			
Liquor Law Violations	60	6	Operating/Promoting Gambling	0		0	
Peeping Tom	0	0	Gambling Equipment Violations	0		0	
Trespass	1	0	Sports Tampering Pornography/Obscene Material	0			
All Other Offenses	3	0	Prostitution	0		0	0
Total Group B	99	8	Prostitution Assisting/Promoting	0	0	0	
			Purchasing Prostitution	0	0	0	1
			Weapon Law Violations Total Group A Offenses	148		58 58	
			Total Group A Offenses	140	00	50	

### **Morton County Sheriff's Office - 2018**

2018 Population Estimat	9	8,191		Offen	ses	Arre	ests
Offense Overview			Group A Offenses	Reported	Cleared	Adult	Juvenile
Offense Total		345	Crimes Against Persons				
Number Cleared		92	Murder	0	0	0	0
Percent Cleared		26.67 %	Negligent Manslaughter	0	0	0	0
reiteili Glealeu		20.07 /6	Kidnapping/Abduction Rape	0 3	0	0	0 0
Group A Crimes per 100	,000	4,211.9	Sodomy	0	0	0	0
population			Sexual Assault W/Object	0	0	0	0
Arrest Overview			Fondling	5	0	0	0
Total Arrests		184	Incest Statutory Rape	0	0	0	0
Adult Arrests		175		0 3	0	0	0
			Simple Assault	29	17	14	1
Juvenile Arrests		9	Intimidation	10	3	2	0
Unknown Age		0	Stalking	42	0	0	0
Arrests per 100,000 popula	ation	2,246.4	Commercial Sex Acts	0	0		0
Arrests per 100,000 popul	ation	2,240.4	Involuntary Servitude Crimes Against Property	0	0	0	0
Average number offenses/	incident	1.19					
			Arson Bribery	(		0	1
Domestic Incident Victims			Burglary	15			1
Offense	Reported	Cleared	Counterfeiting/Forgery	4			
	·		Destruction/Damage/Vandalism	30		0	
Murder	0	0	Embezzlement	(	1	0	
Aggravated Assault	2	2 15	Extortion/Blackmail False Pretenses	3			
Simple Assault	21		Credit Card/ATM Fraud	į		0	
Intimidation	4	2	Impersonation	(		-	
Stalking	1	0	Welfare Fraud	1		0	
Rape	1	0	Wire Fraud	3			
Sodomy	0 0	0 0		(			
Sexual Assault W/Object	2	0	Motor Vehicle Theft	10		-	-
Fondling	0	0	Robbery	(	0	0	0
Incest Statutory Rape	0	0	Stolen Property Offenses	Ĺ			
	0		Pocket-picking	(			
Kidnapping/Abduction	-	0	Purse-snatching Shoplifting		1	0	1
Total	31	19	Theft From Building				1
Group B Arrests			Theft From Coin Machine		0	0	0
	0.1.16		Theft From Motor Vehicle	6			
Offense	Adult	Juvenile	Theft of Motor Vehicle Parts All Other Larceny	86			
Bad Checks	0	0	Crimes Against Society	86	ν 2		U
Curfew/Loitering/Vagrancy		0		_			
Disorderly Conduct	4	1	Animal Cruelty Drug/Narcotic Violations	3 28	0 24		
DUI	42	0	Drug Equipment Violations	37	28		
Family-Non Violent	2	1	Betting/Wagering	0		C	0
Liquor Law Violations	52	3	Operating/Promoting Gambling	0		C	
Peeping Tom	0	0	Gambling Equipment Violations Sports Tampering	0 0		0	
Trespass	0	1	Pornography/Obscene Material	2			
All Other Offenses	7	0	Prostitution	0		C	_
Total Group B	107	6	Prostitution Assisting/Promoting	0	0	C	0
			Purchasing Prostitution	0	0		
			Weapon Law Violations	345	5 <b>92</b>	5 <b>68</b>	
			Total Group A Offenses	345	92	80	3

### **Mountrail County Sheriff's Office - 2018**

2018 Population Estimate	е	5,067		Offer	ises	Arre	ests
Offense Overview			Group A Offenses	Reported	Cleared	Adult	Juvenile
Offense Total		156	Crimes Against Persons				
Number Cleared		30	Murder	0	0	0	0
Percent Cleared		19.23 %	Negligent Manslaughter	0	0	0	0
			Kidnapping/Abduction Rape	0 2	0	0	0 0
Group A Crimes per 100 population	,000	3,078.7	Sodomy	1	0	0	0
			Sexual Assault W/Object Fondling	0 2	0 0	0	0 0
Arrest Overview			Incest	0	0	0	0
Total Arrests			Statutory Rape	2	0	0	0
Adult Arrests		65	Aggravated Assault Simple Assault	3 9	1 3	1 4	0 0
Juvenile Arrests		1	Intimidation	6	3	2	0
Unknown Age		0	Stalking	0	0	0	0
			Commercial Sex Acts	0	0	0	0
Arrests per 100,000 popula	ation	1,302.5	Involuntary Servitude	0	0	0	0
Average number offenses	incident	1.17	Crimes Against Property				
Average number offenses/	incident	1.17	Arson		0 0	0	0
Domestic Incident			Bribery	(	0	0	0
Victims			Burglary		3 0		
Offense	Reported	Cleared	Counterfeiting/Forgery		1 0	1	
Murder	0	0	Destruction/Damage/Vandalism Embezzlement	24	4 2 0 0	2	
Aggravated Assault	0	0	Extortion/Blackmail		0 0		
Simple Assault	2	1	False Pretenses		0		
Intimidation	2	2	Credit Card/ATM Fraud		0	0	0
Stalking	0	0	Impersonation	4	4 0	0	
Rape	0	0	Welfare Fraud		0	0	
Sodomy	0	0	Wire Fraud		0		
,		0	Identity Theft Hacking/Computer Invasion		0 0		
Sexual Assault W/Object	0	_	Motor Vehicle Theft		3 0	-	
Fondling	1	0	Robbery		1 0	0	
Incest	0	0	Stolen Property Offenses	:	3 2	1	0
Statutory Rape	0	0	Pocket-picking	(	0	0	0
Kidnapping/Abduction	0	0	Purse-snatching		0	0	
Total	5	3	Shoplifting		0	0	-
			Theft From Building Theft From Coin Machine		0 1 0		
Group B Arrests			Theft From Motor Vehicle		3 0		
Offense	Adult	Juvenile	Theft of Motor Vehicle Parts		0		
Bad Checks	0	0	All Other Larceny	4:	2 0	0	0
Curfew/Loitering/Vagrancy		0	Crimes Against Society				
Disorderly Conduct	6	0	Animal Cruelty	1	0	C	0
DUI	18	0	Drug/Narcotic Violations	10	8	11	. 0
Family-Non Violent	0	0	Drug Equipment Violations	12	11	5	
Liquor Law Violations	3	0	Betting/Wagering	C		C	
·			Operating/Promoting Gambling	0		C	
Peeping Tom	0	0	Gambling Equipment Violations Sports Tampering	C		C C	
Trespass	0	0	Pornography/Obscene Material	1		0	
All Other Offenses	12	1	Prostitution	d		C	
Total Group B	39	1	Prostitution Assisting/Promoting	C	0	C	0
			Purchasing Prostitution	C			
			Weapon Law Violations	0		C	_
			Total Group A Offenses	156	30	26	0

### **Nelson County Sheriff's Office - 2018**

2018 Population Estimate	e	2,878		Offen	ses	Arre	ests
Offense Overview			Group A Offenses	Reported	Cleared	Adult	Juvenile
Offense Total		77	Crimes Against Persons				
Number Cleared		20	Murder	0	0	0	0
Percent Cleared		25.97 %	Negligent Manslaughter	0	0	0	0
reicent Cleared		25.51 /0	Kidnapping/Abduction	0	0	0	0 0
Group A Crimes per 100 population	,000	2,675.5	Rape Sodomy	0	0	0	0
• •			Sexual Assault W/Object	0	0	0	0
Arrest Overview			Fondling Incest	1 0	0	0	0 0
Total Arrests		19	Statutory Rape	1	0	0	0
Adult Arrests		17	Aggravated Assault	2	0	0	0
Juvenile Arrests		2	Simple Assault	8	2	1	1
Unknown Age		0	Intimidation Stalking	5 2	0	0	0 0
			Commercial Sex Acts	0	0	0	0
Arrests per 100,000 popula	ation	660.2	Involuntary Servitude	0	0	0	0
			Crimes Against Property				
Average number offenses/	incident	1.28	Arson		0	0	0
Domestic Incident			Bribery		0	0	
Victims			Burglary	(	5 2	1	1
Offense	Reported	Cleared	Counterfeiting/Forgery	- 1	ı o	0	0
Murder	0	0	Destruction/Damage/Vandalism		0	0	
	4		Embezzlement		0	0	
Aggravated Assault	1		Extortion/Blackmail False Pretenses		0	0	
Simple Assault	4	0	Credit Card/ATM Fraud	_   ·	0 0	0	
Intimidation	0	0	Impersonation		0	0	
Stalking	1	0	Welfare Fraud		0	0	0
Rape	0	0	Wire Fraud		2 0	0	0
Sodomy	0	0	Identity Theft	3	3 0	0	0
Sexual Assault W/Object	0	0	Hacking/Computer Invasion		0	0	
Fondling	1	0	Motor Vehicle Theft		1	0	
Incest	0	0	Robbery Stolen Property Offenses		0 0	0	
Statutory Rape	0	0	Pocket-picking		0	0	
Kidnapping/Abduction	0	0	Purse-snatching		0	0	
Total	7	0	Shoplifting	(	0	0	0
			Theft From Building	(	0	0	0
Group B Arrests			Theft From Coin Machine	(	0	0	
Offense	Adult	Juvenile	Theft From Motor Vehicle Theft of Motor Vehicle Parts		1 0	0	
			All Other Larceny	17		2	
Bad Checks	0	0	Crimes Against Society		_	_	J
Curfew/Loitering/Vagrancy		0	Animal Cruelty	1	0		0
Disorderly Conduct	2	0	Drug/Narcotic Violations	4	0 4	0	
DUI	7	0	Drug Equipment Violations	7	6	1	0
Family-Non Violent	0	0	Betting/Wagering	0		0	
Liquor Law Violations	0	0	Operating/Promoting Gambling	0	0	0	
Peeping Tom	0	0	Gambling Equipment Violations	0	0	0	0
Trespass	0	0	Sports Tampering	0	0	0	-
All Other Offenses	1	0	Pornography/Obscene Material	1	0	0	-
Total Group B	10	0	Prostitution	0		0	
			Prostitution Assisting/Promoting Purchasing Prostitution	0	0	0	
			Weapon Law Violations			0	
			Total Group A Offenses	77	20	7	
					<u> </u>	_	

### Oliver County Sheriff's Office - 2018

2018 Population Estimat	е	1,933		Offen	ises	Arre	ests
Offense Overview			Group A Offenses	Reported	Cleared	Adult	Juvenile
Offense Total		10	Crimes Against Persons				
Number Cleared		6	Murder	0	0	0	0
Percent Cleared		60.00 %	Negligent Manslaughter	0	0	0	0
i ercent Gleared		00.00 /8	Kidnapping/Abduction Rape	0 1	0	0	0
Group A Crimes per 100 population	,000	517.3	Sodomy Sexual Assault W/Object	0	0	0	0
Arrest Overview			Fondling Incest	0	0	0	0
Total Arrests		9	Statutory Rape	0	0	0	0
Adult Arrests		9	Aggravated Assault	0	0	0	0
Juvenile Arrests		0	Simple Assault	4	3	2	0
Unknown Age		0	Intimidation Stalking	0 0	0	0	0
o		· ·	Commercial Sex Acts	0	0	0	0
Arrests per 100,000 popula	ation	465.6	Involuntary Servitude	0	0	0	0
			Crimes Against Property				
Average number offenses/	incident	1.25	Arson		0	0	0
Domestic Incident			Bribery			0	1
Victims			Burglary	(	0	0	0
Offense	Reported	Cleared	Counterfeiting/Forgery		0		
Murder	. 0	0	Destruction/Damage/Vandalism	(			
Aggravated Assault	0	0	Embezzlement Extortion/Blackmail			0	1
Simple Assault	2	1	False Pretenses				1
Intimidation	0		Credit Card/ATM Fraud	(	0	0	0
Stalking	0	0	Impersonation	(	0	0	0
ŭ	0	0	Welfare Fraud	(			1
Rape	0	0	Wire Fraud	(		0	1
Sodomy	_	0	Identity Theft Hacking/Computer Invasion		0 0		1
Sexual Assault W/Object	0	0	Motor Vehicle Theft				
Fondling	_	Ĭ	Robbery	(	0	0	0
Incest	0	0	Stolen Property Offenses	(	0	0	0
Statutory Rape	0	0	Pocket-picking	(	•	0	1
Kidnapping/Abduction	0	0	Purse-snatching			0	1
Total	2	1	Shoplifting Theft From Building	1	1 0		
			Theft From Coin Machine		0 0	0	
Group B Arrests			Theft From Motor Vehicle	(	0	0	0
Offense	Adult	Juvenile	Theft of Motor Vehicle Parts	(	0		
Bad Checks	0	0	All Other Larceny	(	0	0	0
Curfew/Loitering/Vagrancy	0	0	Crimes Against Society				
Disorderly Conduct	2	0	Animal Cruelty	C		0	
DUI	0	0	Drug/Narcotic Violations	1			
Family-Non Violent	0	0	Drug Equipment Violations	2			
Liquor Law Violations	0	0	Betting/Wagering Operating/Promoting Gambling	0		0	
Peeping Tom	0	0	Gambling Equipment Violations	0		0	1
Trespass	0	0	Sports Tampering	O	0	0	0
All Other Offenses	1	0	Pornography/Obscene Material	0		0	1
Total Group B	3	0	Prostitution	0		0	1
		, ,	Prostitution Assisting/Promoting	0		0	1
			Purchasing Prostitution Weapon Law Violations		1		1
			Total Group A Offenses	10			
				1			

### Pembina County Sheriff's Office - 2018

2018 Population Estimate	9	5,572		Offen	ses	Arre	ests
Offense Overview			Group A Offenses	Reported	Cleared	Adult	Juvenile
Offense Total		175	Crimes Against Persons				
Number Cleared		79	Murder	0	0	0	0
Percent Cleared		45.14 %	Negligent Manslaughter	0	0	0	0
i ercent oleared			Kidnapping/Abduction Rape	2 1	2	2 0	0
Group A Crimes per 100 population	,000	3,140.7	Sodomy	0	0	0	0
population			Sexual Assault W/Object	0	0	0	0
Arrest Overview			Fondling Incest	1 0	0	0	0
Total Arrests		111	l .	0	0	0	0
Adult Arrests		97	Aggravated Assault	4	2	1	0
Juvenile Arrests		14	Simple Assault	33	14	14	0
Unknown Age		0	Intimidation Stalking	15 0	9	2 0	0
G		·	Commercial Sex Acts	0	0		0
Arrests per 100,000 popula	ation	1,992.1	Involuntary Servitude	0	0	0	0
			Crimes Against Property				
Average number offenses/	incident	1.36	Arson	(	0	0	0
Domestic Incident			Bribery	(	0	0	0
Victims			Burglary	12		0	0
Offense	Reported	Cleared	Counterfeiting/Forgery	1		1	-
Murder	0	0	Destruction/Damage/Vandalism Embezzlement			0	-
Aggravated Assault	3	2	Extortion/Blackmail		0		-
Simple Assault	18	11	False Pretenses	2	0	0	0
Intimidation	1	1	Credit Card/ATM Fraud	(	0	0	0
Stalking	0	0	Impersonation		0	-	-
Rape	0	0	Welfare Fraud		0	0	-
Sodomy	0		Wire Fraud Identity Theft		0 0		-
Sexual Assault W/Object	0	0			0		1
Fondling	0	0	Motor Vehicle Theft	į	5 1	0	0
Incest	0	0	Robbery		0	-	_
Statutory Rape	0	0	Stolen Property Offenses		7 4		
Kidnapping/Abduction	1	1	Pocket-picking Purse-snatching		0 0	0	
Total	23	15	_		0 0	0	
Total	23	13	Theft From Building	(	0	0	0
Group B Arrests			Theft From Coin Machine	(	0	0	0
	مار راد	lumanila.	Theft From Motor Vehicle		0		
Offense	Adult	Juvenile	Theft of Motor Vehicle Parts All Other Larceny	19	0		_
Bad Checks	0	0	Crimes Against Society	1.	, 1		
Curfew/Loitering/Vagrancy		0		_			
Disorderly Conduct	1	3	Animal Cruelty Drug/Narcotic Violations	23			
DUI	23	0	Drug Equipment Violations	32		6	
Family-Non Violent	0	0	Betting/Wagering	0		d	
Liquor Law Violations	14	8	Operating/Promoting Gambling	0		C	
Peeping Tom	0	0	Gambling Equipment Violations	0			
Trespass	1	0	Sports Tampering Pornography/Obscene Material	0		0	
All Other Offenses	7	0	Prostitution	0	_	0	_
Total Group B	46	11	Prostitution Assisting/Promoting	0		C	
			Purchasing Prostitution	0	0	C	0
			Weapon Law Violations	5		0	
			Total Group A Offenses	175	79	51	3

### Pierce County Sheriff's Office - 2018

2018 Population Estimate	•	1,339		Offer	ises	Arre	ests
Offense Overview			Group A Offenses	Reported	Cleared	Adult	Juvenile
Offense Total		69	Crimes Against Persons				
Number Cleared		31	Murder	0	0		0
Percent Cleared		44.93 %	Negligent Manslaughter	0	0		0
i ercent cleared		44.93 /6	Kidnapping/Abduction Rape	2 3	0 1	0 1	0 0
Group A Crimes per 100 population	,000	5,153.1	Sodomy	0	0	0	0
Arrest Overview			Sexual Assault W/Object Fondling	0	0	0	0 0
			Incest	0	0	0	0
Total Arrests			Statutory Rape	0	0	0	0
Adult Arrests		57	Aggravated Assault Simple Assault	2 3	1 2	1 2	0 0
Juvenile Arrests		0	Intimidation	0	0		0
Unknown Age		0	Stalking	2	1	1	0
A		4.050.0	Commercial Sex Acts	0	0		0
Arrests per 100,000 popula	ation	4,256.9	Involuntary Servitude	0	0	0	0
Average number offenses/	incident	1.33	Crimes Against Property				
7. Word go Hamber enemous	inolaoni.	1.00	Arson	(	0		-
Domestic Incident			Bribery		0		-
Victims			Burglary Counterfeiting/Forgery		4 0 0 0		1
Offense	Reported	Cleared	Destruction/Damage/Vandalism		5 2		1
Murder	0	0	Embezzlement		0		
Aggravated Assault	1	0	Extortion/Blackmail	(	0	0	0
Simple Assault	2	2	False Pretenses		1 1		
Intimidation	0	0	Credit Card/ATM Fraud		1 0		
Stalking	0	0	Impersonation Welfare Fraud		0 0		
Rape	2	0	Wire Fraud		0 0		-
Sodomy	0	0	Identity Theft		1 0	0	0
Sexual Assault W/Object	0	0	Hacking/Computer Invasion	(	0	0	0
Fondling	0	0	Motor Vehicle Theft		4 0		-
Incest	0	0	Robbery Stolen Property Offenses		0 1 1	0	1
Statutory Rape	0	0	Pocket-picking		0 0		1
Kidnapping/Abduction	2	0	Purse-snatching		0		
Total	7	2	Shoplifting	(	0	0	0
			Theft From Building		0		
Group B Arrests			Theft From Coin Machine		0		
Offense	Adult	Juvenile	Theft From Motor Vehicle Theft of Motor Vehicle Parts		1 0 1 0		
Bad Checks	0	0	All Other Larceny	1:			
Curfew/Loitering/Vagrancy		0	Crimes Against Society				
Disorderly Conduct	2	0	Animal Cruelty	0	0	C	0
DUI	17	0	Drug/Narcotic Violations	13			
Family-Non Violent	0	0	Drug Equipment Violations	11	11	11	. 0
Liquor Law Violations	0	0	Betting/Wagering	0			
Peeping Tom	0	0	Operating/Promoting Gambling	0			
, •		0	Gambling Equipment Violations Sports Tampering	0			
Trespass All Other Offenses	0	0	Pornography/Obscene Material				
	9		Prostitution	0			
Total Group B	28	0	Prostitution Assisting/Promoting	0		C	0
			Purchasing Prostitution	0			
			Weapon Law Violations Total Group A Offenses	69		29 29	-
			Total Group A Offenses	69	31	28	

# Ramsey County Sheriff's Office - 2018

2018 Population Estimat	е	4,085		Offer	ises	Arre	ests
Offense Overview			Group A Offenses	Reported	Cleared	Adult	Juvenile
Offense Total		102	Crimes Against Persons				
Number Cleared		45	Murder	0	0	0	0
Percent Cleared		44.12 %	Negligent Manslaughter	0	0	0	0
i ercent Oleareu		44.12 /0	Kidnapping/Abduction Rape	0	0	0	0 0
Group A Crimes per 100	,000	2,496.9	Sodomy	0	0	0	0
population			Sexual Assault W/Object	1	0	0	0
Arrest Overview			Fondling	1	0	0	0
Total Arrests		67	Incest Statutory Rape	0	0 0	0	0 0
Adult Arrests		58	Aggravated Assault	2	1	1	0
			Simple Assault	8	1	0	0
Juvenile Arrests		9	Intimidation	2	1	0	1
Unknown Age		0	Stalking	5	0	0	0
Arrests per 100,000 popula	ation	1.640.1	Commercial Sex Acts	0	0	0	0 0
Arrests per 100,000 popul	ation	1,040.1	Involuntary Servitude Crimes Against Property	U	U	U	U
Average number offenses/	incident/	1.28			1 ^		
			Arson Bribery		0 0		1
Domestic Incident Victims			Burglary		3 1	1	
Offense	Reported	Cleared	Counterfeiting/Forgery		1 0	0	0
			Destruction/Damage/Vandalism	:	1 0		1
Murder	0	0	Embezzlement		0	0	
Aggravated Assault	0	0	Extortion/Blackmail False Pretenses		0 3	0	
Simple Assault	8	1	Credit Card/ATM Fraud		2 1	0	
Intimidation	1	1	Impersonation		0		
Stalking	0	0	Welfare Fraud	(	0	0	0
Rape	0	0	Wire Fraud		0		
Sodomy	0	0	Identity Theft		0 0		
Sexual Assault W/Object	0	0	Hacking/Computer Invasion  Motor Vehicle Theft		0 5 1	1	
Fondling	1	0	Robbery		0		
Incest	0	0	Stolen Property Offenses		1 0	0	0
Statutory Rape	0	0	Pocket-picking	(	0	0	
Kidnapping/Abduction	0	0	Purse-snatching		0 0	0	1
Total	10	2	Shoplifting Theft From Building		3 1	1	0
O D A(-			Theft From Coin Machine		0		
Group B Arrests			Theft From Motor Vehicle	(	0	0	0
Offense	Adult	Juvenile	Theft of Motor Vehicle Parts		1 0		
Bad Checks	0	0	All Other Larceny	1.	3 2	1	1
Curfew/Loitering/Vagrancy	0	0	Crimes Against Society				
Disorderly Conduct	0	1	Animal Cruelty	0			
DUI	15	0	Drug/Narcotic Violations Drug Equipment Violations	21 22		11 8	
Family-Non Violent	1	1	Betting/Wagering	22		0	
Liquor Law Violations	7	5	Operating/Promoting Gambling	d		C	
Peeping Tom	0	0	Gambling Equipment Violations	C			
Trespass	0	0	Sports Tampering	0		0	
All Other Offenses	6	0	Pornography/Obscene Material Prostitution	C		0	
Total Group B	29	7	Prostitution Assisting/Promoting			0	
			Purchasing Prostitution	d			
			Weapon Law Violations	2		2	0
			Total Group A Offenses	102	45	29	2

### Ransom County Sheriff's Office - 2018

2018 Population Estimat	9	3,154		Offer	ises	Arre	ests
Offense Overview			Group A Offenses	Reported	Cleared	Adult	Juvenile
Offense Total		72	Crimes Against Persons				
Number Cleared		26	Murder	0	0	0	0
Percent Cleared		36.11 %	Negligent Manslaughter	0	0	0	0
reiteili Glealeu		30.11 /6	Kidnapping/Abduction Rape	0 0	0	0	0
Group A Crimes per 100	,000	2,282.8	Sodomy	0	0	0	0
population			Sexual Assault W/Object	0	0	0	0
Arrest Overview			Fondling	1	0	0	0
Total Arrests		37	Incest	0	0	0	0
			Statutory Rape Aggravated Assault	0 1	0	1 1	0 0
Adult Arrests		36	Simple Assault	21	11	9	0
Juvenile Arrests		1	Intimidation	1	1	1	0
Unknown Age		0	Stalking	4	0	0	0
A	-4:	4 470 4	Commercial Sex Acts	0	0	0	0
Arrests per 100,000 popula	ation	1,173.1	Involuntary Servitude	0	0	0	0
Average number offenses/	incident	1.18	Crimes Against Property		,		
			Arson		0		
Domestic Incident			Bribery Burglary		0 0		
Victims			Counterfeiting/Forgery		0 2 0		0
Offense	Reported	Cleared	Destruction/Damage/Vandalism		6 1	1	0
Murder	0	0	Embezzlement	(	0 0	0	0
Aggravated Assault	0	0	Extortion/Blackmail	(	0		1
Simple Assault	18	10	False Pretenses		0		
Intimidation	1	1	Credit Card/ATM Fraud Impersonation		0 0		0
Stalking	2	0	Welfare Fraud		0 0	0	0
Rape	0	0	Wire Fraud	(	0	0	0
Sodomy	0	0	Identity Theft	(	0 0	0	0
Sexual Assault W/Object	0	0	Hacking/Computer Invasion		0		0
Fondling	0	0	Motor Vehicle Theft		8 1 0 0	1 0	0
Incest	0	0	Robbery Stolen Property Offenses		0 0		
Statutory Rape	0	0	Pocket-picking		0 0	0	0
Kidnapping/Abduction	0	0	Purse-snatching	(	0 0	0	0
Total	21	11	Shoplifting	(	0	0	0
			Theft From Building		0		
Group B Arrests			Theft From Coin Machine Theft From Motor Vehicle		0 0		1
Offense	Adult	Juvenile	Theft of Motor Vehicle Parts		0 0		0
Bad Checks	0	0	All Other Larceny	1	5 1	0	0
Curfew/Loitering/Vagrancy		0	Crimes Against Society				
Disorderly Conduct	0	0	Animal Cruelty	0	0	0	0
DUI	4	0	Drug/Narcotic Violations	2		1	
Family-Non Violent	0	0	Drug Equipment Violations	7		5	
Liquor Law Violations	4	1	Betting/Wagering	0		0	
Peeping Tom	0	0	Operating/Promoting Gambling Gambling Equipment Violations	0			1
Trespass	1	0	Sports Tampering	0		0	
All Other Offenses	6	0	Pornography/Obscene Material	0	0	0	0
Total Group B	15	1	Prostitution	0		0	1
Total Group D	13		Prostitution Assisting/Promoting	0		0	1
			Purchasing Prostitution Weapon Law Violations	0		0	0
			Total Group A Offenses	72		21	
			Total Group / Girchoco	'-			

#### **Renville County Sheriff's Office - 2018**

2018 Population Estimat	е	2,433		Offen	ses	Arre	ests
Offense Overview			Group A Offenses	Reported	Cleared	Adult	Juvenile
Offense Total		42	Crimes Against Persons				
Number Cleared		11	Murder	0	0	0	0
			Negligent Manslaughter	0	0	0	0
Percent Cleared		26.19 %	Kidnapping/Abduction	0	0	0	0
Group A Crimes per 100	,000	1,726.3	Rape Sodomy	0 0	0	0	0
population			Sexual Assault W/Object	0	0	0	0
Arrest Overview			Fondling	1	0	0	0
T		40	Incest	0	0	0	0
Total Arrests		16	Statutory hape	0	0	0	0
Adult Arrests		15	Aggravated Assault Simple Assault	3 10	3	3 2	0
Juvenile Arrests		1	Intimidation	1	0	0	0
Unknown Age		0	Stalking	0	0	0	0
			Commercial Sex Acts	0	0	0	0
Arrests per 100,000 popula	ation	657.6	involuntary servitude	0	0	0	0
Average number offenses/	incident	1.11	Crimes Against Property				
, wordy warmen energy			Arson	(		0	
Domestic Incident			Bribery	(			
Victims			Burglary Counterfeiting/Forgery	2			
Offense	Reported	Cleared	Destruction/Damage/Vandalism	8			
Murder	0	0	Embezzlement	(	0	0	0
Aggravated Assault	2	2	Extortion/Blackmail	(	0	0	0
Simple Assault	8	3	False Pretenses		. 0		
Intimidation	1	0	Credit Card/ATM Fraud Impersonation	(			-
Stalking	0	0	Welfare Fraud				
Rape	0	0	Wire Fraud			0	
Sodomy	0	0	Identity Theft	:	. 0	0	0
Sexual Assault W/Object	0	0	Hacking/Computer Invasion	(			
Fondling	0	0	Motor Vehicle Theft		0		
Incest	0	0	Robbery Stolen Property Offenses	(			
Statutory Rape	0	0	Pocket-picking		1		
Kidnapping/Abduction	0	0	Purse-snatching	(	0	0	0
Total	11	5	Shoplifting	(	0	0	0
			Theft From Building	(			
Group B Arrests			Theft From Coin Machine Theft From Motor Vehicle	(	0		_
Offense	Adult	Juvenile	Theft of Motor Vehicle Parts	. (			
Bad Checks	2	0	All Other Larceny				
Curfew/Loitering/Vagrancy		0	Crimes Against Society				
Disorderly Conduct	0	0	Animal Cruelty	0	0	0	0
DUI	4	0	Drug/Narcotic Violations	2		1	
Family-Non Violent	0	1	Drug Equipment Violations	1	1		
Liquor Law Violations	0	0	Betting/Wagering	0	0	0	1
Peeping Tom	0	0	Operating/Promoting Gambling Gambling Equipment Violations	0	0	0	
Trespass	0	0	Sports Tampering	0			
All Other Offenses	1	0	Pornography/Obscene Material	0	0	0	
	7	4	Prostitution	0	0	0	0
Total Group B		1	Prostitution Assisting/Promoting	0	0	0	
			Purchasing Prostitution	0 2	0	0	
			Weapon Law Violations Total Group A Offenses	42	11	8	
			- Call Group A Officiacs	72	''		

# Richland County Sheriff's Office - 2018

2018 Population Estimate	е	8,334		Offen	ses	Arre	ests
Offense Overview			Group A Offenses	Reported	Cleared	Adult	Juvenile
Offense Total		256	Crimes Against Persons				
Number Cleared		93	Murder	0	0	0	0
Percent Cleared		36.33 %	Negligent Manslaughter	0	0	0	0
i ercent Oleared		30.33 /6	Kidnapping/Abduction Rape	2 0	2	0	4 0
Group A Crimes per 100 population	,000	3,071.8	Sodomy	0	0	0	0
population			Sexual Assault W/Object	0	0	0	0
Arrest Overview			Fondling	7 1	5	0	1 0
Total Arrests		283	Incest Statutory Rape	1	1 0	0	1
Adult Arrests		258	Aggravated Assault	2	1	0	0
Juvenile Arrests		25	Simple Assault	63	30	26	
Unknown Age		0	Intimidation	13 0	11 0	3 0	1 0
Onknown Age		· ·	Stalking Commercial Sex Acts	0	0	0	0
Arrests per 100,000 popula	ation	3,395.7	Involuntary Servitude	0	0	0	
			Crimes Against Property				
Average number offenses/	incident	1.24	Arson		0	0	0
Domestic Incident			Bribery	(	0	0	0
Victims			Burglary	23	3 2	2	
Offense	Reported	Cleared	Counterfeiting/Forgery		3	2	
Murder	0	0	Destruction/Damage/Vandalism Embezzlement	27		2	
Aggravated Assault	1	0	Extortion/Blackmail			-	
Simple Assault	43	19	False Pretenses	1:		4	
Intimidation	2	1	Credit Card/ATM Fraud	:	2 1	1	. 0
Stalking	0	0	Impersonation		0		
Rape	0	0	Welfare Fraud Wire Fraud		0 0	0	
Sodomy	0	0	Identity Theft		3 0		
Sexual Assault W/Object	0	0	Hacking/Computer Invasion		0		
Fondling	0	0	Motor Vehicle Theft	!	5 0	0	0
Incest	0	0	Robbery	(	1	0	
Statutory Rape	0	0	Stolen Property Offenses Pocket-picking		0 0	0	
Kidnapping/Abduction	0	0	Purse-snatching		0 0	0	
Total	46	20	Shoplifting	(	0	0	0
			Theft From Building	!	5 1	1	
Group B Arrests			Theft From Coin Machine		1	2	
Offense	Adult	Juvenile	Theft From Motor Vehicle Theft of Motor Vehicle Parts		5 1 2 0	0	
Bad Checks	2	0	All Other Larceny	42		2	
Curfew/Loitering/Vagrancy		0	Crimes Against Society				
Disorderly Conduct	6	1	Animal Cruelty	2	0	0	0
DUI	12	0	Drug/Narcotic Violations	13			
Family-Non Violent	6	5	Drug Equipment Violations	17	14		
Liquor Law Violations	7	2	Betting/Wagering	0		0	
Peeping Tom	0	0	Operating/Promoting Gambling	0		0	
Trespass	1	0	Gambling Equipment Violations Sports Tampering	0		0	
All Other Offenses	166	3	Pornography/Obscene Material	0		0	
Total Group B	200	11	Prostitution	0	0	0	0
Total Group B	200	11	Prostitution Assisting/Promoting	0		0	
			Purchasing Prostitution	0		0	
			Weapon Law Violations Total Group A Offenses	256			
			Total Group A Offerises	230	33	30	14

### Rolette County Sheriff's Office - 2018

2018 Population Estimate	9	12,523		Offen	ises	Arre	ests
Offense Overview			Group A Offenses	Reported	Cleared	Adult	Juvenile
Offense Total		103	Crimes Against Persons				
Number Cleared		51	Murder	0	0	0	0
Percent Cleared		49.51 %	Negligent Manslaughter	0	0	0	0
reiteili Glealeu		49.51 /6	Kidnapping/Abduction	0 2	0	0	0 0
Group A Crimes per 100	,000	822.5	Rape Sodomy	0	0	0	0
population			Sexual Assault W/Object	0	0	0	0
Arrest Overview			Fondling	0	0	0	0
Total America		0.5	Incest	0	0	0	0
Total Arrests			Statutory Rape	0 6	0	0	0
Adult Arrests		83	Aggravated Assault Simple Assault	9	3 5	3 5	0 0
Juvenile Arrests		2	Intimidation	5	5	1	0
Unknown Age		0	Stalking	1	0	0	0
			Commercial Sex Acts	0	0	0	0
Arrests per 100,000 popula	ation	678.8	Involuntary Servitude	0	0	0	0
Average number offenses/	incident	1.11	Crimes Against Property				
			Arson		1 0	0	0
Domestic Incident			Bribery		0	0	0
Victims			Burglary Counterfeiting/Forgery	10	0 3 1 0	4 0	0 0
Offense	Reported	Cleared	Destruction/Damage/Vandalism		5 2	2	0
Murder	0	0	Embezzlement		0	0	0
Aggravated Assault	4	2	Extortion/Blackmail	(	0	0	0
Simple Assault	7	5	False Pretenses		7 7	7	0
Intimidation	0	0	Credit Card/ATM Fraud		0	0	0
Stalking	0	0	Impersonation Welfare Fraud		0 0	0	0
Rape	0	0	Wire Fraud		0 0	0	0
Sodomy	0	0	Identity Theft	(	0	0	0
Sexual Assault W/Object	0	0	Hacking/Computer Invasion	(	0	0	0
Fondling	0	0	Motor Vehicle Theft		5 4	4	0
Incest	0	0	Robbery Stolen Property Offenses		0 7 2	0 2	0 0
Statutory Rape	0	0	Pocket-picking		0 0	0	0
Kidnapping/Abduction	0	0	Purse-snatching	(	0	0	0
Total	11	7	Shoplifting	(	5 2	3	0
			Theft From Building		1 0	0	0
Group B Arrests			Theft From Coin Machine Theft From Motor Vehicle		0 0	0	0 0
Offense	Adult	Juvenile	Theft of Motor Vehicle Parts		0 0	0	0
Bad Checks	0	0	All Other Larceny	18		2	0
Curfew/Loitering/Vagrancy		0	Crimes Against Society				
Disorderly Conduct	20	0	Animal Cruelty	0	0	0	0
DUI	10	0	Drug/Narcotic Violations	6		5	0
Family-Non Violent	0	0	Drug Equipment Violations	9		6	
Liquor Law Violations	1	1	Betting/Wagering	0		0	0
Peeping Tom	0	0	Operating/Promoting Gambling Gambling Equipment Violations	0		0	
Trespass	1	0	Sports Tampering	0		0	0
All Other Offenses	7	0	Pornography/Obscene Material	1		0	0
	39	0	Prostitution	0	0	0	0
Total Group B	39	1	Prostitution Assisting/Promoting	0		0	0
			Purchasing Prostitution	0		0	0
			Weapon Law Violations Total Group A Offenses	103		0 <b>44</b>	0 1
			Total Gloup A Offenses	103	31	44	<u>'</u>

### **Sargent County Sheriff's Office - 2018**

2018 Population Estimate	•	3,821		Offer	ises	Arre	ests
Offense Overview			Group A Offenses	Reported	Cleared	Adult	Juvenile
Offense Total		93	Crimes Against Persons				
Number Cleared		38	Murder	0	0	0	0
Percent Cleared		40.86 %	Negligent Manslaughter	0	0	0	0
i ercent Oleared			Kidnapping/Abduction Rape	0	0	0	0 0
Group A Crimes per 100 population	,000	2,433.9	Sodomy	0	0	0	0
population			Sexual Assault W/Object	0	0	0	0
Arrest Overview			Fondling	0	0	1	0
Total Arrests		52	Incest Statutory Rape	0	0 0	0	0 0
Adult Arrests		44		2	1	1	0
		8	Simple Assault	14	8	6	1
Juvenile Arrests			Intimidation	9	3	3	0
Unknown Age		0	Stalking	1	0	0	0
Arrests per 100,000 popula	ation	1,360.9	Commercial Sex Acts Involuntary Servitude	0	0	0	0 0
, co.to po co, coo popu		.,000.0	Crimes Against Property	U	U	U	U
Average number offenses/	incident	1.29	Arson		0 0	0	0
			Bribery		0 0		
Domestic Incident Victims			Burglary		1 0		
Offense	Reported	Cleared	Counterfeiting/Forgery	(	0	0	0
Murder	0	0	Destruction/Damage/Vandalism	1		0	
Aggravated Assault	0	0	Embezzlement Extortion/Blackmail		0 0	0	
Simple Assault	6	5	False Pretenses		0 0		
Intimidation	4	0	Credit Card/ATM Fraud		0 0		
Stalking	0	0	Impersonation	(	0	0	0
ŭ	0	0	Welfare Fraud	(	0	0	
Rape Sodomy	0	0	Wire Fraud		2 0		
Sexual Assault W/Object	0	0	Identity Theft Hacking/Computer Invasion		0 0		
Fondling	0	0	Motor Vehicle Theft		2 0		
Incest	0	0	Robbery	(	0	0	0
Statutory Rape	0	0	Stolen Property Offenses		0		
Kidnapping/Abduction	0	0	Pocket-picking Purse-snatching		0 0	0	
Total	10	5	Shoplifting		0 0	0	
Total	10	3	Theft From Building		3 0	0	
Group B Arrests			Theft From Coin Machine	(	0	0	0
	A al14	lum reseille	Theft From Motor Vehicle		0		
Offense	Adult	Juvenile	Theft of Motor Vehicle Parts All Other Larceny	1:	0 1 3	0	
Bad Checks	0	0	Crimes Against Society	1.		1	2
Curfew/Loitering/Vagrancy		0		1			
Disorderly Conduct	0	1	Animal Cruelty Drug/Narcotic Violations	14		9	
DUI	11	0	Drug Equipment Violations	7			
Family-Non Violent	0	0	Betting/Wagering	0	0	0	
Liquor Law Violations		1	Operating/Promoting Gambling	0		0	
Peeping Tom	0	0	Gambling Equipment Violations Sports Tampering	0		0	
Trespass	2	0	Pornography/Obscene Material			0	
All Other Offenses	4	2	Prostitution			0	
Total Group B	18	4	Prostitution Assisting/Promoting	0	0	0	0
			Purchasing Prostitution	1		0	
			Weapon Law Violations Total Group A Offenses	93		2 26	0
			Total Group A Offenses	93	38	20	4

### **Sheridan County Sheriff's Office - 2018**

2018 Population Estimate	9	1,344		Offen	ses	Arre	ests
Offense Overview			Group A Offenses	Reported	Cleared	Adult	Juvenile
Offense Total		35	Crimes Against Persons				
Number Cleared		12	Murder	0	0	0	0
Percent Cleared		34.29 %	Negligent Manslaughter	0	0	0	0
i ercent Oleared			Kidnapping/Abduction Rape	0 0	0	0 0	0 0
Group A Crimes per 100 population	,000	2,604.2	Sodomy Sexual Assault W/Object	0	0	0	0
Arrest Overview			Fondling Incest	0	0	0	0
Total Arrests		16	Statutory Rape	0	0	0	0
Adult Arrests		16	Aggravated Assault	0	0	0	0
Juvenile Arrests		0	Simple Assault	0 3	0	0	0 0
Unknown Age		0	Intimidation Stalking	0	2	2 0	0
J			Commercial Sex Acts	0	0	0	0
Arrests per 100,000 popula	ation	1,190.5	Involuntary Servitude	0	0	0	0
A	ta atalana	4.05	Crimes Against Property				
Average number offenses/	incident	1.35	Arson	(	0	0	0
Domestic Incident			Bribery	(	0	0	0
Victims			Burglary		0	0	
Offense	Reported	Cleared	Counterfeiting/Forgery		0	0	
Murder	0	0	Destruction/Damage/Vandalism Embezzlement	4		0	
Aggravated Assault	0	0	Extortion/Blackmail			0	
Simple Assault	0	0	False Pretenses	(	0	0	0
Intimidation	2	1	Credit Card/ATM Fraud		0	0	
Stalking	0	0	Impersonation Welfare Fraud			0	
Rape	0	0	Wire Fraud		. 0	0	
Sodomy	0	0	Identity Theft			0	
Sexual Assault W/Object	0	0	Hacking/Computer Invasion	(	0	0	0
Fondling	0	0	Motor Vehicle Theft		0	0	
Incest	0	0	Robbery Stolen Property Offenses			0	
Statutory Rape	0	0	Pocket-picking			0	
Kidnapping/Abduction	0	0	Purse-snatching			0	
Total	2	1	Shoplifting	(	0	0	0
			Theft From Building	4	1	0	
Group B Arrests			Theft From Coin Machine Theft From Motor Vehicle			0	
Offense	Adult	Juvenile	Theft of Motor Vehicle Parts		0 0	0	
Bad Checks	0	0	All Other Larceny		0	0	
Curfew/Loitering/Vagrancy		0	Crimes Against Society				
Disorderly Conduct	0	0	Animal Cruelty	0	0	0	0
DUI	2	0	Drug/Narcotic Violations	5		5	
Family-Non Violent	0	0	Drug Equipment Violations	6		0	
Liquor Law Violations	3	0	Betting/Wagering	0		0	
Peeping Tom	0	0	Operating/Promoting Gambling Gambling Equipment Violations	0		0	
Trespass	0	0	Sports Tampering	0		0	
All Other Offenses	3	0	Pornography/Obscene Material	0	0	0	
Total Group B		0	Prostitution	0	0	0	0
Total Group B	8	U	Prostitution Assisting/Promoting	0	0	0	
			Purchasing Prostitution	0	0	0	
			Weapon Law Violations Total Group A Offenses	35	1 12	1 8	
			Total Group A Officiaca	33	'2		, J

### **Sioux County Sheriff's Office - 2018**

2018 Population Estimate	9	4,360		Offen	ses	Arre	ests
Offense Overview			Group A Offenses	Reported	Cleared	Adult	Juvenile
Offense Total		10	Crimes Against Persons				
Number Cleared		9	Murder	0	0	0	0
		ū	Negligent Manslaughter	0	0	1	0
Percent Cleared		90.00 %	Kidnapping/Abduction	0	0	0 0	0
Group A Crimes per 100 population	,000	229.4	Rape Sodomy	0	0	1	0
population			Sexual Assault W/Object	0	0	0	0
Arrest Overview			Fondling 	0	0	1	0
Total Arrests		11	Incest Statutory Rape	0	0	0 0	0
Adult Arrests		11	Aggravated Assault	0	0	0	0
Juvenile Arrests		0	Simple Assault	0	0	1	0
Unknown Age		0	Intimidation Stalking	0	0	0	0
omalowii 7 kgo		Ü	Commercial Sex Acts	0	0	0	0
Arrests per 100,000 popula	ation	252.3		0	0	1	0
Accompany manufacture of the con-	in alala - t		Crimes Against Property				
Average number offenses/	inciaent	1.11	Arson	(	0	0	0
Domestic Incident			Bribery	(			-
Victims			Burglary		0		
Offense	Reported	Cleared	Counterfeiting/Forgery Destruction/Damage/Vandalism	(			
Murder	0	0	Embezzlement				_
Aggravated Assault	0	0	Extortion/Blackmail	(	1		-
Simple Assault	0	0	False Pretenses	(			
Intimidation	0	0	Credit Card/ATM Fraud Impersonation	(			-
Stalking	0	0	Welfare Fraud				-
Rape	0	0	Wire Fraud	(	0	0	0
Sodomy	0	0	Identity Theft	(			1
Sexual Assault W/Object	0	0	Hacking/Computer Invasion Motor Vehicle Theft	(			_
Fondling	0	0	Robbery				_
Incest	0	0	Stolen Property Offenses	3	. 1	1	0
Statutory Rape	0	0	Pocket-picking	(	0	0	0
Kidnapping/Abduction	0	0	Purse-snatching	(			_
Total	0	0	Shoplifting Theft From Building	(	0 0		
O D. A			Theft From Coin Machine	(			
Group B Arrests			Theft From Motor Vehicle	(	0	0	0
Offense	Adult	Juvenile	Theft of Motor Vehicle Parts	(			
Bad Checks	0	0	All Other Larceny Crimes Against Society	(	0	0	0
Curfew/Loitering/Vagrancy	0	0					
Disorderly Conduct	1	0	Animal Cruelty Drug/Narcotic Violations	0			
DUI	0	0	Drug Equipment Violations	4	-		0
Family-Non Violent	0	0	Betting/Wagering	d			
Liquor Law Violations	0	0	Operating/Promoting Gambling	0			
Peeping Tom -	0	0	Gambling Equipment Violations	0			
Trespass	0	0	Sports Tampering Pornography/Obscene Material	0			1
All Other Offenses	0	0	Prostitution			1	0
Total Group B	1	0	Prostitution Assisting/Promoting	O	0	0	0
		_	Purchasing Prostitution	0			
			Weapon Law Violations Total Group A Offenses	10	_		-
			Total Group A Offenses	10	9	10	

#### **Slope County Sheriff's Office - 2018**

2018 Population Estimate	9	768		Offen	ises	Arre	ests
Offense Overview			Group A Offenses	Reported	Cleared	Adult	Juvenile
Offense Total		0	Crimes Against Persons				
Number Cleared		0	Murder	0	0	0	0
Percent Cleared		0.00 %	Negligent Manslaughter	0	0	0	0
i ercent Oleareu		0.00 /8	Kidnapping/Abduction Rape	0 0	0	0	0
Group A Crimes per 100 population	,000	0.0	Sodomy	0	0	0	0
F-F			Sexual Assault W/Object	0	0	0	0
Arrest Overview			Fondling Incest	0 0	0	0	0 0
Total Arrests		0	Statutory Rape	0	0	0	0
Adult Arrests		0	Aggravated Assault	0	0	0	0
Juvenile Arrests		0	Simple Assault Intimidation	0 0	0	0	0 0
Unknown Age		0	Stalking	0	0	0	0
· ·			Commercial Sex Acts	0	0	0	0
Arrests per 100,000 popula	ation	0.0	Involuntary Servitude	0	0	0	0
Average number offenses/	incident	0.00	Crimes Against Property				
Average number offenses/	incident	0.00	Arson	(	0	0	0
Domestic Incident			Bribery	(	0	0	1
Victims			Burglary		0		1
Offense	Reported	Cleared	Counterfeiting/Forgery Destruction/Damage/Vandalism		0 0		
Murder	0	0	Embezzlement				
Aggravated Assault	0	0	Extortion/Blackmail	(	0	0	0
Simple Assault	0	0	False Pretenses	(	0	0	0
Intimidation	0	0	Credit Card/ATM Fraud		0		
Stalking	0	0	Impersonation Welfare Fraud		0 0		
Rape	0	0	Wire Fraud			0	1
Sodomy	0	0	Identity Theft	1	0		1
Sexual Assault W/Object	0	0	Hacking/Computer Invasion	(	0	0	0
Fondling	0	0	Motor Vehicle Theft		0		1
Incest	0	0	Robbery	(		0	1
Statutory Rape	0	0	Stolen Property Offenses Pocket-picking	(	0 0	0	1
Kidnapping/Abduction	0	0	Purse-snatching		0 0	0	l I
Total	0	0	Shoplifting	(	0	0	0
			Theft From Building		0		
Group B Arrests			Theft From Coin Machine	1	0	0	1
Offense	Adult	Juvenile	Theft From Motor Vehicle Theft of Motor Vehicle Parts		0 0		
Bad Checks	0	0	All Other Larceny		0		
Curfew/Loitering/Vagrancy		0	Crimes Against Society				
Disorderly Conduct	0	0	Animal Cruelty	0	0	0	0
DUI	0	0	Drug/Narcotic Violations	0			
	0	0	Drug Equipment Violations	0	0	0	0
Family-Non Violent Liquor Law Violations	0	0	Betting/Wagering	0		0	1
Peeping Tom	0	0	Operating/Promoting Gambling	0		0	1
· -	0	0	Gambling Equipment Violations Sports Tampering	0		0	1
Trespass All Other Offenses		0	Pornography/Obscene Material	0		0	
	0	_	Prostitution	0		0	0
Total Group B	0	0	Prostitution Assisting/Promoting	0		0	1
			Purchasing Prostitution	0		0	1
			Weapon Law Violations Total Group A Offenses	0			
			Total Group A Offenses	U	1 0	U	U

### **Stark County Sheriff's Office - 2018**

2018 Population Estimat	е	6,939		Offen	ses	Arre	ests
Offense Overview			Group A Offenses	Reported	Cleared	Adult	Juvenile
Offense Total		111	Crimes Against Persons				
Number Cleared		33	Murder	0	0	0	0
Percent Cleared		29.73 %	Negligent Manslaughter	0	0	0	0
i ercent Oleareu			Kidnapping/Abduction Rape	0 0	0	0	0 0
Group A Crimes per 100 population	,000	1,599.7	Sodomy	0	0	0	0
population			Sexual Assault W/Object	0	0	0	0
Arrest Overview			Fondling	0	0	0	0 0
Total Arrests		115	Incest Statutory Rape	0	0	0	0
Adult Arrests		113	Aggravated Assault	3	1	0	0
Juvenile Arrests		2	Simple Assault	11	4	3	1
Unknown Age		0	Intimidation Stalking	7 1	2	1 0	0 0
Onknown 7 kgo		· ·	Commercial Sex Acts	0	0	0	0
Arrests per 100,000 popula	ation	1,657.3	Involuntary Servitude	0	0	0	0
			Crimes Against Property				
Average number offenses/	incident	1.19	Arson		0	0	0
Domestic Incident			Bribery		0		
Victims			Burglary		7 0	0	0
Offense	Reported	Cleared	Counterfeiting/Forgery				1
Murder	0	0	Destruction/Damage/Vandalism Embezzlement	12		1 0	1
Aggravated Assault	1	0	Extortion/Blackmail		0 0		1
Simple Assault	5	2	False Pretenses		5 1	1	
Intimidation	0	0	Credit Card/ATM Fraud	2	2 0	0	0
Stalking	0	0	Impersonation	(	0		1
Rape	0	0	Welfare Fraud	(	1	0	
Sodomy	0	0	Wire Fraud Identity Theft		0 0	0 1	
Sexual Assault W/Object	0	0	Hacking/Computer Invasion				
Fondling	0	0	Motor Vehicle Theft	į	5 1	0	0
Incest	0	0	Robbery	(	1	0	
Statutory Rape	0	0	Stolen Property Offenses		0		
Kidnapping/Abduction	0	0	Pocket-picking Purse-snatching		0 0	0	
Total	6	2	Shoplifting		0 0	0	1
Total	0	2	Theft From Building	(	5 0	0	0
Group B Arrests			Theft From Coin Machine	(	0	0	0
	عاد داد	lum reseille	Theft From Motor Vehicle		. 0		
Offense	Adult	Juvenile	Theft of Motor Vehicle Parts All Other Larceny	10		0 2	
Bad Checks	0	0	Crimes Against Society	1	1 1		J
Curfew/Loitering/Vagrancy		0	Animal Cruelty		^	^	
Disorderly Conduct	0	0	Drug/Narcotic Violations	13		0 13	
DUI	19	0	Drug Equipment Violations	11		13	
Family-Non Violent	0	0	Betting/Wagering	0	1	0	0
Liquor Law Violations	2	1	Operating/Promoting Gambling	0		0	
Peeping Tom -	0	0	Gambling Equipment Violations	0			
Trespass	1	0	Sports Tampering Pornography/Obscene Material	0		0	
All Other Offenses	68	0	Prostitution			0	
Total Group B	90	1	Prostitution Assisting/Promoting	0		0	
			Purchasing Prostitution	0	1		
			Weapon Law Violations	0		0	
			Total Group A Offenses	111	33	23	1

# **Steele County Sheriff's Office - 2018**

Offense Overview  Offense Total  Number Cleared  Percent Cleared  Group A Crimes per 100,000 population  Arrest Overview  Total Arrests  Adult Arrests  Juvenile Arrests  Unknown Age	0	21 13 61.90 % 1,114.1 27 24	Group A Offenses  Crimes Against Persons  Murder  Negligent Manslaughter  Kidnapping/Abduction  Rape  Sodomy  Sexual Assault W/Object  Fondling Incest  Statutory Rape	Reported  0 0 0 0 0 0 0 0 0 0 0	Cleared 0 0 0 0 0 0 0 0 0 0 0 0 0 0 0 0 0 0 0	Adult 0 0 0 0 0 0 0 0 0 0 0 0 0 0 0 0 0 0 0	0 0 0 0 0 0
Number Cleared Percent Cleared Group A Crimes per 100,000 population  Arrest Overview Total Arrests Adult Arrests Juvenile Arrests Unknown Age	0	13 61.90 % 1,114.1	Murder Negligent Manslaughter Kidnapping/Abduction Rape Sodomy Sexual Assault W/Object Fondling Incest	0 0 0 0 0	0 0 0 0	0 0 0 0	0 0 0 0
Number Cleared Percent Cleared Group A Crimes per 100,000 population  Arrest Overview Total Arrests Adult Arrests Juvenile Arrests Unknown Age	0	13 61.90 % 1,114.1	Negligent Manslaughter Kidnapping/Abduction Rape Sodomy Sexual Assault W/Object Fondling Incest	0 0 0 0 0	0 0 0 0	0 0 0 0	0 0 0 0
Percent Cleared  Group A Crimes per 100,000 population  Arrest Overview  Total Arrests  Adult Arrests  Juvenile Arrests  Unknown Age	0	61.90 % 1,114.1 27	Kidnapping/Abduction Rape Sodomy Sexual Assault W/Object Fondling Incest	0 0 0 0	0 0 0	0 0 0 0	0 0 0 0
Group A Crimes per 100,000 population  Arrest Overview  Total Arrests Adult Arrests Juvenile Arrests Unknown Age	0	1,114.1	Rape Sodomy Sexual Assault W/Object Fondling Incest	0 0 0 0	0	0 0 0	0 0
population  Arrest Overview  Total Arrests  Adult Arrests  Juvenile Arrests  Unknown Age	0	27	Sodomy Sexual Assault W/Object Fondling Incest	0 0 0	0	0	0
Arrest Overview  Total Arrests Adult Arrests Juvenile Arrests Unknown Age			Fondling Incest	0	_		_
Total Arrests Adult Arrests Juvenile Arrests Unknown Age			Incest		0	0	
Adult Arrests Juvenile Arrests Unknown Age					0	0	0
Juvenile Arrests Unknown Age		24		0	0	0	0
Unknown Age			Aggravated Assault	3	2	1	0
•		3	Simple Assault Intimidation	3 1	2	2 0	0
A		0	Stalking	0	0	0	0
			Commercial Sex Acts	0	0	0	0
Arrests per 100,000 population	n	1,432.4	Involuntary Servitude	0	0	0	0
Average number offenses/inci	ident	1.31	Crimes Against Property				
orago nambor onenses/IIIdi	Joint	1.01	Arson	(		0	-
Domestic Incident			Bribery	(		0	-
Victims			Burglary Counterfeiting/Forgery	2		0	
Offense Re	ported	Cleared	Destruction/Damage/Vandalism			0	
Murder	0	0	Embezzlement	(	0	0	0
Aggravated Assault	0	0	Extortion/Blackmail	(		0	_
Simple Assault	3	2	False Pretenses		0	0	
Intimidation	1	0	Credit Card/ATM Fraud Impersonation	(		0	
Stalking	0	0	Welfare Fraud			0	-
Rape	0	0	Wire Fraud	(	0	0	0
Sodomy	0		Identity Theft			0	
Sexual Assault W/Object	0	ĭ	Hacking/Computer Invasion	(		0	_
Fondling	0	0	Motor Vehicle Theft Robbery			0	_
Incest	0	0	Stolen Property Offenses			0	
Statutory Rape	0	0	Pocket-picking	(	0	0	0
Kidnapping/Abduction	0		Purse-snatching	(		0	_
Total	4	2	Shoplifting Theft From Building	(	0 0	0	
		·	Theft From Coin Machine			0	
Group B Arrests			Theft From Motor Vehicle			0	
Offense	Adult	Juvenile	Theft of Motor Vehicle Parts	(	0		
Bad Checks	0	0	All Other Larceny	(	0	0	0
Curfew/Loitering/Vagrancy	0	0	Crimes Against Society				
Disorderly Conduct	0	0	Animal Cruelty	0	0	0	
DUI	10	0	Drug/Narcotic Violations	7		1	
Family-Non Violent	0	0	Drug Equipment Violations Betting/Wagering	/ 0	7 0	4	
Liquor Law Violations	5	2	Operating/Promoting Gambling	0	0	0	
Peeping Tom	0	0	Gambling Equipment Violations	0	0	0	0
Trespass	0	0	Sports Tampering	0		0	
All Other Offenses	1	0	Pornography/Obscene Material Prostitution	0	0	0	
Total Group B	16	2	Prostitution Prostitution Assisting/Promoting		0	0	
			Purchasing Prostitution	0	0	0	
			Weapon Law Violations	0	0	-	
			Total Group A Offenses	21	13	8	1

## **Stutsman County Sheriff's Office - 2018**

2018 Population Estimat	9	5,465		Offen	ses	Arre	ests
Offense Overview			Group A Offenses	Reported	Cleared	Adult	Juvenile
Offense Total		105	Crimes Against Persons				
Number Cleared		53	Murder	0	0	0	0
Percent Cleared		50.48 %	Negligent Manslaughter	1	1	1	0
			Kidnapping/Abduction Rape	0 1	0	0	0 0
Group A Crimes per 100 population	,000	1,921.3	Sodomy Sexual Assault W/Object	0	0	0	0
Arrest Overview			Fondling Incest	1 0	0	1 0	0
Total Arrests		75	Statutory Rape	0	0	0	0
Adult Arrests		73	Aggravated Assault	1	0	1	0
Juvenile Arrests		2	Simple Assault	19	8	5	1
Unknown Age		0	Intimidation Stalking	2 0	2	2 0	0 0
G		· ·	Commercial Sex Acts	0	0	0	0
Arrests per 100,000 popula	ation	1,372.4	Involuntary Servitude	0	0	0	0
			Crimes Against Property				
Average number offenses/	incident	1.22	Arson		0	0	0
Domestic Incident			Bribery			0	
Victims			Burglary	1:	1 3	2	0
Offense	Reported	Cleared	Counterfeiting/Forgery	:	ı o	0	0
Murder	0	0	Destruction/Damage/Vandalism	1:			
	0		Embezzlement				
Aggravated Assault	_	0 4	Extortion/Blackmail False Pretenses	(	0 0	0	
Simple Assault	6	4	Credit Card/ATM Fraud		0		
Intimidation	1	1	Impersonation	3			
Stalking	0	0	Welfare Fraud	(	0	0	0
Rape	0	0	Wire Fraud	(	1	0	
Sodomy	0	0	Identity Theft	(	1	0	
Sexual Assault W/Object	0	0	Hacking/Computer Invasion  Motor Vehicle Theft	,	0 0	0	
Fondling	0	0	Robbery				
Incest	0	0	Stolen Property Offenses	:	1 1	0	0
Statutory Rape	0	0	Pocket-picking	(	0	0	0
Kidnapping/Abduction	0	0	Purse-snatching	(	1	0	
Total	7	5	Shoplifting		1		
			Theft From Building Theft From Coin Machine		1 0	0	
Group B Arrests			Theft From Motor Vehicle		1 0		
Offense	Adult	Juvenile	Theft of Motor Vehicle Parts				
Bad Checks	0	0	All Other Larceny	14	1 3	8	0
Curfew/Loitering/Vagrancy	0	0	Crimes Against Society				
Disorderly Conduct	4	0	Animal Cruelty	0	0	0	0
DUI	8	0	Drug/Narcotic Violations	14	14	12	0
Family-Non Violent	1	0	Drug Equipment Violations	13	13	4	
Liquor Law Violations	0	0	Betting/Wagering	0		0	
Peeping Tom	0	0	Operating/Promoting Gambling	0		0	
. •	1	0	Gambling Equipment Violations Sports Tampering	0		-	
Trespass All Other Offenses	16	4	Pornography/Obscene Material	0		0	
	16	1	Prostitution	0		0	
Total Group B	30	1	Prostitution Assisting/Promoting	0		0	
			Purchasing Prostitution	0		0	
			Weapon Law Violations	1 <b>05</b>			
			Total Group A Offenses	105	53	43	1

### **Towner County Sheriff's Office - 2018**

2018 Population Estimate		2,230		Offen	ses	Arre	ests
Offense Overview			Group A Offenses	Reported	Cleared	Adult	Juvenile
Offense Total		103	Crimes Against Persons				
Number Cleared		70	Murder	0	0	0	0
Percent Cleared		67.96 %	Negligent Manslaughter	0	0	0	0
			Kidnapping/Abduction Rape	0 1	0	0	0 0
Group A Crimes per 100, population	000	4,618.8	Sodomy	0	0	0	0
population			Sexual Assault W/Object	0	0	0	0
Arrest Overview			Fondling Incest	1 0	0	0 0	0
Total Arrests		99	Statutory Rape	0	0	0	0
Adult Arrests		96	Aggravated Assault	1	0	0	0
Juvenile Arrests		3	Simple Assault	5	4	2	0
Unknown Age		0	Intimidation Stalking	0	0	0 0	0
		· ·	Commercial Sex Acts	0	0	0	0
Arrests per 100,000 popula	tion	4,439.5	Involuntary Servitude	0	0	0	0
			Crimes Against Property				
Average number offenses/i	ncident	1.34	Arson		0	0	0
Domestic Incident			Bribery	(	0	0	0
Victims			Burglary	6	5 2	1	. 0
Offense	Reported	Cleared	Counterfeiting/Forgery		1 0	0	
Murder	. 0	0	Destruction/Damage/Vandalism Embezzlement	3	0 0	0	
Aggravated Assault	1	0	Extortion/Blackmail		0 0	0	_
Simple Assault	2	2	False Pretenses		5 5	5	_
Intimidation	0	0	Credit Card/ATM Fraud	(	0	0	
Stalking	0	0	Impersonation	(	0	0	0
Rape	0	0	Welfare Fraud	(		0	_
Sodomy	0	0	Wire Fraud		0	0	_
,	0	0	Identity Theft Hacking/Computer Invasion		0 0	0	
Sexual Assault W/Object	0	0	Motor Vehicle Theft		7 1	1	
Fondling		0	Robbery	(	0	0	0
Incest	0	Ĭ	Stolen Property Offenses	2	2 1	1	. 0
Statutory Rape	0	0	Pocket-picking		0	0	
Kidnapping/Abduction	0	0	Purse-snatching		0 0	0	_
Total	3	2	Shoplifting Theft From Building		3 0	0	_
			Theft From Coin Machine		0	0	
Group B Arrests			Theft From Motor Vehicle	:	1 0	0	0
Offense	Adult	Juvenile	Theft of Motor Vehicle Parts		0	0	
Bad Checks	0	0	All Other Larceny	8	3 0	0	0
Curfew/Loitering/Vagrancy	0	0	Crimes Against Society				
Disorderly Conduct	5	0	Animal Cruelty	0		C	
DUI	20	0	Drug/Narcotic Violations	28		34	
Family-Non Violent	0	0	Drug Equipment Violations Betting/Wagering	28		13 0	
Liquor Law Violations	7	3	Operating/Promoting Gambling				
Peeping Tom	0	0	Gambling Equipment Violations	0		C	
Trespass	1	0	Sports Tampering	0	0	C	
All Other Offenses	5	0	Pornography/Obscene Material	0		C	
Total Group B	38	3	Prostitution	0		0	
			Prostitution Assisting/Promoting Purchasing Prostitution	0		0	
			Weapon Law Violations	2		1	. 0
			Total Group A Offenses	103		58	

# **Traill County Sheriff's Office - 2018**

2018 Population Estimat	е	7,910		Offer	ses	Arre	ests
Offense Overview			Group A Offenses	Reported	Cleared	Adult	Juvenile
Offense Total		269	Crimes Against Persons				
Number Cleared		87	Murder	0	0	0	0
Percent Cleared		32.34 %	Negligent Manslaughter	0	0	0	0
i ercent Oleareu		32.34 /0	Kidnapping/Abduction Rape	0	0	0	0 0
Group A Crimes per 100	,000	3,400.8	Sodomy	0	0	0	0
population			Sexual Assault W/Object	1	0	0	0
Arrest Overview			Fondling	6	0	0	0
Total Arrests		135	Incest	0	0	0	0
			Statutory Rape Aggravated Assault	0 2	0	0	0 0
Adult Arrests		125	Simple Assault	35	14	12	0
Juvenile Arrests		10	Intimidation	7	0	0	0
Unknown Age		0	Stalking	2	0	0	0
Arresta par 100 000 papul	ation	1,706.7	Commercial Sex Acts	0	0	0	0
Arrests per 100,000 popula	allon	1,706.7	Involuntary Servitude	0	0	0	0
Average number offenses/	incident	1.33	Crimes Against Property				
_			Arson		1 1	0	
Domestic Incident			Bribery		0		
Victims			Burglary Counterfeiting/Forgery	2:	3 0	2 0	
Offense	Reported	Cleared	Destruction/Damage/Vandalism	2:		1	
Murder	0	0	Embezzlement		0	0	0
Aggravated Assault	0	0	Extortion/Blackmail	(	0	0	
Simple Assault	30	14	False Pretenses		0		
Intimidation	1	0	Credit Card/ATM Fraud Impersonation		0 0		
Stalking	0	0	Welfare Fraud		0 0	0	
Rape	0	0	Wire Fraud		1 0		
Sodomy	0	0	Identity Theft		ı o	0	0
Sexual Assault W/Object	0	0	Hacking/Computer Invasion		0	0	· ·
Fondling	5	0	Motor Vehicle Theft	1		1	
Incest	0	0	Robbery Stolen Property Offenses		1 0 3 3	0 2	
Statutory Rape	0	0	Pocket-picking		0	0	
Kidnapping/Abduction	0	0	Purse-snatching		0	0	
Total	36	14	Shoplifting		ı o	0	0
			Theft From Building		9 0		
Group B Arrests			Theft From Coin Machine		0		
Offense	Adult	Juvenile	Theft From Motor Vehicle Theft of Motor Vehicle Parts		0		
Bad Checks	0	0	All Other Larceny	2			
		0	Crimes Against Society				
Curfew/Loitering/Vagrancy Disorderly Conduct	2	0	Animal Cruelty	1	0	0	0
DUI	40	0	Drug/Narcotic Violations	35			
	40	4	Drug Equipment Violations	42			
Family-Non Violent		1	Betting/Wagering	C		0	
Liquor Law Violations	11	6	Operating/Promoting Gambling	0		0	
Peeping Tom	0	0	Gambling Equipment Violations Sports Tampering	C		0	
Trespass		0	Pornography/Obscene Material	1		0	
All Other Offenses	8	0	Prostitution	C		0	
Total Group B	62	7	Prostitution Assisting/Promoting	C	0	0	0
			Purchasing Prostitution	O.	1	0	
			Weapon Law Violations	3		2	0
			Total Group A Offenses	269	87	63	3

## Walsh County Sheriff's Office - 2018

Offense Total	2018 Population Estimate	9	6,481		Offen	ises	Arre	ests
Murder   Cleared   8   Number Cleared   8   Number Cleared   8   Number Cleared   8   Number Cleared   32.14   Number Cleared   Num	Offense Overview			Group A Offenses	Reported	Cleared	Adult	Juvenile
Number Cleared   9	Offense Total		252	Crimes Against Persons				
Percent Cleared	Number Cleared		81			0	0	0
Rape			32 1/1 %					0
Section   Sect	i elcelli Clealed							-
Arrest Overview		,000	3,888.3					0
Total Arrests	population			Sexual Assault W/Object	0	0	0	0
Adult Arrests	Arrest Overview			=				0
Adult Arrests 125 Aggravated Assault 9 6 5 5 0 0 0 0 0 0 0 0 0 0 0 0 0 0 0 0 0	Total Arrests		143		-			
Juvenile Arrests	Adult Arrests		125					0
Dinknown Age				Simple Assault	21	6	4	1
Arrests per 100,000 population			_				_	0
Arrests per 100,000 population   2,206.4   Average number offenses/incident   1.22   Arson   2   0   0   0   0   0   0   0   0   0	Unknown Age		U	<u> </u>				_
Average number offenses/incident	Arrests per 100,000 popula	ation	2,206.4					-
Arson				•	-			
Domestic Incident Victims   Siribery   Domestic Incident Victims   Siribery   Differse   Reported   Cleared   Cleared   Counterfeiting/Forgery   Destruction/Damage/Vandalism   26	Average number offenses/	incident	1.22			2 0	0	0
Victims         Burglary         23         3         3         0           Offense         Reported         Cleared         Cunterfeiting/Forgery         5         0         0         0           Murder         0	Domostic Incident							1
Definition   Cleared   C	Victims			Burglary	23	3	3	0
Murder	Offense	Reported	Cleared					
Aggravated Assault 7 5 5   Extortion/Blackmail 0 0 0 0 0 0 0 0   O   O   O   O   O   O	Murder		0	. • .				
Simple Assault	Aggravated Assault		5					1
Intimidation		10		•				1
Stalking	Intimidation	1	1	Credit Card/ATM Fraud	:	2 0	0	0
Rape	Stalking	0	0	l '				
Sodomy	ŭ	1	0					1
Sexual Assault W/Object         0         0         Hacking/Computer Invasion         0	Sodomy	0						1
Motor Vehicle Theft   16	Sexual Assault W/Object	0	0	1	(			
Robbery   Stolen Property Offenses   6	Fondling	2	1		16	5 1		
Statutory Rape         0         0         Pocket-picking         0         0         0         0           Kidnapping/Abduction         1         1         1         1         1         1         1         1         1         1         1         1         1         1         0<	Incest	0	0	*				
Note   Contempt   Co	Statutory Rape	0	0					1
Shoplifting   Company		1	1				1	
Theft From Coin Machine	Total	22	12			2 1	0	0
Group B Arrests         Adult Juvenile         Theft From Motor Vehicle         2         0         0         0           Bad Checks         0								
Offense         Adult         Juvenile         Theft of Motor Vehicle Parts         2         0         0         0           Bad Checks         0	Group B Arrests							
All Other Larceny	Offense	Adult	Juvenile					
Curfew/Loitering/Vagrancy         0         Crimes Against Society           Disorderly Conduct         0         3           DUI         40         2           Family-Non Violent         0         0           Liquor Law Violations         26         9           Peeping Tom         0         0           Trespass         1         0           All Other Offenses         6         1           Total Group B         73         15    Crimes Against Society  Animal Cruelty  0         0		0						
Disorderly Conduct   0   3   Animal Cruelty   0   0   0   0   0   0   0   0   0			-	Crimes Against Society				
DUI 40 2 Family-Non Violent 0 0 Liquor Law Violations 26 9 Peeping Tom 0 0 Trespass 1 0 All Other Offenses 6 1 Total Group B 73 15  Drug/Narcotic Violations 27 26 26 0 Drug Equipment Violations 30 24 7 1 Betting/Wagering 0 0 0 0 0 Operating/Promoting Gambling 0 0 0 0 0 Operating/Promoting 0 0 0 0 0 0 0 0 Operating/Promoting 0 0 0 0 0 0 0 0 Operating/Promoting 0 0 0 0 0 0 0 0 0 0 0 0 0 0 0 0 0 0 0			-	Animal Cruelty	0	0	C	0
Family-Non Violent         0         0         0         0         1	DUI		2					
Liquor Law Violations       26       9         Peeping Tom       0       0         Trespass       1       0         All Other Offenses       6       1         Total Group B       73       15         Descripting/Promoting Gambling       0       0       0       0         Operating/Promoting Gambling       0       0       0       0         Sports Tampering       0       0       0       0         Pornography/Obscene Material       1       0       0       0         Prostitution       0       0       0       0         Portitution Assisting/Promoting       0       0       0       0         Purchasing Prostitution       0       0       0       0         Weapon Law Violations       4       3       1       1			0					
Peeping Tom	-							
Trespass         1         0         Sports Tampering         0         0         0         0         0           All Other Offenses         6         1         Pornography/Obscene Material         1         0         0         0         0           Total Group B         73         15         Prostitution Prostitution         0         0         0         0         0           Prostitution Assisting/Promoting Prostitution         0         0         0         0         0           Purchasing Prostitution         0         0         0         0         0           Weapon Law Violations         4         3         1         1	Peeping Tom						1	-
All Other Offenses 6 1  Total Group B 73 15  Pornography/Obscene Material 1 0 0 0 0  Prostitution 0 0 0 0 0  Prostitution Assisting/Promoting 0 0 0 0 0  Purchasing Prostitution 0 0 0 0 0  Weapon Law Violations 4 3 1 1	Trespass	1	0				1	1
Total Group B         73         15         Prostitution Prostitution Assisting/Promoting         0	All Other Offenses	6	1		1			
Purchasing Prostitution Assisting/Promoting 0 0 0 0 0 0 0 0 0 0 0 0 0 0 0 0 0 0 0			15					
Weapon Law Violations 4 3 1 1		.0	.0					
				Total Group A Offenses				

### **Ward County Sheriff's Office - 2018**

2018 Population Estimate	9	16,167		Offen	ses	Arre	ests
Offense Overview			Group A Offenses	Reported	Cleared	Adult	Juvenile
Offense Total		675	Crimes Against Persons				
Number Cleared		334	Murder	0	0	0	0
Percent Cleared		49.48 %	Negligent Manslaughter	0	0	0	0
		Kidnapping/Abduction Rape	1 1	1	0	0	
Group A Crimes per 100 population	,000	4,175.2	Sodomy Sexual Assault W/Object	0	0	0	0
Arrest Overview			Fondling Incest	9	3	0	1 0
Total Arrests		417	Statutory Rape	3	1	0	1
Adult Arrests		309	Aggravated Assault	28	20		3
Juvenile Arrests		108	Simple Assault	111	87	25	30
Unknown Age		0	Intimidation Stalking	12 3	11 1	3 1	1 0
G		· ·	Commercial Sex Acts	0	0	0	0
Arrests per 100,000 popula	ation	2,579.3	Involuntary Servitude	0	0	0	0
			Crimes Against Property				
Average number offenses/	incident	1.34	Arson	2	2 1	1	0
Domestic Incident			Bribery			0	0
Victims			Burglary	70	10	4	1
Offense	Reported	Cleared	Counterfeiting/Forgery	10	2	2	0
Murder	0	0	Destruction/Damage/Vandalism	61		0	
			Embezzlement	2			0
Aggravated Assault	8	6 26	Extortion/Blackmail False Pretenses	11		0 1	0
Simple Assault	37	20	Credit Card/ATM Fraud			0	
Intimidation	4	4	Impersonation	15		0	0
Stalking	3	1	Welfare Fraud	(	0	0	0
Rape	1	0	Wire Fraud	2		0	0
Sodomy	0	0	Identity Theft	(		0	0
Sexual Assault W/Object	0	0	Hacking/Computer Invasion  Motor Vehicle Theft	59		0 4	0 1
Fondling	5	3	Robbery	2		1	0
Incest	0	0	Stolen Property Offenses	28		9	0
Statutory Rape	2	0	Pocket-picking	(	0	0	0
Kidnapping/Abduction	0		Purse-snatching	(		0	0
Total	60	40	Shoplifting			0	0
			Theft From Building Theft From Coin Machine	(		0	0
Group B Arrests			Theft From Motor Vehicle	18			0
Offense	Adult	Juvenile	Theft of Motor Vehicle Parts	(			
Bad Checks	0	0	All Other Larceny	61	9	8	1
Curfew/Loitering/Vagrancy		0	Crimes Against Society				
Disorderly Conduct	4	6	Animal Cruelty	1	0	0	0
DUI	70	1	Drug/Narcotic Violations	80		1	
Family-Non Violent	0	0	Drug Equipment Violations	70		22	
Liquor Law Violations	32	7	Betting/Wagering	0	0	0	
Peeping Tom	0	0	Operating/Promoting Gambling Gambling Equipment Violations	0 0	0	0	
Trespass	9	0	Sports Tampering	0			1 1
All Other Offenses	43	38	Pornography/Obscene Material	1	1	1	l I
			Prostitution	0	0	0	0
Total Group B	158	52	Prostitution Assisting/Promoting	0	0	0	
			Purchasing Prostitution	0	0	0	
			Weapon Law Violations	6 <b>75</b>		4 151	5 <b>6</b>
			Total Group A Offenses	6/5	334	151	26

### Wells County Sheriff's Office - 2018

2018 Population Estimate	е	1,790		Offer	ises	Arre	ests
Offense Overview			Group A Offenses	Reported	Cleared	Adult	Juvenile
Offense Total		54	Crimes Against Persons				
Number Cleared		19	Murder	0	0	0	0
Percent Cleared		35.19 %	Negligent Manslaughter	0	0	0	0
i ercent Oleared			Kidnapping/Abduction Rape	0 1	0	0	0 0
Group A Crimes per 100	,000	3,016.8	Sodomy	0	0	0	0
population			Sexual Assault W/Object	0	0	0	0
Arrest Overview			Fondling	0	0	0	0
Total Arrests		20	Incest Statutory Rape	0 1	0 0	0 0	0 0
Adult Arrests		20	Aggravated Assault	0	0	0	0
			Simple Assault	2	1	1	0
Juvenile Arrests		0	Intimidation	1	1	1	0
Unknown Age		0	Stalking	1	0	0	0
Arrests per 100,000 popula	ation	1,117.3	Commercial Sex Acts	0	0	0	0 0
Allosto per 100,000 popul	20011	1,117.0	Involuntary Servitude Crimes Against Property	U	U	U	U
Average number offenses/	incident	1.50			2 2		
			Arson Bribery		0 0	0	
Domestic Incident Victims			Burglary		5 1	1	
Offense	Reported	Cleared	Counterfeiting/Forgery		0	0	0
			Destruction/Damage/Vandalism	!	5 0	0	
Murder	0	0	Embezzlement			0	
Aggravated Assault	0	0	Extortion/Blackmail False Pretenses		0 0	0	
Simple Assault	2	1	Credit Card/ATM Fraud		1 0	0	
Intimidation	1	1	Impersonation		0	0	
Stalking	0	0	Welfare Fraud	(	0	0	0
Rape	0	0	Wire Fraud		0	0	
Sodomy	0	0	Identity Theft Hacking/Computer Invasion		0	0	
Sexual Assault W/Object	0	0	Motor Vehicle Theft		1 0	0	
Fondling	0	Ĭ	Robbery	:	1 0	0	0
Incest	0	0	Stolen Property Offenses		2 1	1	
Statutory Rape	0	0	Pocket-picking		0	0	
Kidnapping/Abduction	0	0	Purse-snatching Shoplifting		0 0	0	
Total	3	2	Theft From Building		2 0	0	
Croup B Arrects			Theft From Coin Machine		0	0	0
Group B Arrests			Theft From Motor Vehicle	(	0	0	0
Offense	Adult	Juvenile	Theft of Motor Vehicle Parts		0	0	
Bad Checks	0	0	All Other Larceny Crimes Against Society		3 0	0	U
Curfew/Loitering/Vagrancy		0				l a	
Disorderly Conduct	1	0	Animal Cruelty Drug/Narcotic Violations	9	1	C 5	
DUI	6	0	Drug Equipment Violations	9		2	
Family-Non Violent	2	0	Betting/Wagering	0		d	
Liquor Law Violations	0	0	Operating/Promoting Gambling	0		C	
Peeping Tom	0	0	Gambling Equipment Violations	0		C	
Trespass	0	0	Sports Tampering Pornography/Obscene Material	0		0	
All Other Offenses	0	0	Prostitution				
Total Group B	9	0	Prostitution Assisting/Promoting	0		C	1
			Purchasing Prostitution	0	0	C	0
			Weapon Law Violations	1		C	
			Total Group A Offenses	54	19	11	0

### Williams County Sheriff's Office - 2018

2018 Population Estimate	е	5,164		Offen	ses	Arre	ests
Offense Overview			Group A Offenses	Reported	Cleared	Adult	Juvenile
Offense Total		363	Crimes Against Persons				
Number Cleared		145	Murder	0	0	0	0
Percent Cleared		39.94 %	Negligent Manslaughter	0	0	0	0
			Kidnapping/Abduction Rape	1 1	1	1 1	0
Group A Crimes per 100 population	,000	7,029.4	Sodomy Sexual Assault W/Object	0	0	0	0
Arrest Overview			Fondling Incest	10 0	2	0	0
Total Arrests		292	Statutory Rape	1	0	0	0
Adult Arrests		251	Aggravated Assault	15	12	8	0
Juvenile Arrests		41	Simple Assault	32	25	24	0
Unknown Age		0	Intimidation	13	11	5	0
Olikilowii Age		U	Stalking Commercial Sex Acts	0 0	0	0	0
Arrests per 100,000 popula	ation	5,654.5		0	0	0	0
			Crimes Against Property	-			
Average number offenses/	incident	1.18	Arson	(	0	0	0
Demonstration of the st			Bribery				
Domestic Incident Victims			Burglary	24			-
Offense	Reported	Cleared	Counterfeiting/Forgery	2	2 1	1	. 0
Murder	0		Destruction/Damage/Vandalism	44		6	
		0	Embezzlement			0	_
Aggravated Assault	5	5	Extortion/Blackmail False Pretenses	(		-	-
Simple Assault	21	17	Credit Card/ATM Fraud	3		0	1
Intimidation	3	3	Impersonation	13		0	-
Stalking	0	0	Welfare Fraud	(	0	0	0
Rape	0	0	Wire Fraud	1	ı o	0	0
Sodomy	0	0	,	(			1
Sexual Assault W/Object	0	0		(		-	_
Fondling	1	0	Motor Vehicle Theft Robbery	14		1 0	_
Incest	0	0	Stolen Property Offenses			2	
Statutory Rape	0	0	Pocket-picking				_
Kidnapping/Abduction	1	1	Purse-snatching	(	0	0	0
Total	31	26	Shoplifting	(	0	0	0
			Theft From Building	3			
Group B Arrests			Theft From Coin Machine	(			
Offense	Adult	Juvenile	Theft From Motor Vehicle Theft of Motor Vehicle Parts	12			
Bad Checks	0	0	All Other Larceny	87			
Curfew/Loitering/Vagrancy		0	Crimes Against Society				
	3	3	Animal Cruelty	4	0	C	0
Disorderly Conduct		ა 0	Drug/Narcotic Violations	39			
DUI Family Nan Violant	64	Ĭ	Drug Equipment Violations	31		18	
Family-Non Violent	2	0	Betting/Wagering	0		C	
Liquor Law Violations	43	27	Operating/Promoting Gambling	0		C	
Peeping Tom	0	0	Gambling Equipment Violations Sports Tampering	0			
Trespass	4	0	Pornography/Obscene Material	0			
All Other Offenses	28	1	Prostitution	0		0	_
Total Group B	144	31	Prostitution Assisting/Promoting	0	0	C	0
			Purchasing Prostitution	0	0	C	0
			Weapon Law Violations	3	2	1	. 0
			Total Group A Offenses	363	145	107	10

REPORTING POLICE DEPARTM	ENTS

#### <u>Arnegard Police Department – 2018</u>

2018 Population Estimate		158		Offen	ses	Arre	ests
Offense Overview			Group A Offenses	Reported	Cleared	Adult	Juvenile
Offense Total		19	Crimes Against Persons				
Number Cleared		19	Murder	0	0	0	0
Percent Cleared		100.00 %	Negligent Manslaughter	0	0	0	0
reiteili Glealeu		100.00 /6	Kidnapping/Abduction Rape	0 0	0	0 0	0
Group A Crimes per 100,0 population	000	12,025.3	Sodomy	0	0	0	0
			Sexual Assault W/Object	0	0	0	0
Arrest Overview			Fondling Incest	0 0	0	0 0	0
Total Arrests		22	Statutory Rape	0	0	0	0
Adult Arrests		21	Aggravated Assault	0	0	0	0
Juvenile Arrests		1	Simple Assault Intimidation	1 0	1	1 0	0
Unknown Age		0	Stalking	0	0	0	0
-			Commercial Sex Acts	0	0	0	0
Arrests per 100,000 popular	tion	13,924.1	Involuntary Servitude	0	0	0	0
Average number offenses/ii	ncident	1.58	Crimes Against Property				
Average number offenses/ii	icident	1.50	Arson	(		0	1
Domestic Incident			Bribery	(		0	1
Victims			Burglary Counterfeiting/Forgery			0	
Offense	Reported	Cleared	Destruction/Damage/Vandalism			0	
Murder	0	0	Embezzlement	(	0	0	0
Aggravated Assault	0	0	Extortion/Blackmail	(		0	
Simple Assault	1	1	False Pretenses	(		0	
Intimidation	0	0	Credit Card/ATM Fraud Impersonation	(		0	
Stalking	0	0	Welfare Fraud			0	1
Rape	0	0	Wire Fraud	(	0	0	0
Sodomy	0	0	Identity Theft	:		1	0
Sexual Assault W/Object	0	0	Hacking/Computer Invasion	(		0	-
Fondling	0	0	Motor Vehicle Theft Robbery			0	
Incest	0	0	Stolen Property Offenses		1	0	
Statutory Rape	0	0	Pocket-picking	(	0	0	0
Kidnapping/Abduction	0	0	Purse-snatching	(		0	1
Total	1	1	Shoplifting Theft From Building			0	1
			Theft From Coin Machine			0	
Group B Arrests			Theft From Motor Vehicle	(	0	0	
Offense	Adult	Juvenile	Theft of Motor Vehicle Parts	(	0		
Bad Checks	0	0	All Other Larceny	(	0	0	0
Curfew/Loitering/Vagrancy	0	0	Crimes Against Society				
Disorderly Conduct	0	0	Animal Cruelty	0	0	0	
DUI	3	0	Drug/Narcotic Violations	8		5	
Family-Non Violent	0	0	Drug Equipment Violations Betting/Wagering	6	6 0	6	
Liquor Law Violations	0	0	Operating/Promoting Gambling	0	0	0	
Peeping Tom	0	0	Gambling Equipment Violations	0	0	0	0
Trespass	1	0	Sports Tampering	0		0	
All Other Offenses	3	0	Pornography/Obscene Material Prostitution	0	0	0	0
Total Group B	7	0	Prostitution Prostitution Assisting/Promoting	0	0	0	_
			Purchasing Prostitution	0	0	0	_
			Weapon Law Violations	2	2	1	-
			Total Group A Offenses	19	19	14	1

# **Belfield Police Department – 2018**

Offense Overview Offense Total Number Cleared Percent Cleared		45 16	Group A Offenses Crimes Against Persons	Reported	Cleared	Adult	Juvenile
Number Cleared			Crimes Against Persons				
		16					
			Murder	0	0	0	0
i dicelli Cicaleu		35.56 %	Negligent Manslaughter	0	0	0	0
			Kidnapping/Abduction Rape	0 0	0	0 0	0
Group A Crimes per 100,00 population	00	4,473.2	Sodomy	0	0	0	0
population			Sexual Assault W/Object	0	0	0	0
Arrest Overview			Fondling	0	0	0	0
Total Arrests		20	Incest Statutory Rape	0 0	0 0	0 0	0
Adult Arrests		20	Aggravated Assault	0	0	0	0
Juvenile Arrests		0	Simple Assault	5	2	1	0
Unknown Age		0	Intimidation	8	8	3	0
Officiowit Age		O	Stalking Commercial Sex Acts	0 0	0	0 0	0
Arrests per 100,000 population	n	1,988.1	Involuntary Servitude	0	0	0	0
			Crimes Against Property				
Average number offenses/inc	ident	1.29	Arson	(	0	0	0
Domestic Incident			Bribery		0	0	
Victims			Burglary	2	0	0	0
Offense Re	eported	Cleared	Counterfeiting/Forgery	(		0	-
Murder	0	0	Destruction/Damage/Vandalism	8		0	
Aggravated Assault	0	0	Embezzlement Extortion/Blackmail	(	0 0	0	
Simple Assault	3	1	False Pretenses		1 0	0	
Intimidation	0		Credit Card/ATM Fraud	(		0	
Stalking	0	0	Impersonation	(	0	0	
Rape	0	0	Welfare Fraud	(	1	0	
Sodomy	0	0	Wire Fraud Identity Theft		0 L 0	0	
Sexual Assault W/Object	0	0	Hacking/Computer Invasion		0 0	0	
Fondling	0	0	Motor Vehicle Theft		0	0	-
Incest	0	0	Robbery	(	0	0	0
Statutory Rape	0	0	Stolen Property Offenses	(		0	
Kidnapping/Abduction	0	0	Pocket-picking Purse-snatching	(	0 0	0	
Total	3	1	Shoplifting		1	0	
Total	3	'	Theft From Building		0	0	
Group B Arrests			Theft From Coin Machine	(	0	0	0
Offense	Adult	Juvenile	Theft From Motor Vehicle		0	0	
			Theft of Motor Vehicle Parts All Other Larceny	(	0	0	
Bad Checks	0	0	Crimes Against Society			J	J
Curfew/Loitering/Vagrancy	0	0	Animal Cruelty	2	0	0	
Disorderly Conduct	1	0	Drug/Narcotic Violations	3 2		3	
DUI	2	0	Drug Equipment Violations	3		3	
Family-Non Violent	0	0	Betting/Wagering	0	0	0	0
Liquor Law Violations	0	0	Operating/Promoting Gambling	0		0	
Peeping Tom	0	0	Gambling Equipment Violations	0		0	
Trespass	1	0	Sports Tampering Pornography/Obscene Material	0		0	
All Other Offenses	5	0	Prostitution	0		0	
Total Group B	9	0	Prostitution Assisting/Promoting	0	0	0	О
			Purchasing Prostitution	0		0	
			Weapon Law Violations	1	1	1	
			Total Group A Offenses	45	16	11	0

#### **Berthold Police Department – 2018**

2018 Population Estimate	9	503		Offen	ses	Arre	ests
Offense Overview			Group A Offenses	Reported	Cleared	Adult	Juvenile
Offense Total		109	Crimes Against Persons				
Number Cleared		107	Murder	0	0	0	0
Percent Cleared		98.17 %	Negligent Manslaughter	0	0	0	0
r ercent Oleared		30.17 /0	Kidnapping/Abduction Rape	0 0	0	0	0
Group A Crimes per 100 population	,000	21,670.0	Sodomy Sexual Assault W/Object	0	0	0	0
Arrest Overview			Fondling Incest	0	0	0	0 0
Total Arrests		81	Statutory Rape	0	0	0	0
Adult Arrests		81	Aggravated Assault	3	3	2	0
Juvenile Arrests		0	Simple Assault	1	1	0	0
Unknown Age		0	Intimidation Stalking	0 0	0	0	0 0
G		· ·	Commercial Sex Acts	0	0	0	0
Arrests per 100,000 popula	ation	16,103.4	Involuntary Servitude	0	0	0	0
			Crimes Against Property				
Average number offenses/	incident	1.85	Arson	(	0	0	0
Domestic Incident			Bribery			0	1
Victims			Burglary	(	0	0	0
Offense	Reported	Cleared	Counterfeiting/Forgery	(	0	0	0
Murder	0	0	Destruction/Damage/Vandalism	(			0
	2		Embezzlement	(			0
Aggravated Assault		2 0	Extortion/Blackmail False Pretenses	(	1	0	0
Simple Assault	0	0	Credit Card/ATM Fraud				
Intimidation	0	0	Impersonation	(			0
Stalking	0	0	Welfare Fraud	(	0	0	0
Rape	0	0	Wire Fraud	(	1	0	0
Sodomy	0		Identity Theft	(	1		
Sexual Assault W/Object	0	0	Hacking/Computer Invasion  Motor Vehicle Theft			0	0
Fondling	0	0	Robbery				0
Incest	0	0	Stolen Property Offenses	1		0	0
Statutory Rape	0	0	Pocket-picking	(	0	0	0
Kidnapping/Abduction	0	0	Purse-snatching	(		0	0
Total	2	2	Shoplifting		1		0
			Theft From Building Theft From Coin Machine	4	1 0	1 0	0
Group B Arrests			Theft From Motor Vehicle		1		
Offense	Adult	Juvenile	Theft of Motor Vehicle Parts				l I
Bad Checks	0	0	All Other Larceny	(	0	0	0
Curfew/Loitering/Vagrancy	0	0	Crimes Against Society				
Disorderly Conduct	4	0	Animal Cruelty	2	2	3	0
DUI	4	n	Drug/Narcotic Violations	46			
Family-Non Violent	0	0	Drug Equipment Violations	43		4	
Liquor Law Violations	0	0	Betting/Wagering	0	0	0	
Peeping Tom	0	0	Operating/Promoting Gambling	0 0	0	0	1 1
, ,	2	0	Gambling Equipment Violations Sports Tampering	0		-	1 1
Trespass All Other Offenses	0	0	Pornography/Obscene Material	0	0	0	
			Prostitution	0	0	0	l I
Total Group B	10	0	Prostitution Assisting/Promoting	0	0	0	0
			Purchasing Prostitution	0	0	0	1 1
			Weapon Law Violations	400			
			Total Group A Offenses	109	107	71	0

## **Beulah Police Department – 2018**

Offense Overview							ests
J TOI TIGHT			Group A Offenses	Reported	Cleared	Adult	Juvenile
Offense Total		79	Crimes Against Persons				
Number Cleared		58	Murder	0	0	0	0
Percent Cleared		73.42 %	Negligent Manslaughter	0	0	1	0
			Kidnapping/Abduction Rape	0 0	0	0	0
Group A Crimes per 100, population	000	2,402.7	Sodomy	0	0	0	0
population			Sexual Assault W/Object	0	0	0	0
Arrest Overview			Fondling	0	0	1	0
Total Arrests		80	Incest Statutory Rape	0 1	0	0	0 1
Adult Arrests		65	Aggravated Assault	1	1	1	1
Juvenile Arrests		15	Simple Assault	7	3	2	0
Unknown Age		0	Intimidation	9	8	1	0
Officiowit Age		U	Stalking Commercial Sex Acts	0 0	0	0	0 0
Arrests per 100,000 popula	ation	2,433.1	Involuntary Servitude	0	0	0	0
			Crimes Against Property				
Average number offenses/i	incident	1.88	Arson	(	0	0	0
Domestic Incident			Bribery	(			
Victims			Burglary	(	0	0	
Offense	Reported	Cleared	Counterfeiting/Forgery	1		0	
Murder	0	0	Destruction/Damage/Vandalism Embezzlement	4	1 -	1 0	
Aggravated Assault	0	0	Extortion/Blackmail			0	
Simple Assault	2	1	False Pretenses	1	. 1	0	0
Intimidation	8	8	Credit Card/ATM Fraud	1	·   · · ·	0	· ·
Stalking	0	0	Impersonation	(		0	
Rape	0	0	Welfare Fraud Wire Fraud	(		0	
Sodomy	0	0	Identity Theft			0	
Sexual Assault W/Object	0	0	Hacking/Computer Invasion	(	0	0	0
Fondling	0	0	Motor Vehicle Theft	(		0	
Incest	0	0	Robbery Stolen Property Offenses	1		0	
Statutory Rape	0	0	Pocket-picking	. (		0	
Kidnapping/Abduction	0	0	Purse-snatching	(	0	0	0
Total	10	9	Shoplifting	2	2 1	1	0
			Theft From Building	2	0	0	0
Group B Arrests			Theft From Coin Machine Theft From Motor Vehicle	(	0 1	0	
Offense	Adult	Juvenile	Theft of Motor Vehicle Parts	(	1 -	0	
Bad Checks	0	0	All Other Larceny	3	0	0	0
Curfew/Loitering/Vagrancy	0	0	Crimes Against Society				
Disorderly Conduct	0	0	Animal Cruelty	0	0	0	0
DUI	15	0	Drug/Narcotic Violations	22		21	
Family-Non Violent	2	4	Drug Equipment Violations	20			
Liquor Law Violations	12	6	Betting/Wagering Operating/Promoting Gambling	0		0	
Peeping Tom	0	0	Gambling Equipment Violations	0	0	0	
Trespass	0	3	Sports Tampering	0		0	
All Other Offenses	5	0	Pornography/Obscene Material	0	0	0	1
Total Group B	34	13	Prostitution	0			
			Prostitution Assisting/Promoting Purchasing Prostitution	0	0	0	
			Weapon Law Violations	2	1	1	0
			Total Group A Offenses	79	58	31	2

#### **Bismarck Police Department – 2018**

2018 Population Estimate	е	74,644		Offen	ises	Arre	ests
Offense Overview			Group A Offenses	Reported	Cleared	Adult	Juvenile
Offense Total		6,980	Crimes Against Persons				
Number Cleared		3,879	Murder	2	2	2	0
Percent Cleared		55.57 %	Negligent Manslaughter	0	0	0	0
			Kidnapping/Abduction Rape	15 39	10 17	0 4	1 0
Group A Crimes per 100 population	,000	9,351.1	Sodomy	6	4	0	2
Arrest Overview			Sexual Assault W/Object Fondling	1 57	1 19	0 4	1 5
Total Arrests		4,766	Incest Statutory Rape	3 10	2 5	0 7	1 0
Adult Arrests		4,173	Aggravated Assault	152	100	, 66	5
Juvenile Arrests		593	Simple Assault	875	584	278	60
			Intimidation	203	129	51	17
Unknown Age		0	Stalking	28	6	0	0
Arrests per 100,000 popula	ation	6,385.0	Commercial Sex Acts Involuntary Servitude	0	0	0 0	0 0
7.1100.to por 100,000 populi	20011	0,000.0	Crimes Against Property	U	U	U	U
Average number offenses/	incident	1.27					
			Arson	3		3	
Domestic Incident			Bribery Burglary	264		20	
Victims			Counterfeiting/Forgery	148		30	
Offense	Reported	Cleared	Destruction/Damage/Vandalism	581		64	
Murder	1	1	Embezzlement	33	3 20	14	. 0
Aggravated Assault	82	58	Extortion/Blackmail	12		0	
Simple Assault	515	357	False Pretenses	204		66	
Intimidation	34	24	Credit Card/ATM Fraud Impersonation	78		3	
Stalking	18	5	Welfare Fraud	27		0	
Rape	9	4	Wire Fraud	5		0	
Sodomy	4	3	Identity Theft	115	10	6	0
Sexual Assault W/Object	1	1	Hacking/Computer Invasion	1	L 0	0	0
Fondling	13	6	Motor Vehicle Theft	223		31	
Incest	3	2	Robbery Stalan Branarty Offenses	94		9 45	
Statutory Rape	4	2	Stolen Property Offenses Pocket-picking	92		43	
Kidnapping/Abduction	9	8	Purse-snatching		2 0	0	
Total	693	471	Shoplifting	631	L 457	468	39
			Theft From Building	335	87	44	. 8
Group B Arrests			Theft From Coin Machine	6		0	
Offense	Adult	Juvenile	Theft From Motor Vehicle	205			
			Theft of Motor Vehicle Parts All Other Larceny	55 379		0 57	
Bad Checks	1	0	Crimes Against Society	575	02	3,	_
Curfew/Loitering/Vagrancy		22		44	7	1	
Disorderly Conduct	154	92	Animal Cruelty Drug/Narcotic Violations	11 1,104		1 880	
DUI	335	0	Drug Equipment Violations	924		224	
Family-Non Violent	19	0	Betting/Wagering	0		C	
Liquor Law Violations	168	24	Operating/Promoting Gambling	0	0	C	0
Peeping Tom	0	0	Gambling Equipment Violations	0		C	
Trespass	237	3	Sports Tampering	0		0	
All Other Offenses	785	177	Pornography/Obscene Material Prostitution	23	8 0	3 7	
Total Group B	1,703	318	Prostitution Prostitution Assisting/Promoting	0	0	1	
			Purchasing Prostitution	7	5	1	
			Weapon Law Violations	95			
			Total Group A Offenses	6,980	3,879	2,470	275

## Bismarck State College – 2018

Number Cleared	2018 Population Estimate	e	N/A		Offer	ses	Arre	ests
Number Cleared	Offense Overview			Group A Offenses	Reported	Cleared	Adult	Juvenile
Number Cleared	Offense Total		3	Crimes Against Persons				
Percent Cleared				Murder	0	0	0	0
Arrest Overview			_	= = =			1	0
Sodomy   S	Percent Cleared		0.00 %	=	-		1	0
Arrest Overview		,000	N/A		-		1	0
Total Arrests	population			· · · · · · · · · · · · · · · · · · ·	0	0	0	0
Adult Arrests	Arrest Overview			Fondling	-		1	0
Adult Arrests	Total Arrests		0		-		1	0
Juvenile Arrests				l .	-		1	0
Unknown Age			ŭ	l .	-		1	0
Arrests per 100,000 population			_		0	0	0	0
Arrests per 100,000 population	Unknown Age		0	<u> </u>	-		1	0
Average number offenses/incident   3.00   Arson   0   0   0   0   0   0   0   0   0	Arrests per 100,000 popula	ation	N/A		-	-	1	~
Arron					O		U	U
Domestic Incident Victims	Average number offenses/	incident	3.00			) 0	0	0
Dornestic Incident   Victims   Content   Cleared   Cle	Demonstrate de la contract							-
Offense         Reported         Cleared         Counterfeiting/Forgery         0				'				
Destruction/Damage/Vandalism   0   0   0   0   0   0   0   0   0		Reported	Cleared					
Aggravated Assault	Murder	·		. • .				
Simple Assault						1		-
Intimidation		-	-	•		1		
Impersonation   0   0   0   0   0   0   0   0   0	· ·	-	-	Credit Card/ATM Fraud	(	0	0	0
Welfare Fraud		-	0	l '				
Sodomy	,		0					
Sexual Assault W/Object	· ·	0	0					
Robbery   Stolen Property Offenses   O   O   O   O   O   O   O   O   O	Sexual Assault W/Object	0	0	1	(	0	0	0
Robbery   Statutory Rape   O   O   O   Stolen Property Offenses   O   O   O   O   O   O   O   O   O	Fondling	0	0					
Statutory Rape         0	_	0	0	•				
Note   Comparison   Compariso	Statutory Rape	0	0			1		
Caroup B Arrests	Kidnapping/Abduction	0	0					
Theft From Coin Machine	Total	0	0		(	0	0	0
Group B Arrests         Adult Offense         Adult Juvenile         Theft From Motor Vehicle         0 <td></td> <td></td> <td></td> <td>_</td> <td></td> <td></td> <td></td> <td></td>				_				
Offense         Adult         Juvenile         Theft of Motor Vehicle Parts         0         0         0         0           Bad Checks         0	Group B Arrests					1	1	1
All Other Larceny	Offense	Adult	Juvenile					
Curfew/Loitering/Vagrancy         0         Crimes Against Society           Disorderly Conduct         0 <td>Bad Checks</td> <td>0</td> <td>0</td> <td></td> <td></td> <td></td> <td></td> <td></td>	Bad Checks	0	0					
Disorderly Conduct			0	Crimes Against Society				
DUI         0			0	Animal Cruelty	C	0	0	0
Family-Non Violent         0	DUI		-	_				
Liquor Law Violations   0			0					
Peeping Tom	*	0	0					
Trespass         0<	Peeping Tom	0	0		1			
All Other Offenses 0 0 0 0 0 0 0 0 0 0 0 0 0 0 0 0 0 0	· -	0	0		C	0	0	0
Total Group B         0         <		0	0					
Purchasing Prostitution 0 0 0 0 0 Weapon Law Violations 0 0 0 0 0	Total Group B	0	0		1	_	1	
Weapon Law Violations 0 0 0 0					1			
Total Group A Offenses 3 0 0 0					1			
				Total Group A Offenses	3	0	0	0

#### **Bowman Police Department – 2018**

2018 Population Estimate	e	1,661		Offer	ises	Arre	ests
Offense Overview			Group A Offenses	Reported	Cleared	Adult	Juvenile
Offense Total		57	Crimes Against Persons				
Number Cleared		24	Murder	0	0	0	0
Percent Cleared		42.11 %	Negligent Manslaughter	0	0	0	0
i ercent Oleared		42.11 /0	Kidnapping/Abduction Rape	0	0	0	0 0
Group A Crimes per 100	,000	3,431.7	Sodomy	0	0	0	0
population			Sexual Assault W/Object	0	0	0	0
Arrest Overview			Fondling	1	1	1	0
Total Arrests		24	Incest Statutory Rape	0	0	0	0 0
Adult Arrests		24	Aggravated Assault	2	1	2	0
			Simple Assault	7	7	5	0
Juvenile Arrests		0	Intimidation	2	0	0	0
Unknown Age		0	Stalking	0	0	0	0
Arrests per 100,000 popula	ation	1.444.9	Commercial Sex Acts Involuntary Servitude	0	0	0	0 0
Allesto per 100,000 popul	20011	1,444.0	Crimes Against Property	U	U	U	U
Average number offenses/	incident	1.12			n ^		
h			Arson Bribery		0 0		
Domestic Incident Victims			Burglary		2 0		
Offense	Reported	Cleared	Counterfeiting/Forgery		2 0	0	0
	·		Destruction/Damage/Vandalism		7 0		
Murder	0	0	Embezzlement		1 1	1	
Aggravated Assault	1	1	Extortion/Blackmail False Pretenses		0 0		
Simple Assault	7	,	Credit Card/ATM Fraud				
Intimidation	0	0	Impersonation		0		
Stalking	0	0	Welfare Fraud	(	0 0	0	0
Rape	0	0	Wire Fraud		1 0		
Sodomy	0	0	Identity Theft Hacking/Computer Invasion		0 0		
Sexual Assault W/Object	0	0	Motor Vehicle Theft		3 1	1	
Fondling	1	1	Robbery		0 0	0	0
Incest	0	0	Stolen Property Offenses		0 0	0	
Statutory Rape	0	0	Pocket-picking		0	0	
Kidnapping/Abduction	0	0	Purse-snatching Shoplifting		0 0	0	
Total	9	9	Theft From Building		1 0		
Craum B. Arrecto			Theft From Coin Machine		0		
Group B Arrests			Theft From Motor Vehicle	(	0	0	0
Offense	Adult	Juvenile	Theft of Motor Vehicle Parts		1 0		
Bad Checks	0	0	All Other Larceny	1	2 1	0	0
Curfew/Loitering/Vagrancy		0	Crimes Against Society				
Disorderly Conduct	0	0	Animal Cruelty	0			
DUI	6	0	Drug/Narcotic Violations Drug Equipment Violations	5		5 1	
Family-Non Violent	0	0	Betting/Wagering	0		0	
Liquor Law Violations	0	0	Operating/Promoting Gambling	0	0	C	0
Peeping Tom	0	0	Gambling Equipment Violations	0			
Trespass	1	0	Sports Tampering	0		0	
All Other Offenses	0	0	Pornography/Obscene Material Prostitution	1 0			
Total Group B	7	0	Prostitution Assisting/Promoting			C	1
			Purchasing Prostitution	0	0	C	0
			Weapon Law Violations	2		1	. 0
			Total Group A Offenses	57	24	17	0

## **Burlington Police Department – 2018**

2018 Population Estimate	е	1,227		Offen	ses	Arre	ests
Offense Overview			Group A Offenses	Reported	Cleared	Adult	Juvenile
Offense Total		29	Crimes Against Persons				
Number Cleared		12	Murder	0	0	0	0
Percent Cleared		41.38 %	Negligent Manslaughter	0	0	0	0
			Kidnapping/Abduction Rape	0 1	0	0	0 0
Group A Crimes per 100 population	,000	2,363.5	Sodomy	0	0	0	0
population			Sexual Assault W/Object	0	0	0	0
Arrest Overview			Fondling	0	0	0	0
Total Arrests		23	Incest Statutory Rape	0	0	0	0 0
Adult Arrests			Aggravated Assault	0	0	0	0
Juvenile Arrests		6	Simple Assault	8	4	1	1
		_	Intimidation	0	0	0	0
Unknown Age		0	Stalking Commercial Sex Acts	0	0	0	0 0
Arrests per 100,000 popula	ation	1,874.5	Involuntary Servitude	0	0	0	0
			Crimes Against Property				
Average number offenses/	incident	1.16	Arson		0	0	0
Domestic Incident			Bribery			0	
Victims			Burglary	1	L 0	0	0
Offense	Reported	Cleared	Counterfeiting/Forgery	(		0	1
Murder	0	0	Destruction/Damage/Vandalism		3	4	
Aggravated Assault	0	0	Embezzlement Extortion/Blackmail	(		0	1
Simple Assault	1	1	False Pretenses			1	
Intimidation	0	0	Credit Card/ATM Fraud	(		0	
Stalking	0	0	Impersonation	(	0	0	0
Rape	0	0	Welfare Fraud	(		0	1
Sodomy	0	0	Wire Fraud	(		0	
Sexual Assault W/Object	0	0	Identity Theft Hacking/Computer Invasion		1	0	
Fondling	0	0	Motor Vehicle Theft			0	1
Incest	0	0	Robbery	(	0	0	0
Statutory Rape	0	0	Stolen Property Offenses	(		0	
Kidnapping/Abduction	0	0	Pocket-picking			0	
Total	1	1	Purse-snatching Shoplifting			0	1
Total	'	'	Theft From Building	(	0	0	
Group B Arrests			Theft From Coin Machine	(	0	0	0
	A -111	la constitución	Theft From Motor Vehicle	(	1	0	
Offense	Adult	Juvenile	Theft of Motor Vehicle Parts All Other Larceny		0 0	0	1
Bad Checks	0	0	Crimes Against Society		, 0	U	U
Curfew/Loitering/Vagrancy		0			0		
Disorderly Conduct	1	0	Animal Cruelty Drug/Narcotic Violations	0	0 2	0	
DUI	6	0	Drug Equipment Violations	2	1	1	0
Family-Non Violent	0	2	Betting/Wagering	0	0	0	0
Liquor Law Violations	0	0	Operating/Promoting Gambling	0	0	0	0
Peeping Tom	0	0	Gambling Equipment Violations	0	0	0	1
Trespass	0	0	Sports Tampering Pornography/Obscene Material	0	0	0	
All Other Offenses	2	0	Prostitution			0	
Total Group B	9	2	Prostitution Assisting/Promoting	0	0	0	
			Purchasing Prostitution	0	0	0	0
			Weapon Law Violations	0		0	
			Total Group A Offenses	29	12	8	4

#### <u>Carrington Police Department – 2018</u>

2018 Population Estimate	•	2,007		Offen	ises	Arre	ests
Offense Overview			Group A Offenses	Reported	Cleared	Adult	Juvenile
Offense Total		23	Crimes Against Persons				
Number Cleared		8	Murder	0	0	0	0
Percent Cleared		34.78 %	Negligent Manslaughter	0	0	0	0
i ercent Oleared		34.70 /0	Kidnapping/Abduction Rape	0 0	0	0	0 0
Group A Crimes per 100 population	,000	1,146.0	Sodomy	0	0	0	0
population			Sexual Assault W/Object	0	0	0	0
Arrest Overview			Fondling	0	0	0	0
Total Arrests		23	Incest Statutory Rape	0 0	0 0	0 0	0 0
Adult Arrests		23	Aggravated Assault	0	0	0	0
		0	Simple Assault	1	0	0	0
Juvenile Arrests		· ·	Intimidation	1	0	0	0
Unknown Age		0	Stalking	0	0	0	0
Arrests per 100,000 popula	ation	1,146.0	Commercial Sex Acts Involuntary Servitude	0 0	0	0	0 0
7 00.00 po. 100,000 popul		.,	Crimes Against Property	U	U	U	U
Average number offenses/	incident	1.21	Arson		1 0	0	0
			Bribery		0 0	0	
Domestic Incident Victims			Burglary			0	
Offense	Reported	Cleared	Counterfeiting/Forgery	1	1 1	0	0
Murder	0	0	Destruction/Damage/Vandalism	4	1 -	1	
Aggravated Assault	0		Embezzlement Extortion/Blackmail	(		0	
Simple Assault	0	0	False Pretenses			0	
Intimidation	0	0	Credit Card/ATM Fraud			0	
Stalking	0	0	Impersonation	(	0	0	0
ŭ	0	0	Welfare Fraud	(	1	0	
Rape Sodomy	0	0	Wire Fraud	(		0	
Sexual Assault W/Object	0	0	Identity Theft Hacking/Computer Invasion		0 0	0	
Fondling	0	0	Motor Vehicle Theft		2 0	0	
Incest	0	0	Robbery	(	0	0	0
Statutory Rape	0	0	Stolen Property Offenses	(		0	
Kidnapping/Abduction	0	0	Pocket-picking	(		0	
Total	0	0	Purse-snatching Shoplifting			0	
Total	0	U	Theft From Building		0	0	
Group B Arrests			Theft From Coin Machine	(	0	0	0
	A duit	luvanila	Theft From Motor Vehicle		2 1	1	
Offense	Adult	Juvenile	Theft of Motor Vehicle Parts All Other Larceny	(	0 0	0	
Bad Checks	0	0	Crimes Against Society	4			o o
Curfew/Loitering/Vagrancy		0				_	
Disorderly Conduct	3	0	Animal Cruelty Drug/Narcotic Violations	1		0	
DUI	5	0	Drug Equipment Violations	4		4	. 0
Family-Non Violent	0	0	Betting/Wagering	O	0	0	0
Liquor Law Violations	2	0	Operating/Promoting Gambling	0		0	
Peeping Tom	0	0	Gambling Equipment Violations	0		0	
Trespass	4	0	Sports Tampering Pornography/Obscene Material			0	
All Other Offenses	3	0	Prostitution			0	
Total Group B	17	0	Prostitution Assisting/Promoting	O	0	0	0
			Purchasing Prostitution	0		0	
			Weapon Law Violations Total Group A Offenses	23		0 <b>6</b>	
			Total Group A Offenses	23	8	6	<u> </u>

## **Cavalier Police Department – 2018**

Offense Total   2	2018 Population Estimat	e	1,264		Offer	ises	Arre	ests
Murder Cleared	Offense Overview			Group A Offenses	Reported	Cleared	Adult	Juvenile
Number Cleared   25.00	Offense Total		28	Crimes Against Persons				
Percent Cleared	Number Cleared		7	Murder	0	0	0	0
Group A Crimes per 100,000   2,215.2   Sadomy   O   O   O   O   O   O   O   O   O			-					
Section   Service   Section   Service   Section   Service   Section   Service   Section   Service   Section   Service   Serv	reiteili Glealeu		25.00 /6				_	_
Arrest Overview		,000	2,215.2	· ·				
Total Arrests	population			-	-			
Total Arrests	Arrest Overview						-	
Juvenile Arrests	Total Arrests		13		-		_	
Unknown Age	Adult Arrests		12					
Unknown Age	Juvenile Arrests		1	1				
Arrests per 100,000 population	Unknown Age		0		-			
Average number offenses/incident	· ·						-	
Arron	Arrests per 100,000 popul	ation	1,028.5	Involuntary Servitude	0	0	0	0
Arson	A	/:t	4.07	Crimes Against Property				
Domestic Incident   Victims   Surgiary   1	Average number offenses/	incident	1.27	Arson	(	0	0	0
Offense	Domestic Incident			Bribery	(	0	0	0
Destruction/Damage/Vandalism   1	Victims							
Murder         0 <td>Offense</td> <td>Reported</td> <td>Cleared</td> <td></td> <td></td> <td></td> <td>1</td> <td></td>	Offense	Reported	Cleared				1	
Aggravated Assault         1         1         5 (intimidation)         0	Murder	0	0	-				
Simple Assault	Aggravated Assault	1	1				Ī	
Immerication		1	0	False Pretenses	:	1 0	0	0
Stalking	Intimidation	0	0	· ·			0	
Rape	Stalking	0	0	'				
Sodomy	_	0	0				1	
Sexual Assault W/Object	· ·	0		•				
Motor Vehicle Theft	· ·	0						
Incest	· ·	0	0	Motor Vehicle Theft	;	1 0	0	0
Statutory Rape         0		0	0	1			1	
Note	Statutory Rape	0	0	The state of the s				
Shoplifting	· · ·	0						
Theft From Building							Ī	
Group B Arrests         Theft From Motor Vehicle         1         0         0         0           Offense         Adult         Juvenile         Theft of Motor Vehicle Parts         0 <td>Total</td> <td>-</td> <td>· ·</td> <td></td> <td>:</td> <td>1 0</td> <td>0</td> <td>0</td>	Total	-	· ·		:	1 0	0	0
Offense         Adult         Juvenile         Theft of Motor Vehicle Parts         0 </td <td>Group B Arrests</td> <td></td> <td></td> <td></td> <td>(</td> <td></td> <td>0</td> <td>1</td>	Group B Arrests				(		0	1
Bad Checks		A duilt	luncanila					
Crimes Against Society   Counterwork   Crimes Against Society								
Disorderly Conduct			-	•				
DUI		0				0	0	
Drug Equipment Violations   1		1		1				
Family-Non Violent		4	ŭ	_			1	
Peeping Tom         0 <th< td=""><td>•</td><td>1</td><td>0</td><td></td><td>C</td><td></td><td>0</td><td></td></th<>	•	1	0		C		0	
Trespass         0<	·	1	i i		C	0	0	0
All Other Offenses								
Prostitution   0   0   0   0   0   0   0   0   0	· ·	0		1 -			1	
Total Group B         8         1           Prostitution Assisting/Promoting         0         0         0         0           Purchasing Prostitution         0         0         0         0           Weapon Law Violations         0         0         0         0		1	0	= ' '	1		1	
Purchasing Prostitution 0 0 0 0 0 Weapon Law Violations 0 0 0 0	Total Group B	8	1		1			
Total Group A Offenses 28 7 4 0								
				Total Group A Offenses	28	7	4	0

#### <u>Devils Lake Police Department – 2018</u>

2018 Population Estimat	е	7,314		Offen	ses	Arre	ests
Offense Overview			Group A Offenses	Reported	Cleared	Adult	Juvenile
Offense Total		778	Crimes Against Persons				
Number Cleared		447	Murder	0	0	0	0
Percent Cleared		57.46 %	Negligent Manslaughter	0	0	0	0
i ercent Oleareu		37.40 /0	Kidnapping/Abduction Rape	3 4	3	1 1	0 0
Group A Crimes per 100 population	,000	10,637.1	Sodomy	2	1	1	0
Arrest Overview			Sexual Assault W/Object Fondling	0 8	0	0 1	0 0
			Incest	0	0	0	0
Total Arrests			Statutory Rape	3	1	0	0
Adult Arrests		556	Aggravated Assault Simple Assault	8 131	5 100	5 79	0 11
Juvenile Arrests		160	Intimidation	8	7	3	1
Unknown Age		0	Stalking	11	0	0	0
			Commercial Sex Acts	0	0	0	0
Arrests per 100,000 popula	ation	9,789.4	Involuntary Servitude	0	0	0	0
Average number offenses/	incident	1.20	Crimes Against Property				
Average number offenses/	incident	1.20	Arson	(	0	0	0
Domestic Incident			Bribery	(		0	
Victims			Burglary	30		5	
Offense	Reported	Cleared	Counterfeiting/Forgery Destruction/Damage/Vandalism	19		8 10	
Murder	0	0	Embezzlement	2		2	
Aggravated Assault	4	3	Extortion/Blackmail	(		0	
Simple Assault	81	65	False Pretenses	12	9	9	0
Intimidation	5	4	Credit Card/ATM Fraud	18		3	
Stalking	5	0	Impersonation Welfare Fraud			0	-
Rape	0	0	Wire Fraud			0	-
Sodomy	0	0		6		0	
Sexual Assault W/Object	0	0	Hacking/Computer Invasion	2	0	0	0
Fondling	3	0	Motor Vehicle Theft	26		11	
Incest	0	0	Robbery	3		1	
Statutory Rape	0	0	Stolen Property Offenses Pocket-picking	5		3 0	
Kidnapping/Abduction	3	3	Purse-snatching			0	0
Total	101	75	Shoplifting	70	56	57	6
			Theft From Building	46	18	7	4
Group B Arrests			Theft From Coin Machine	3		1	
Offense	Adult	Juvenile	Theft From Motor Vehicle Theft of Motor Vehicle Parts	18		1 0	
			All Other Larceny	93		21	
Bad Checks	2	0	Crimes Against Society				
Curfew/Loitering/Vagrancy		2	Animal Cruelty	0	0	0	0
Disorderly Conduct	36	19	Drug/Narcotic Violations	74		59	
DUI	78	3	Drug Equipment Violations	64		25	
Family-Non Violent	2	34	Betting/Wagering	0		0	
Liquor Law Violations	70	34	Operating/110moting dambing	0		0	
Peeping Tom	0	0	Gambling Equipment Violations Sports Tampering	0 0		0	
Trespass	14	4	Pornography/Obscene Material	0		0	
All Other Offenses	39	6	Prostitution	0		0	
Total Group B	241	102	Prostitution Assisting/Promoting	0	0	0	0
			Purchasing Prostitution	0		0	
			Weapon Law Violations	2	2	1	0
			Total Group A Offenses	778	447	315	58

## <u>Dickinson Police Department – 2018</u>

2018 Population Estimat	е	22,878		Offen	ises	Arre	ests
Offense Overview			Group A Offenses	Reported	Cleared	Adult	Juvenile
Offense Total		1,507	Crimes Against Persons				
Number Cleared		657	Murder	1	0	0	0
Percent Cleared		43.60 %	Negligent Manslaughter	0	0	0	0
reiteili Glealeu		43.00 /6	Kidnapping/Abduction Rape	2 7	2 4	2 1	0
Group A Crimes per 100 population	,000	6,587.1	Sodomy	3	1	0	1
population			Sexual Assault W/Object	1	1	0	0
Arrest Overview			Fondling	22	8	2	1
Total Arrests		1,205	Incest Statutory Bana	0	0	0	0
		•	Statutory Rape Aggravated Assault	3 42	1 21	0 15	0 1
Adult Arrests		958	Simple Assault	208	127	87	20
Juvenile Arrests		247	Intimidation	46	28	13	4
Unknown Age		0	Stalking	5	5	4	0
Arresta par 100 000 papul	ation	5,267.1	Commercial Sex Acts	0	0	0	0
Arrests per 100,000 popula	allon	5,207.1	Involuntary Servitude	0	0	0	0
Average number offenses/	incident	1.16	Crimes Against Property				
			Arson	(		0	0
Domestic Incident			Bribery Burglary	35		0 5	0 1
Victims			Counterfeiting/Forgery	49		9	1
Offense	Reported	Cleared	Destruction/Damage/Vandalism	209		24	2
Murder	1	0	Embezzlement	3	3 2	2	0
Aggravated Assault	20		Extortion/Blackmail	(		0	
Simple Assault	120	85	False Pretenses	75		10	
Intimidation	10	6	Credit Card/ATM Fraud Impersonation			0	0
Stalking	2	2	Welfare Fraud	(		0	0
Rape	3	3	Wire Fraud	2	2 0	0	0
Sodomy	1	1	Identity Theft	33	3 11	6	0
Sexual Assault W/Object	1	1	Hacking/Computer Invasion	(		0	0
Fondling	4	2	Motor Vehicle Theft Robbery	50		6 0	4 0
Incest	0	0	Stolen Property Offenses	11		3	1
Statutory Rape	1	1	Pocket-picking	(		0	0
Kidnapping/Abduction	2	2	Purse-snatching	(	0	0	0
Total	165	116	Shoplifting	42		29	5
			Theft From Building	184		33	4
Group B Arrests			Theft From Coin Machine Theft From Motor Vehicle	42	•	0 2	0 0
Offense	Adult	Juvenile	Theft of Motor Vehicle Parts	6	_	0	
Bad Checks	5	0	All Other Larceny	154	36	22	1
Curfew/Loitering/Vagrancy		0	Crimes Against Society				
Disorderly Conduct	54	17	Animal Cruelty	4	3	4	0
DUI	122	1	Drug/Narcotic Violations	125	110	91	
Family-Non Violent	1	70	Drug Equipment Violations	113		50	
Liquor Law Violations	48	8	Betting/Wagering Operating/Promoting Gambling	0		0	
Peeping Tom	0	0	Gambling Equipment Violations	0		0	
Trespass	15	0	Sports Tampering	0	1	0	
All Other Offenses	285	78	Pornography/Obscene Material	5	2	1	1
Total Group B	530	174	Prostitution	0		0	0
Total Group D	550	1,14	Prostitution Assisting/Promoting	0		0	1
			Purchasing Prostitution Weapon Law Violations	0 18		0 7	0
			Total Group A Offenses	1,507		428	-
				.,001	55,	0	. •

#### **Ellendale Police Department – 2018**

2018 Population Estimate	е	1,158		Offer	ises	Arre	ests
Offense Overview			Group A Offenses	Reported	Cleared	Adult	Juvenile
Offense Total		24	Crimes Against Persons				
Number Cleared		12	Murder	0	0	0	0
Percent Cleared		50.00 %	Negligent Manslaughter	0	0	0	0
i ercent Oleared			Kidnapping/Abduction Rape	0 1	0	0	0 0
Group A Crimes per 100	,000	2,072.5	Sodomy	0	0	0	0
population			Sexual Assault W/Object	0	0	0	0
Arrest Overview			Fondling	1	0	0	0
Total Arrests		18	Incest	0	0	0	0
		15	Statutory Rape Aggravated Assault	0 1	0 1	0 1	0 0
Adult Arrests		_	Simple Assault	6	4	3	0
Juvenile Arrests		3	Intimidation	0	0	0	0
Unknown Age		0	Stalking	3	1	1	0
Arrests per 100,000 popula	ation	1,554.4	Commercial Sex Acts	0	0	0	0
Arrests per 100,000 popul	allon	1,554.4	Involuntary Servitude	0	0	0	0
Average number offenses/	incident	1.33	Crimes Against Property	_	,		
			Arson		0	0	
Domestic Incident			Bribery Burglary		0 0	0	
Victims			Counterfeiting/Forgery		0 0	0	
Offense	Reported	Cleared	Destruction/Damage/Vandalism		2 0	0	
Murder	0	0	Embezzlement	(	0	0	0
Aggravated Assault	0	0	Extortion/Blackmail		0	0	- I
Simple Assault	6	4	False Pretenses		0	0	
Intimidation	0	0	Credit Card/ATM Fraud Impersonation		0 0	0	
Stalking	2	0	Welfare Fraud		0 0	0	
Rape	0	0	Wire Fraud		0	0	0
Sodomy	0	0	Identity Theft	(	0	0	0
Sexual Assault W/Object	0	0	Hacking/Computer Invasion		0	0	· ·
Fondling	0	0	Motor Vehicle Theft Robbery		0 0	0	
Incest	0	0	Stolen Property Offenses		1 0	0	
Statutory Rape	0	0	Pocket-picking		0	0	
Kidnapping/Abduction	0	0	Purse-snatching	(	0	0	0
Total	8	4	Shoplifting		0	0	0
			Theft From Building Theft From Coin Machine		2 2	2	0
Group B Arrests			Theft From Motor Vehicle		0 0	0	
Offense	Adult	Juvenile	Theft of Motor Vehicle Parts		0	0	
Bad Checks	0	0	All Other Larceny	:	3 1	0	1
Curfew/Loitering/Vagrancy	0	0	Crimes Against Society				
Disorderly Conduct	1	0	Animal Cruelty	0	0	0	0
DUI	3	1	Drug/Narcotic Violations	2	2	2	
Family-Non Violent	0	0	Drug Equipment Violations	1		0	
Liquor Law Violations	0	1	Betting/Wagering Operating/Promoting Gambling	0		0	
Peeping Tom	0	0	Gambling Equipment Violations			0	
Trespass	0	0	Sports Tampering			0	
All Other Offenses	2	0	Pornography/Obscene Material	0	0	0	0
Total Group B	6	2	Prostitution	0		0	
Total Gloup D		2	Prostitution Assisting/Promoting	0		0	
			Purchasing Prostitution Weapon Law Violations	0	1	0	
			Total Group A Offenses	24	-	9	

## **Emerado Police Department – 2018**

2018 Population Estimat	е	453		Offer	ises	Arre	ests
Offense Overview			Group A Offenses	Reported	Cleared	Adult	Juvenile
Offense Total		29	Crimes Against Persons				
Number Cleared		6	Murder	0	0	0	0
Percent Cleared		20.69 %	Negligent Manslaughter	0	0	0	0
i ercent Oleareu			Kidnapping/Abduction Rape	0	0	0	0 0
Group A Crimes per 100	,000	6,401.8	Sodomy	0	0	0	0
population			Sexual Assault W/Object	0	0	0	0
Arrest Overview			Fondling	0	0	0	0
Total Arrests		7	Incest Statutory Rape	0	0	0	0 0
Adult Arrests		4	Aggravated Assault	0	0	0	0
		·	Simple Assault	3	1	0	1
Juvenile Arrests		3	Intimidation	2	0	0	0
Unknown Age		0	Stalking	2	0	0	0
Arrests per 100,000 popula	ation	1,545.3	Commercial Sex Acts	0	0	0	0
Arrests per 100,000 popul	20011	1,040.0	Involuntary Servitude Crimes Against Property	U	U	U	U
Average number offenses/	incident	1.07			a		
			Arson Bribery		0 0		
Domestic Incident Victims			Burglary		1 0		
Offense	Reported	Cleared	Counterfeiting/Forgery	(	0	0	0
			Destruction/Damage/Vandalism	:	3 1	1	
Murder	0	0	Embezzlement		0	0	
Aggravated Assault	0	0	Extortion/Blackmail False Pretenses		0		
Simple Assault	1	1	Credit Card/ATM Fraud				
Intimidation	1	0	Impersonation		0 0	-	
Stalking	0	0	Welfare Fraud	(	0	0	0
Rape	0	0	Wire Fraud		1 0		
Sodomy	0	0	Identity Theft		0		
Sexual Assault W/Object	0	0	Hacking/Computer Invasion  Motor Vehicle Theft		$\begin{bmatrix} 1 & 0 \\ 1 & 1 \end{bmatrix}$	0	
Fondling	0	0	Robbery		0		
Incest	0	0	Stolen Property Offenses	(	0	0	0
Statutory Rape	0	0	Pocket-picking	(	0	0	
Kidnapping/Abduction	0	0	Purse-snatching Shoplifting		0	0	
Total	2	1	Theft From Building		5 0	_	1
O D. A			Theft From Coin Machine		0 0		
Group B Arrests			Theft From Motor Vehicle	:	1 0	0	0
Offense	Adult	Juvenile	Theft of Motor Vehicle Parts		0		
Bad Checks	0	0	All Other Larceny		3 0	0	0
Curfew/Loitering/Vagrancy	0	0	Crimes Against Society				
Disorderly Conduct	0	0	Animal Cruelty	1			
DUI	0	0	Drug/Narcotic Violations Drug Equipment Violations	2		1 0	
Family-Non Violent	0	0	Betting/Wagering			0	
Liquor Law Violations	0	0	Operating/Promoting Gambling	c		0	
Peeping Tom	0	0	Gambling Equipment Violations	С			
Trespass	1	0	Sports Tampering	C		0	
All Other Offenses	1	0	Pornography/Obscene Material Prostitution	C		0	
Total Group B	2	0	Prostitution Prostitution Assisting/Promoting			0	
			Purchasing Prostitution	C			
			Weapon Law Violations	С		0	
			Total Group A Offenses	29	6	2	3

# Fargo Police Department – 2018

Offense Total         10,382           Number Cleared         3,997           Percent Cleared         38.50 %           Group A Crimes per 100,000 population         8,311.9 population           Arrest Overview         Fondling lncest           Total Arrests         4,977           Adult Arrests         4,396           Aggravated Assault         35           5         5           5         5           5         5           5         5           5         5           5         5           5         5           5         5           6         5           6         6           99         15           6         6           Sodomy         7         2         1           9         0         0         0           9         0         0         0           10         0         0         0           10         0         0         0           10         0         0         0           10         0         0         0           10         0<	2018 Population Estimate 124,906			Offen	ses	Arrests		
Number Cleared   3.957   Number Cleared   38.50 %   Number Cleared   Number Clear	Offense Overview			Group A Offenses	Reported	Cleared	Adult	Juvenile
Nearligent Mandaughter   0   0   0   0   0   0   0   0   0	Offense Total		10,382	Crimes Against Persons				
Percent Cleared	Number Cleared		3.997			_		0
Group A Crimes per 100,000   B, 311-9   Population   South March School	Percent Cleared		•		-	_	_	0
Sample   Actimate per 100,000   Sample   Sampl								0 6
Sexual Assault W/Object		,000	8,311.9	·				0
Total Arrests	population			Sexual Assault W/Object	0	0	-	0
Adult Arrests	Arrest Overview					-		3
Adult Arrests	Total Arrests		4,977					0 5
Juvenile Arrests	Adult Arrests		•					13
Unknown Age			•	Simple Assault	1,663	670	312	124
Arrests per 100,000 population 3,984.6  Average number offenses/incident 1.20    Commercial Sex Acts   1								27
Arrests per 100,000 population   3,984.6   Average number offenses/incident   1.20   1.20   2.1   3.20	Unknown Age		U			_		0
Average number offenses/incident	Arrests per 100,000 popula	ation	3,984.6			-		0
Arson   10   2   1					J		J	J
Domestic Incident Victims	Average number offenses/	incident	1.20		10	) 2	1	1
Burglary	Demostic Incident							0
Destruction/Damage/Vandalism   800   127   30   30   31   32   32   33   34   34   34   35   34   35   35				Burglary	704	100	58	14
Murder         3         3         Baggravated Assault         181         115         Embezzlement         12         6         1           Simple Assault         1,225         48         485 <td< td=""><td>Offense</td><td>Reported</td><td>Cleared</td><td></td><td></td><td></td><td></td><td>1</td></td<>	Offense	Reported	Cleared					1
Aggravated Assault         181         115         Extortion/Blackmail         0         0         0           Simple Assault         1,225         485         Intimidation         96         61           Stalking         3         2         Rape         18         3         2         Rape         18         3         2         Rape         18         3         3         2         Melfare Fraud         0	Murder	. 3	3	_				13
Simple Assault								1 0
Intimidation	**	-		1				1
Stalking   3	·			Credit Card/ATM Fraud	47	7 5	3	2
Rape			2	·				7
Sodomy   5	ŭ							0 0
Sexual Assault W/Object   0	·							1
Fondling	, i			· ·				0
Incest		16	5					12
Statutory Rape   5		1	1	•				3
Note	Statutory Rape	5	2					1 0
Theft From Building	Kidnapping/Abduction	23		· -				0
Theft From Building   9	Total	1,576	690	Shoplifting	804	509	417	78
Group B Arrests         Adult Juvenile         Theft From Motor Vehicle         422         38         19           Bad Checks         0         0         0         0         All Other Larceny         1,750         275         204           Curfew/Loitering/Vagrancy         0         11         All Other Larceny         1,750         275         204           Disorderly Conduct DUI         628         0<		·		_				0
Offense         Adult Bad Checks         Juvenile Adult Diversity         Theft of Motor Vehicle Parts         15         1         0           Curfew/Loitering/Vagrancy         0         11         All Other Larceny         1,750         275         204           Disorderly Conduct         117         81         All Other Larceny         0         275         204           DUI         628         0         0         0         0         0         514         0         0         0         0         14         0	Group B Arrests							0
Bad Checks	Offense	Adult	Juvenile					0
Curfew/Loitering/Vagrancy         0         11         Crimes Against Society           Disorderly Conduct         117         81           DUI         628         0           Family-Non Violent         19         0           Liquor Law Violations         170         16           Peeping Tom         0         1           Trespass         360         4           All Other Offenses         717         56           Total Group B         2,011         169    Crimes Against Society  Animal Cruelty  Animal Cruelty  Purgly Arcotic Violations  985 764 514  Drug Equipment Violations  878 697 403  Betting/Wagering Operating/Promoting Gambling Operating/Promoting Sambling Operating/Promoting Operating/Pr	Bad Checks							32
Disorderly Conduct				Crimes Against Society				
DUI         628         0         Drug/Narcotic Violations         985         764         514           Family-Non Violent         19         0				Animal Cruelty	4	2	1	0
Family-Non Violent         19         0         Drug Equipment Violations         878         697         403           Liquor Law Violations         170         16         Description         0 <td>•</td> <td></td> <td>-</td> <td>Drug/Narcotic Violations</td> <td>985</td> <td></td> <td></td> <td></td>	•		-	Drug/Narcotic Violations	985			
Liquor Law Violations   170			-					
Peeping Tom   0								1
Trespass         360         4         Sports Tampering         0         0         0           All Other Offenses         717         56         Pornography/Obscene Material         23         9         2           Prostitution         0         0         0         0           Prostitution Assisting/Promoting         4         1         0           Purchasing Prostitution         2         2         1	•							
All Other Offenses 717 56  Total Group B 2,011 169  Pornography/Obscene Material 23 9 2 Prostitution 0 0 0 0 Prostitution Assisting/Promoting 4 1 0 Purchasing Prostitution 2 2 1	I			_ ' '				
Total Group B 2,011 169 Prostitution 0 0 0 0 0 Prostitution Assisting/Promoting 4 1 0 Purchasing Prostitution 2 2 1				Pornography/Obscene Material	23		2	2
Purchasing Prostitution 2 2 1								
		=,1			· ·			0
								-

## <u>Fessenden Police Department – 2018</u>

2018 Population Estimat	е	449		Offer	ses	Arre	ests
Offense Overview			Group A Offenses	Reported	Cleared	Adult	Juvenile
Offense Total		10	Crimes Against Persons				
Number Cleared		0	Murder	0	0	0	0
Percent Cleared		0.00 %	Negligent Manslaughter	0	0	0	0
reiceill Clealed		0.00 /6	Kidnapping/Abduction	0	0	0 0	0
Group A Crimes per 100 population	,000	2,227.2	Rape Sodomy	0	0	0	0
			Sexual Assault W/Object	0	0	0 0	0
Arrest Overview			Fondling Incest	0 0	0	0	0
Total Arrests		0	Statutory Rape	0	0	0	0
Adult Arrests		0	Aggravated Assault Simple Assault	0	0	0 0	0
Juvenile Arrests		0	Intimidation	1 0	0	0	0
Unknown Age		0	Stalking	1	0	0	0
			Commercial Sex Acts	0	0	0	0
Arrests per 100,000 popul	ation	0.0	Involuntary Servitude	0	0	0	0
Average number offenses	/incident	1.11	Crimes Against Property				
			Arson	(		0	
Domestic Incident			Bribery		0		
Victims			Burglary Counterfeiting/Forgery			0	
Offense	Reported	Cleared	Destruction/Damage/Vandalism	ì		0	
Murder	0	0	Embezzlement	(	0	0	0
Aggravated Assault	0	0	Extortion/Blackmail	(	0	0	
Simple Assault	0	0	False Pretenses	(		0	
Intimidation	0	0	Credit Card/ATM Fraud Impersonation			0	1
Stalking	1	0	Welfare Fraud			0	
Rape	0	0	Wire Fraud		0	0	
Sodomy	0	0	Identity Theft	(	0	0	0
Sexual Assault W/Object	0	0	Hacking/Computer Invasion	(		0	-
Fondling	0	0	Motor Vehicle Theft			0	
Incest	0	0	Robbery Stolen Property Offenses		0 0	0	
Statutory Rape	0	0	Pocket-picking			0	
Kidnapping/Abduction	0	0	Purse-snatching	(	0	0	0
Total	1	0	Shoplifting	(	1	0	1
			Theft From Building		0	0	
Group B Arrests			Theft From Coin Machine Theft From Motor Vehicle		0 0	0	1
Offense	Adult	Juvenile	Theft of Motor Vehicle Parts		2 0	0	
Bad Checks	0	0	All Other Larceny	:	L O	0	0
Curfew/Loitering/Vagrancy	, 0	0	Crimes Against Society				
Disorderly Conduct	0	0	Animal Cruelty	C	0	0	0
DUI	0	0	Drug/Narcotic Violations	1	0	0	0
Family-Non Violent	0	0	Drug Equipment Violations	1		0	
Liquor Law Violations	0	0	Betting/Wagering			0	
Peeping Tom	0	0	Operating/Promoting Gambling Gambling Equipment Violations			0	
Trespass	0	0	Sports Tampering			0	
All Other Offenses	0	0	Pornography/Obscene Material	c	0	0	0
Total Group B	0	0	Prostitution	C		0	
Total Group D	- U	Ū	Prostitution Assisting/Promoting	C		0	
			Purchasing Prostitution Weapon Law Violations			0	
			Total Group A Offenses	10		0	

## **Grafton Police Department – 2018**

2018 Population Estimate	9	4,216		Offer	ises	Arre	ests
Offense Overview			Group A Offenses	Reported	Cleared	Adult	Juvenile
Offense Total		242	Crimes Against Persons				
Number Cleared		51	Murder	0	0		0
Percent Cleared		21.07 %	Negligent Manslaughter	0	0		0
			Kidnapping/Abduction Rape	5 1	5 0	3 0	0 0
Group A Crimes per 100 population	,000	5,740.0	Sodomy	0	0	0	0
1 -1			Sexual Assault W/Object	0	0		0
Arrest Overview			Fondling Incest	8	0		0
Total Arrests		96		0	0	0	0
Adult Arrests		51	Aggravated Assault	7	6		0
Juvenile Arrests		45	Simple Assault Intimidation	36 11	8		1
Unknown Age		0	Stalking	1	0	0	0
•			Commercial Sex Acts	0	0	0	0
Arrests per 100,000 popula	ation	2,277.0	Involuntary Servitude	0	0	0	0
Average number offenses	incidant	1.11	Crimes Against Property				
Average number offenses/	incident	1.11	Arson		0 0	0	0
Domestic Incident			Bribery		0	0	0
Victims			Burglary	2:			1
Offense	Reported	Cleared	Counterfeiting/Forgery Destruction/Damage/Vandalism	20	4 0 5 4		
Murder	0	0	Embezzlement		1 0		
Aggravated Assault	5	5	Extortion/Blackmail		0		
Simple Assault	12	5	False Pretenses		9 0	0	0
Intimidation	5	5	Credit Card/ATM Fraud		1 0		
Stalking	0	0	Impersonation Welfare Fraud		0 0		
Rape	0	0	Wire Fraud		0 0		
Sodomy	0	0	Identity Theft		0		
Sexual Assault W/Object	0	0	Hacking/Computer Invasion		0	0	0
Fondling	2	0	Motor Vehicle Theft		7 1		
Incest	0	0	Robbery		0 0		
Statutory Rape	0	0	Stolen Property Offenses Pocket-picking				
Kidnapping/Abduction	5	5	Purse-snatching		0 0	1	
Total	29	20	Shoplifting	14	4 3	1	3
			Theft From Building		3 0		1
Group B Arrests			Theft From Coin Machine		0	1	_
Offense	Adult	Juvenile	Theft From Motor Vehicle Theft of Motor Vehicle Parts		4 0 2 0		
Bad Checks	0	0	All Other Larceny	5:			7
Curfew/Loitering/Vagrancy		4	Crimes Against Society	<u> </u>			
Disorderly Conduct	4	4 17	Animal Cruelty	C	0	0	0
DUI	12	0	Drug/Narcotic Violations	12			
Family-Non Violent	0	0	Drug Equipment Violations	11		2	1
			Betting/Wagering	C			
Liquor Law Violations	5 0	2 0	Operating/Promoting Gambling	0			
Peeping Tom		0	Gambling Equipment Violations Sports Tampering	C			
Trespass All Other Offenses	2 4	2	Pornography/Obscene Material				
			Prostitution	d	0	0	0
Total Group B	27	25	Prostitution Assisting/Promoting	C			
			Purchasing Prostitution	0	0		
			Weapon Law Violations Total Group A Offenses	242	51	24	-
			Total Group A Offenses	242	31	24	20

## **Grand Forks Police Department – 2018**

2018 Population Estimat	е	57,662		Offen	ises	Arre	ests
Offense Overview			Group A Offenses	Reported	Cleared	Adult	Juvenile
Offense Total		3,829	Crimes Against Persons				
Number Cleared		1,210	Murder	4	4	1	0
Percent Cleared		31.60 %	Negligent Manslaughter	1	0	0	0
reiceill Glealeu		31.00 /6	Kidnapping/Abduction	4 25	2	0 1	0 0
Group A Crimes per 100	,000	6,640.4	Rape Sodomy	3	1 1	1	0
population			Sexual Assault W/Object	1	0	0	0
Arrest Overview			Fondling	34	3	2	2
Total Arrests		1,682	Incest Statutory Rape	0 6	0 1	0 1	0 0
Adult Arrests		1,355	Aggravated Assault	100	45	33	3
			Simple Assault	447	205	155	29
Juvenile Arrests		327	Intimidation	133	50	25	4
Unknown Age		0	Stalking	170	14	11	1
Arrests per 100,000 popula	ation	2,917.0	Commercial Sex Acts	1	0	0	0
Arrests per 100,000 popul	ation	2,917.0	Involuntary Servitude	0	0	0	0
Average number offenses/	incident	1.20	Crimes Against Property			0	
			Arson	1		0	
Domestic Incident			Bribery Burglary	217		0 23	
Victims	_		Counterfeiting/Forgery	93	1	10	
Offense	Reported	Cleared	Destruction/Damage/Vandalism	461	1	30	
Murder	4	4	Embezzlement	17	7 6	8	1
Aggravated Assault	47	30	Extortion/Blackmail	9	0	0	0
Simple Assault	257	136	False Pretenses	67		7	0
Intimidation	29	10	Credit Card/ATM Fraud	73		1 0	
Stalking	53	2	Impersonation Welfare Fraud	1		0	
Rape	5	0	Wire Fraud	15		0	
Sodomy	2	1	Identity Theft	101	21	11	0
Sexual Assault W/Object	0	0	Hacking/Computer Invasion	18	0	0	-
Fondling	3	1	Motor Vehicle Theft	131		10	
Incest	0	0	Robbery Stolen Property Offenses	21		8 16	
Statutory Rape	2	0	Pocket-picking	42		0	
Kidnapping/Abduction	3	2	Purse-snatching			0	
Total	405	186	Shoplifting	233	136	135	18
			Theft From Building	114		9	5
Group B Arrests			Theft From Coin Machine	5		0	
Offense	Adult	Juvenile	Theft From Motor Vehicle Theft of Motor Vehicle Parts	203	1	11 0	
Bad Checks	O Addit	0	All Other Larceny	515	1	46	
		<i>0</i>	Crimes Against Society				
Curfew/Loitering/Vagrancy Disorderly Conduct	0 112	4 124	Animal Cruelty	5	1	0	0
· ·			Drug/Narcotic Violations	241		167	
DUI	118	0	Drug Equipment Violations	240		99	
Family-Non Violent	8	34	Betting/Wagering	0	0	0	0
Liquor Law Violations	77	18	Operating/Promoting Gambling	0	0	1	0
Peeping Tom	0	0	Gambling Equipment Violations	0	0	0	0 0
Trespass	44	0	Sports Tampering Pornography/Obscene Material	15	2	1	0
All Other Offenses	159	34	Prostitution	3	0	0	
Total Group B	518	214	Prostitution Assisting/Promoting	0	0	0	0
			Purchasing Prostitution	1	0	0	0
			Weapon Law Violations	29		14	
			Total Group A Offenses	3,829	1,210	837	113

## **Harvey Police Department – 2018**

2018 Population Estimat	е	1,715		Offer	ises	Arre	ests
Offense Overview			Group A Offenses	Reported	Cleared	Adult	Juvenile
Offense Total		43	Crimes Against Persons				
Number Cleared		16	Murder	0	0	0	0
Percent Cleared		37.21 %	Negligent Manslaughter	0	0	0	0
			Kidnapping/Abduction Rape	0	0	0	0 0
Group A Crimes per 100 population	,000	2,507.3	Sodomy	0	0	0	0
population			Sexual Assault W/Object	0	0	0	0
Arrest Overview			Fondling Incest	0	0	0 0	0 0
Total Arrests		18	Statutory Rape	0	0	0	0
Adult Arrests		17	Aggravated Assault	1	0	0	0
Juvenile Arrests		1	Simple Assault	5	2	2	0
Unknown Age		0	Intimidation Stalking	1 2	0	0 0	0 0
G		·	Commercial Sex Acts	0	0	0	0
Arrests per 100,000 popul	ation	1,049.6	Involuntary Servitude	0	0	0	0
			Crimes Against Property				
Average number offenses	incident	1.23	Arson		0	0	0
Domestic Incident			Bribery	(	0	0	0
Victims			Burglary		1 0	0	0
Offense	Reported	Cleared	Counterfeiting/Forgery		0	0	
Murder	0	0	Destruction/Damage/Vandalism Embezzlement		0 0	0	1
Aggravated Assault	0	0	Extortion/Blackmail		0 0	0	1
Simple Assault	2	2	False Pretenses			1	
Intimidation	0	0	Credit Card/ATM Fraud	(	0	0	0
Stalking	0	0	Impersonation	(	0	0	1
Rape	1	0	Welfare Fraud	(	1	0	1
Sodomy	0	0	Wire Fraud Identity Theft		0	0	1
Sexual Assault W/Object	0	0	Hacking/Computer Invasion		0 0	0	
Fondling	0	0	Motor Vehicle Theft		0	0	
Incest	0	0	Robbery	(	0	0	0
Statutory Rape	0	0	Stolen Property Offenses		2 2	1	
	0		Pocket-picking	(	0	0	
Kidnapping/Abduction		0	Purse-snatching Shoplifting		0	0	1
Total	3	2	Theft From Building		1 0	0	1
Crave B Asserts			Theft From Coin Machine		0	0	
Group B Arrests			Theft From Motor Vehicle	(	0	0	0
Offense	Adult	Juvenile	Theft of Motor Vehicle Parts		0	0	
Bad Checks	0	0	All Other Larceny	4	1 0	0	0
Curfew/Loitering/Vagrancy	0	0	Crimes Against Society				
Disorderly Conduct	0	0	Animal Cruelty	10	1	C	
DUI	2	0	Drug/Narcotic Violations Drug Equipment Violations	10		2	
Family-Non Violent	2	0	Betting/Wagering	0		0	
Liquor Law Violations	2	1	Operating/Promoting Gambling	0		C	
Peeping Tom	0	0	Gambling Equipment Violations	0	0	c	0
Trespass	0	0	Sports Tampering	0		C	-
All Other Offenses	1	0	Pornography/Obscene Material	0		0	-
Total Group B	7	1	Prostitution Prostitution Assisting/Promoting	0		0	1
			Purchasing Prostitution				1
			Weapon Law Violations	1	0	C	
			Total Group A Offenses	43	16	10	0

## **Hazen Police Department – 2018**

2018 Population Estimat	е	2,366		Offen	ses	Arre	ests
Offense Overview			Group A Offenses	Reported	Cleared	Adult	Juvenile
Offense Total		7	Crimes Against Persons				
Number Cleared		2	Murder	0	0	0	0
Percent Cleared		28.57 %	Negligent Manslaughter	0	0	0	0
i ercent Gleared		20.57 /6	Kidnapping/Abduction Rape	0	0	0	0 0
Group A Crimes per 100 population	,000	295.9	Sodomy	0	0	0	0
population			Sexual Assault W/Object	0	0	0	0
Arrest Overview			Fondling	0	0	0	0
Total Arrests		2	Incest Statutory Rape	0	0	0	0
Adult Arrests		2	Aggravated Assault	0	0	0	0
Juvenile Arrests		0	Simple Assault	2	1	1	0
		0	Intimidation	1	1	0	0
Unknown Age		U	Stalking Commercial Sex Acts	0 0	0	0	0 0
Arrests per 100,000 popul	ation	84.5	1	0	0	0	0
			Crimes Against Property				
Average number offenses	'incident	1.17	Arson		0	0	0
Domestic Incident			Bribery		0		
Victims			Burglary	:	L O	0	0
Offense	Reported	Cleared	Counterfeiting/Forgery	(		1	-
Murder	0	0	Destruction/Damage/Vandalism Embezzlement	= (	1	0	1
Aggravated Assault	0	0	Extortion/Blackmail		0 0		
Simple Assault	1	1	False Pretenses	(			1
Intimidation	1	1	Credit Card/ATM Fraud	(	0	0	0
Stalking	0	0	Impersonation	(		-	1
Rape	0	0	Welfare Fraud Wire Fraud	(		0	
Sodomy	0	0					1
Sexual Assault W/Object	0	0		(			1
Fondling	0	0	Motor Vehicle Theft	(		-	
Incest	0	0	Robbery	(		-	
Statutory Rape	0	0	Stolen Property Offenses Pocket-picking	(			
Kidnapping/Abduction	0	0	Purse-snatching			0	
Total	2	2	Shoplifting	(		0	
			Theft From Building	(		0	0
Group B Arrests			Theft From Coin Machine		0		
Offense	Adult	Juvenile	Theft From Motor Vehicle Theft of Motor Vehicle Parts	(			
Bad Checks	0	0	All Other Larceny				-
Curfew/Loitering/Vagrancy		0	Crimes Against Society			,	
Disorderly Conduct	0	0	Animal Cruelty	0	0	0	0
DUI	1	0	Drug/Narcotic Violations	0		0	0
Family-Non Violent	0	0	Drug Equipment Violations	0	0	0	
Liquor Law Violations	0	0	Betting/Wagering	0		0	
Peeping Tom	0	0	Operating/Promoting Gambling Gambling Equipment Violations	0		0	
Trespass	0	0	Sports Tampering	0		0	1
All Other Offenses	0	0	Pornography/Obscene Material	0	0	0	0
Total Group B	1	0	Prostitution	0	_	0	
Total Group D	· ·	J	Prostitution Assisting/Promoting	0		0	
			Purchasing Prostitution Weapon Law Violations	0			
			Total Group A Offenses	7			
				-	_		

#### <u>Jamestown Police Department – 2018</u>

2018 Population Estimate 15,378		15,378		Offen	ses	Arre	ests
Offense Overview			Group A Offenses	Reported	Cleared	Adult	Juvenile
Offense Total		1,120	Crimes Against Persons				
Number Cleared		495	Murder	1	1	1	0
Percent Cleared		44.20 %	Negligent Manslaughter	0	0	0	0
			Kidnapping/Abduction Rape	4 7	3 2	1 0	0 2
Group A Crimes per 100 population	,000	7,283.1	Sodomy	3	1	0	1
			Sexual Assault W/Object Fondling	0 11	0	0	0 0
Arrest Overview			Incest	0	0	0	0
Total Arrests		897	Statutory Rape	1	0	0	0
Adult Arrests		710	Aggravated Assault	24	18	12	1
Juvenile Arrests		187	Simple Assault Intimidation	167 51	105 23	79 7	7 3
Unknown Age		0	Stalking	51	1	0	0
Ŭ			Commercial Sex Acts	0	0	0	0
Arrests per 100,000 popula	ation	5,833.0	Involuntary Servitude	0	0	0	0
			Crimes Against Property				
Average number offenses/	incident	1.20	Arson	(	0	0	0
Domestic Incident			Bribery	(	0	0	0
Victims			Burglary	75	13	10	0
Offense	Reported	Cleared	Counterfeiting/Forgery	10		0	
Murder	. 1	1	Destruction/Damage/Vandalism	154		9	
Aggravated Assault	16	13	Embezzlement Extortion/Blackmail	9		0	-
Simple Assault	108	78	False Pretenses	12		1	
Intimidation	100	70 10	Credit Card/ATM Fraud	13		1	
			Impersonation	28	3 4	1	0
Stalking	1	0	Welfare Fraud	(	0	0	
Rape	2	1	Wire Fraud	19		0	
Sodomy	2	1	Identity Theft Hacking/Computer Invasion	(		0	
Sexual Assault W/Object	0	0	Motor Vehicle Theft	2:		4	1
Fondling	2	0	Robbery			0	-
Incest	0	0	Stolen Property Offenses	(		0	0
Statutory Rape	0	0	Pocket-picking	(	0	0	0
Kidnapping/Abduction	3	2	Purse-snatching	(		0	1
Total	147	106	Shoplifting	38		19	8
			Theft From Building Theft From Coin Machine	25		0	0
Group B Arrests			Theft From Motor Vehicle	45		2	
Offense	Adult	Juvenile	Theft of Motor Vehicle Parts		0	0	
Bad Checks	0	0	All Other Larceny	140	21	24	5
Curfew/Loitering/Vagrancy	0	4	Crimes Against Society				
Disorderly Conduct	21	28	Animal Cruelty	0	0	0	0
DUI	64	0	Drug/Narcotic Violations	113	103	61	17
Family-Non Violent	1	0	Drug Equipment Violations	128		86	
Liquor Law Violations	68	7	Betting/Wagering	0		0	
Peeping Tom	0	0	Operating/Promoting Gambling Gambling Equipment Violations	0	0	0	
· -	11	2	Sports Tampering	0	0		
Trespass		79	Pornography/Obscene Material	2	0	0	-
All Other Offenses	221		Prostitution	0		0	1
Total Group B	386	120	Prostitution Assisting/Promoting	1	1	1	. 0
			Purchasing Prostitution	0	0	0	-
			Weapon Law Violations	4 400	7	3	0
			Total Group A Offenses	1,120	495	324	67

## **Kenmare Police Department – 2018**

2018 Population Estimat	е	1,027		Offer	ses	Arre	ests
Offense Overview			Group A Offenses	Reported	Cleared	Adult	Juvenile
Offense Total		15	Crimes Against Persons				
Number Cleared		7	Murder	0	0	0	0
Percent Cleared		-	Negligent Manslaughter	0	0		0
Percent Cleared		46.67 %	Kidnapping/Abduction Rape	0	0	0	0 0
Group A Crimes per 100 population	0,000	1,460.6	Sodomy	0	0	0	0
Arrest Overview			Sexual Assault W/Object Fondling	0	0	0	0
Total Arrests		7	Incest Statutory Rape	0	0	0 0	0 0
Adult Arrests		6	Aggravated Assault	1	1	1	0
Juvenile Arrests		1	Simple Assault	4	3	3	0
Unknown Age		0	Intimidation Stalking	0	0	0	0 0
Omaiowii 7 igo		Ü	Commercial Sex Acts	0	0	0	0
Arrests per 100,000 popul	ation	681.6	Involuntary Servitude	0	0		0
	,	. ==	Crimes Against Property				
Average number offenses	/incident	1.07	Arson		0	0	0
Domestic Incident			Bribery	(	0	0	0
Victims			Burglary		0		1
Offense	Reported	Cleared	Counterfeiting/Forgery		0 0		1
Murder	0	0	Destruction/Damage/Vandalism Embezzlement		0 0		
Aggravated Assault	1	1	Extortion/Blackmail		0	0	
Simple Assault	0	0	False Pretenses	(	0	0	0
Intimidation	0	0	Credit Card/ATM Fraud		0		1
Stalking	0	0	Impersonation Welfare Fraud		0 0		
Rape	0	0	Wire Fraud		0 0	0	
Sodomy	0	0	Identity Theft		0		
Sexual Assault W/Object	0	0	Hacking/Computer Invasion	(	0	0	0
Fondling	0	0	Motor Vehicle Theft		0		1
Incest	0	0	Robbery Stolen Property Offenses		0 0	0	1
Statutory Rape	0	0	Pocket-picking		0 0		
Kidnapping/Abduction	0	0	Purse-snatching		0	0	
Total	1	1	Shoplifting	:	۱ 1	1	0
			Theft From Building		L 0		
Group B Arrests			Theft From Coin Machine Theft From Motor Vehicle		0 0		
Offense	Adult	Juvenile	Theft of Motor Vehicle Parts		. 0		
Bad Checks	0	0	All Other Larceny	(	0	0	0
Curfew/Loitering/Vagrancy		0	Crimes Against Society				
Disorderly Conduct	1	0	Animal Cruelty	C	0	0	0
DUI	0	0	Drug/Narcotic Violations	1	0	0	1
Family-Non Violent	0	0	Drug Equipment Violations	1			1
Liquor Law Violations	0	0	Betting/Wagering Operating/Promoting Gambling				
Peeping Tom	0	0	Gambling Equipment Violations				
Trespass	0	0	Sports Tampering				
All Other Offenses	0	0	Pornography/Obscene Material	C	0	0	0
Total Group B	1	0	Prostitution	C	1		_
Total Group B		Ū	Prostitution Assisting/Promoting	C		0	
			Purchasing Prostitution Weapon Law Violations	1	0	0	
			Total Group A Offenses	15		5	

## <u>Killdeer Police Department – 2018</u>

2018 Population Estimate	•	1,219		Offer	ses	Arre	ests
Offense Overview			Group A Offenses	Reported	Cleared	Adult	Juvenile
Offense Total		69	Crimes Against Persons				
Number Cleared		27	Murder	0	0	0	0
Percent Cleared		39.13 %	Negligent Manslaughter	0	0	1	0
			Kidnapping/Abduction Rape	0	0	0 0	0 0
Group A Crimes per 100 population	,000	5,660.4	Sodomy	0	0	1	0
population			Sexual Assault W/Object	0	0	1	0
Arrest Overview			Fondling	0	0	1	0
Total Arrests		43	Incest Statutory Rape	0	0	0	0
Adult Arrests		34	Aggravated Assault	1	1	1	0
Juvenile Arrests		9	Simple Assault	9	1	0	1
Unknown Age		0	Intimidation	8	5	1	2
Olikilowii Age		O	Stalking Commercial Sex Acts	5 0	4	4 0	0
Arrests per 100,000 popula	ation	3,527.5	Involuntary Servitude	0	0	1	0
			Crimes Against Property				
Average number offenses/	incident	1.13	Arson		0	0	0
Domestic Incident			Bribery	(	0	0	0
Victims			Burglary		1 0		
Offense	Reported	Cleared	Counterfeiting/Forgery Destruction/Damage/Vandalism		2 0 7 0		
Murder	0	0	Embezzlement		0		_
Aggravated Assault	0	0	Extortion/Blackmail		0	0	0
Simple Assault	4	0	False Pretenses		1 1		1
Intimidation	1	1	Credit Card/ATM Fraud Impersonation		0 0		-
Stalking	4	4	Welfare Fraud		0 0		
Rape	0	0	Wire Fraud		0		-
Sodomy	0	0	Identity Theft		1 0		
Sexual Assault W/Object	0	0	Hacking/Computer Invasion		0 0		-
Fondling	0	0	Motor Vehicle Theft Robbery		0 0		-
Incest	0	0	Stolen Property Offenses		2 1		_
Statutory Rape	0	0	Pocket-picking		0	0	0
Kidnapping/Abduction	0	0	Purse-snatching		0		_
Total	9	5	Shoplifting Theft From Building		0 L 0		
O D. A(-			Theft From Coin Machine		0		
Group B Arrests			Theft From Motor Vehicle		1 0	0	0
Offense	Adult	Juvenile	Theft of Motor Vehicle Parts		0		
Bad Checks	0	0	All Other Larceny Crimes Against Society	1.	6	5	2
Curfew/Loitering/Vagrancy		0					
Disorderly Conduct	4	0	Animal Cruelty Drug/Narcotic Violations	1 2			
DUI	6	0	Drug Equipment Violations	4			0
Family-Non Violent		4	Betting/Wagering	0	0	0	0
Liquor Law Violations	1	0	Operating/Promoting Gambling	0			
Peeping Tom	0	0	Gambling Equipment Violations Sports Tampering	0			
Trespass All Other Offenses	2	0	Pornography/Obscene Material				
	17	4	Prostitution	0	0	0	0
Total Group B	1/	4	Prostitution Assisting/Promoting	0	0		1
			Purchasing Prostitution Weapon Law Violations	0	0	0	
			Total Group A Offenses	69	27	17	
				33			

## <u>LaMoure Police Department\* – 2018</u>

2018 Population Estimat	е	N/A		Offen	ses	Arre	ests
Offense Overview			Group A Offenses	Reported	Cleared	Adult	Juvenile
Offense Total		3	Crimes Against Persons				
Number Cleared		1	Murder	0	0	0	0
		22.22.0/	Negligent Manslaughter	0	0	0	0
Percent Cleared		33.33 %	Kidnapping/Abduction	0	0	0	0
Group A Crimes per 100 population	,000	N/A	Rape Sodomy	0 0	0	0 0	0 0
			Sexual Assault W/Object Fondling	0 0	0	0 0	0 0
Arrest Overview			Incest	0	0	0	0
Total Arrests		6	Statutory Rape	0	0	0	0
Adult Arrests		6	Aggravated Assault Simple Assault	0 0	0	0 0	0 0
Juvenile Arrests		0	Intimidation	1	1	1	0
Unknown Age		0	Stalking	0	0	0	0
			Commercial Sex Acts	0	0	0	0
Arrests per 100,000 popul	ation	N/A	interaction y service ac	0	0	0	0
Average number offenses	/incident	1.00	Crimes Against Property				
			Arson	(		0	
Domestic Incident			Bribery	(		0	
Victims	_		Burglary Counterfeiting/Forgery			0	
Offense	Reported	Cleared	Destruction/Damage/Vandalism			0	
Murder	0	0	Embezzlement	(		0	0
Aggravated Assault	0	0	Extortion/Blackmail	(		0	
Simple Assault	0	0	False Pretenses Credit Card/ATM Fraud	(		0	
Intimidation	1	1	Impersonation			0	
Stalking	0	0	Welfare Fraud			0	
Rape	0	0	Wire Fraud	(	0	0	0
Sodomy	0	0	Identity Theft	(		0	
Sexual Assault W/Object	0	0	Hacking/Computer Invasion	(		0	
Fondling	0	0	Motor Vehicle Theft Robbery			0	
Incest	0	0	Stolen Property Offenses			0	_
Statutory Rape	0	0	Pocket-picking	(	0	0	0
Kidnapping/Abduction	0	0	Purse-snatching	(	1	0	0
Total	1	1	Shoplifting	1	- T	0	1
			Theft From Building Theft From Coin Machine		0 0	0	
Group B Arrests			Theft From Motor Vehicle	(		0	0
Offense	Adult	Juvenile	Theft of Motor Vehicle Parts	(	0	0	0
Bad Checks	0	0	All Other Larceny	(	0	0	0
Curfew/Loitering/Vagrancy	, O	0	Crimes Against Society				
Disorderly Conduct	0	0	Animal Cruelty	0		0	
DUI	4	0	Drug/Narcotic Violations	0		0	_
Family-Non Violent	0	0	Drug Equipment Violations Betting/Wagering	0	_	0	0
Liquor Law Violations	0	0	Operating/Promoting Gambling			0	0
Peeping Tom	0	0	Gambling Equipment Violations	0		0	
Trespass	0	0	Sports Tampering	0	0	0	0
All Other Offenses	1	0	Pornography/Obscene Material	1	0	0	0
Total Group B	5	0	Prostitution	0		0	0
*Reported Partial Year			Prostitution Assisting/Promoting Purchasing Prostitution	0		0	
Toponou i unuai i cui			Weapon Law Violations	0		0	
			Total Group A Offenses	3	1	1	0

## <u>Lincoln Police Department – 2018</u>

2018 Population Estimat	e	3,956		Offen	ises	Arre	ests
Offense Overview			Group A Offenses	Reported	Cleared	Adult	Juvenile
Offense Total		133	Crimes Against Persons				
Number Cleared		91	Murder	0	0	0	0
Percent Cleared		68.42 %	Negligent Manslaughter	0	0	0	0
			Kidnapping/Abduction Rape	1 0	0	0	0
Group A Crimes per 100 population	,000	3,362.0	Sodomy Sexual Assault W/Object	0	0	0	0
Arrest Overview			Fondling Incest	2	0	0	0 0
Total Arrests		103	Statutory Rape	0	0	0	0
Adult Arrests		84	Aggravated Assault	2	0	0	0
Juvenile Arrests		19	Simple Assault Intimidation	15 0	12 0	7 0	1 0
Unknown Age		0	Stalking	2	0	0	0
-			Commercial Sex Acts	0	0	0	0
Arrests per 100,000 popul	ation	2,603.6	Involuntary Servitude	0	0	0	0
A	// ! - ! - · - · ·	4 40	Crimes Against Property				
Average number offenses	incident	1.49	Arson	(	0	0	0
Domestic Incident			Bribery	(	0	0	0
Victims			Burglary		3 2	1	0
Offense	Reported	Cleared	Counterfeiting/Forgery		5 4	5	0
Murder	0	0	Destruction/Damage/Vandalism Embezzlement		7 3 0 0	1 0	1 0
Aggravated Assault	2	0	Extortion/Blackmail		0 0	0	0
Simple Assault	11	8	False Pretenses	:	1 1	1	0
Intimidation	0	0	Credit Card/ATM Fraud	:	1 0	0	0
Stalking	1	0	Impersonation		0		0
Rape	0	0	Welfare Fraud		0		0
Sodomy	0	0	Wire Fraud Identity Theft	10	0 0	0	0
Sexual Assault W/Object	0	0	Hacking/Computer Invasion		1 0		
Fondling	2	0	Motor Vehicle Theft	:	1 0	0	0
Incest	0	0	Robbery		0		0
Statutory Rape	0	0	Stolen Property Offenses		2 2	1	0
Kidnapping/Abduction	0	0	Pocket-picking Purse-snatching		0 0	0	0
Total	16	8	Shoplifting	· ·			0
Total	10	Ů	Theft From Building	3	3 0	0	0
Group B Arrests			Theft From Coin Machine	(	0	0	0
	A duilt	luvanila	Theft From Motor Vehicle		1 0		
Offense	Adult	Juvenile	Theft of Motor Vehicle Parts All Other Larceny		0 7 1	0	
Bad Checks	0	0	Crimes Against Society		,	U	U
Curfew/Loitering/Vagrancy		0					
Disorderly Conduct	0	0	Animal Cruelty Drug/Narcotic Violations	31		0 21	
DUI	23	0	Drug Equipment Violations	35			
Family-Non Violent	0	8	Betting/Wagering	0		0	
Liquor Law Violations	4	2	Operating/Promoting Gambling	0		0	
Peeping Tom _	0	0	Gambling Equipment Violations	0		0	1 1
Trespass	0	1	Sports Tampering Pornography/Obscene Material	0		0	
All Other Offenses	5	0	Prostitution	0		0	
Total Group B	32	11	Prostitution Assisting/Promoting	0		0	1
			Purchasing Prostitution	0	0	0	0
			Weapon Law Violations	1			
			Total Group A Offenses	133	91	52	8

## <u>Lisbon Police Department – 2018</u>

2018 Population Estimate	e	2,063		Offen	ses	Arre	ests
Offense Overview			Group A Offenses	Reported	Cleared	Adult	Juvenile
Offense Total		104	Crimes Against Persons				
Number Cleared		5	Murder	0	0	0	0
Percent Cleared		4.81 %	Negligent Manslaughter	0	0	0	0
reiteili Glealeu		4.01 /0	Kidnapping/Abduction	0 0	0	0 0	0
Group A Crimes per 100 population	,000	5,041.2	Rape Sodomy	0	0	0	0
			Sexual Assault W/Object	0	0	0	0
Arrest Overview			Fondling Incest	3 0	0	0	0
Total Arrests		7	Statutory Rape	2	0	0	0
Adult Arrests		7	Aggravated Assault	1	0	0	0
Juvenile Arrests		0	Simple Assault Intimidation	18 3	1	1 0	0
Unknown Age		0	Stalking	3	0	0	0
			Commercial Sex Acts	0	0	0	0
Arrests per 100,000 popula	ation	339.3	Involuntary Servitude	0	0	0	0
Average number offenses	(in aid ant	1.17	Crimes Against Property				
Average number offenses/	incident	1.17	Arson	:	1 0	0	0
Domestic Incident			Bribery	(	0	0	
Victims			Burglary		0	0	
Offense	Reported	Cleared	Counterfeiting/Forgery Destruction/Damage/Vandalism	23		0	1
Murder	0	0	Embezzlement		0 0	0	
Aggravated Assault	0	0	Extortion/Blackmail		0	0	
Simple Assault	10	1	False Pretenses	3	3 1	1	0
Intimidation	2	0	Credit Card/ATM Fraud		1 0	0	-
Stalking	0	0	Impersonation		0	0	
Rape	0	0	Welfare Fraud Wire Fraud	(	0 0	0	1
Sodomy	0	0	Identity Theft	)		0	
Sexual Assault W/Object	0	0	Hacking/Computer Invasion	(		0	
Fondling	0	0	Motor Vehicle Theft		0	0	
Incest	0	0	Robbery	(		0	1
Statutory Rape	0	0	Stolen Property Offenses Pocket-picking		0 0	0	1
Kidnapping/Abduction	0	0	Purse-snatching		0 0	0	0
Total	12	1	Shoplifting	3	3 0	0	
			Theft From Building	12	0	0	0
Group B Arrests			Theft From Coin Machine		0	0	1
Offense	Adult	Juvenile	Theft From Motor Vehicle Theft of Motor Vehicle Parts		0 0	0	1
		0 O	All Other Larceny	13		0	
Bad Checks	. 0	0	Crimes Against Society				
Curfew/Loitering/Vagrancy		Ĭ	Animal Cruelty	C	0	0	0
Disorderly Conduct	0	0	Drug/Narcotic Violations	2		2	
DUI	1	0	Drug Equipment Violations	3		0	
Family-Non Violent	0	0	Betting/Wagering	C	0	0	0
Liquor Law Violations	1	0	Operating/Promoting Gambling	C		0	
Peeping Tom	0	0	Gambling Equipment Violations	0		0	
Trespass	0	0	Sports Tampering Pornography/Obscene Material	0		0	
All Other Offenses	1	0	Prostitution			0	
Total Group B	3	0	Prostitution Assisting/Promoting	C		0	
			Purchasing Prostitution	C		0	
			Weapon Law Violations	104		0	
			Total Group A Offenses	104	5	4	0

## **Mandan Police Department – 2018**

2018 Population Estimat	е	22,743		Offen	ises	Arre	ests
Offense Overview			Group A Offenses	Reported	Cleared	Adult	Juvenile
Offense Total		2,057	Crimes Against Persons				
Number Cleared		854	Murder	0	0	0	0
Percent Cleared		41.52 %	Negligent Manslaughter	0	0	0	0
			Kidnapping/Abduction Rape	6 5	5 2	0 1	0 2
Group A Crimes per 100 population	,000	9,044.5	Sodomy	1	0	0	0
Arrest Overview			Sexual Assault W/Object Fondling	0 35	0 8	0 2	0 3
Total Arrests		1,176	Incest	0	0	0	0
		•	Statutory Rape Aggravated Assault	0 70	0 51	0 40	0 3
Adult Arrests		953	Simple Assault	238	128	82	18
Juvenile Arrests		223	Intimidation	68	45	30	4
Unknown Age		0	Stalking	133	9	6	0
400000		5 4 <b>7</b> 0 0	Commercial Sex Acts	0	0	0	0
Arrests per 100,000 popula	ation	5,170.8	Involuntary Servitude	0	0	0	0
Average number offenses/	incident	1.21	Crimes Against Property				
Average number enemices	moldent	1.21	Arson	(	3 1	1	0
Domestic Incident			Bribery	(		0	
Victims			Burglary	107		7	
Offense	Reported	Cleared	Counterfeiting/Forgery Destruction/Damage/Vandalism	48 161		5 12	
Murder	0	0	Embezzlement	10.		2	
Aggravated Assault	40	35	Extortion/Blackmail			0	
Simple Assault	143		False Pretenses	1:		9	
Intimidation	25	20	Credit Card/ATM Fraud	15	0	1	0
Stalking	40	4	Impersonation	í		0	
ŭ	3	1	Welfare Fraud	(		0	
Rape		'	Wire Fraud	19		0	
Sodomy	0	0	Identity Theft Hacking/Computer Invasion	30		2	
Sexual Assault W/Object	0	0	Motor Vehicle Theft	110		7	
Fondling	10	4	Robbery			4	
Incest	0	0	Stolen Property Offenses	14	1 13	9	0
Statutory Rape	0	0	Pocket-picking	(	0	0	0
Kidnapping/Abduction	5	4	Purse-snatching	(		0	
Total	266	168		65		35	
			Theft From Building Theft From Coin Machine	1:		0	
Group B Arrests			Theft From Motor Vehicle	35		2	
Offense	Adult	Juvenile	Theft of Motor Vehicle Parts	),		0	
Bad Checks	0	0	All Other Larceny	378		53	
Curfew/Loitering/Vagrancy		4	Crimes Against Society				
Disorderly Conduct	32	20	Animal Cruelty	3	0	0	0
DUI	116	4	Drug/Narcotic Violations	202		129	
		35	Drug Equipment Violations	216	193	87	10
Family-Non Violent	16		Betting/Wagering	0	0	0	
Liquor Law Violations	49	26	Operating/Promoting Gambling	0		0	
Peeping Tom	0	0	Gambling Equipment Violations	0		0	
Trespass	31	2	Sports Tampering Pornography/Obscene Material	0 8		0	
All Other Offenses	158	29	Prostitution	0		0	
Total Group B	402	117	Prostitution Assisting/Promoting	0		0	
			Purchasing Prostitution	1		0	
			Weapon Law Violations	37	30	25	5
			Total Group A Offenses	2,057	854	551	106

## <u>Medora Police Department – 2018</u>

2018 Population Estimate	9	135		Offer	ises	Arre	ests
Offense Overview			Group A Offenses	Reported	Cleared	Adult	Juvenile
Offense Total		0	Crimes Against Persons				
Number Cleared		0	Murder	0	0	0	0
Percent Cleared		0.00 %	Negligent Manslaughter	0	0	0	0
			Kidnapping/Abduction Rape	0	0	0	0 0
Group A Crimes per 100 population	,000	0.0	Sodomy	0	0	0	
population			Sexual Assault W/Object	0	0	0	0
Arrest Overview			Fondling 	0	0	0	0
Total Arrests		0	Incest Statutory Rape	0	0	0	0 0
Adult Arrests		0	Aggravated Assault	0	0	0	
Juvenile Arrests		0	Simple Assault	0	0	0	0
		· ·	Intimidation	0	0	0	0
Unknown Age		0	Stalking Commercial Sex Acts	0	0	0	0 0
Arrests per 100,000 popula	ation	0.0	Involuntary Servitude	0	0	0	
			Crimes Against Property				
Average number offenses/	incident	0.00	Arson		0 0	0	0
Domestic Incident			Bribery		0	0	
Victims			Burglary	(	0	0	0
Offense	Reported	Cleared	Counterfeiting/Forgery		0		
Murder	0	0	Destruction/Damage/Vandalism Embezzlement		0 0		
Aggravated Assault	0	0	Extortion/Blackmail			0	
Simple Assault	0	0	False Pretenses	(	0	0	0
Intimidation	0	0	Credit Card/ATM Fraud		0		
Stalking	0	0	Impersonation Welfare Fraud		0 0		
Rape	0	0	Wire Fraud			0	
Sodomy	0	0	Identity Theft		0		
Sexual Assault W/Object	0	0	Hacking/Computer Invasion	(	0		
Fondling	0	0	Motor Vehicle Theft		0		1
Incest	0	0	Robbery Stolen Property Offenses	(		0	
Statutory Rape	0	0	Pocket-picking		0	0	1
Kidnapping/Abduction	0	0	Purse-snatching	(	0	0	0
Total	0	0	Shoplifting	(			1
			Theft From Building Theft From Coin Machine		0 0	0	
Group B Arrests			Theft From Motor Vehicle			_	
Offense	Adult	Juvenile	Theft of Motor Vehicle Parts	(	0	0	0
Bad Checks	0	0	All Other Larceny	(	0	0	0
Curfew/Loitering/Vagrancy	0	0	Crimes Against Society				
Disorderly Conduct	0	0	Animal Cruelty	C		0	
DUI	0	0	Drug/Narcotic Violations	0			
Family-Non Violent	0	0	Drug Equipment Violations Betting/Wagering			0	
Liquor Law Violations	0	0	Operating/Promoting Gambling	C		0	
Peeping Tom	0	0	Gambling Equipment Violations	C	0	0	0
Trespass	0	0	Sports Tampering	C			1
All Other Offenses	0	0	Pornography/Obscene Material Prostitution	C		0	0
Total Group B	0	0	Prostitution Assisting/Promoting			0	
			Purchasing Prostitution	C		0	,
			Weapon Law Violations	C			
			Total Group A Offenses	O	0	0	0

#### <u>Minot Police Department – 2018</u>

Number Cleared	2018 Population Estimate	9	48,829		Offen	ses	Arre	ests
Number Cleared	Offense Overview			Group A Offenses	Reported	Cleared	Adult	Juvenile
Number Cleared	Offense Total		2,710	Crimes Against Persons				
Percent Cleared	Number Cleared		1,169					0
Rape   20   3   1   0   0   0   0   0   0   0   0   0	Percent Cleared		•	= = =			1	0
Sadamy				=				0
Arrest Overview		,000	5,550.0	Sodomy	1	0		0
Total Arrests   1,468   Adult Arrests   1,298   Aggravated Assault   96   49   31   1   1   1   1   1   1   1   1	Arrest Overview			=				1
Adult Arrests	Total Arrests		1.468					0
Juvenile Arrests			•					6
Unknown Age			•	Simple Assault	271	168	117	12
Arrests per 100,000 population			_				14	2
Arrests per 100,000 population	Unknown Age		0	<u> </u>			3	0
Average number offenses/incident	Arrests per 100.000 popula	ation	3.006.4					0
Average number offenses/incident   1.23   Arson   6   1   0   0   Composition   Comp			2,000		U	- U	U	0
Domestic Incident Victims   Simple Assault   Simple Ass	Average number offenses/	incident	1.23			1	0	0
Surglary   219   29   15   15   15   15   15   15   15   1								1
Offense         Reported         Cleared         Counterfeiting/Forgery         78         10         3         0           Murder         0         0         Destruction/Damage/Vandalism         203         41         10         33           Aggravated Assault         53         36         Exberteness         63         18         14         0				•				
Destruction/Damage/Vandalism   203   41   10   3   3   3   3   3   3   3   3   3		Deported	Cleared	- '				
Aggravated Assault 53 36   Simple Assault 171 114   False Pretenses 63 18 14   Color of Color		<u> </u>			203	41	10	3
Simple Assault         171         114         False Pretenses         63         18         14         0           Stalking         4         0         Credit Card/ATM Fraud         51         3         1         0           Rape         3         0         Welfare Fraud         0         0         0         0         0           Scodomy         0<					8	0	0	-
Intimidation		53	36	•				0
Immeriation   15	· ·	171	114					
Stalking         4         0         Welfare Fraud         0	Intimidation	15	7	· ·			1	
Rape   3	Stalking	4	0	l '				
Sexual Assault W/Object         0         0         Hacking/Computer Invasion         0	Rape	3	0		2	0	0	0
Motor Vehicle Theft   186	Sodomy	0	0	Identity Theft	(	0	0	0
Robbery   18	Sexual Assault W/Object	0	0					
Statutory Rape	Fondling	7	1					2
Statutory Rape         0         0         0         Pocket-picking         2         1         0<	Incest	0	0	*				
Note   Purse-snatching   Color   Col	Statutory Rape	0	0					
Shoplifting   188   80   74   166   766	Kidnapping/Abduction	4	3					0
Theft From Coin Machine	Total	257	161		188	80	74	16
Group B Arrests         Adult Juvenile         Theft From Motor Vehicle         122         11         10         1           Bad Checks         0 </td <td></td> <td></td> <td></td> <td>_</td> <td>28</td> <td>3 4</td> <td></td> <td></td>				_	28	3 4		
Theft From Motor Vehicle   122   11   10   1	Group B Arrests					_		0
Bad Checks         0         0         All Other Larceny         277         40         31         66           Curfew/Loitering/Vagrancy         0         0         Crimes Against Society           Disorderly Conduct         20         49         Animal Cruelty         3         1         1         0           DUI         287         5         Family-Non Violent         1         0         1         0         1         0         1         0         1         0         1         0         1         5         1         1         1         0		Δdult	luvenile					
Curfew/Loitering/Vagrancy 0 0 0 0 0 0 0 0 0 0 0 0 0 0 0 0 0 0 0								
Disorderly Conduct 20 49 DUI 287 5 Family-Non Violent 1 0 Liquor Law Violations 42 17 Peeping Tom 0 0 0 Trespass 79 3 All Other Offenses 177 14 Total Group B 606 88					277	10	31	Ü
DUI         287         5           Family-Non Violent         1         0           Liquor Law Violations         42         17           Peeping Tom         0         0           Trespass         79         3           All Other Offenses         177         14           Total Group B         606         88    Drug/Narcotic Violations  292  283  189  260  247  111  5  8etting/Wagering  0 0 0 0 0 0 0 0 0 0 0 0 0 0 0 0 0 0 0			_			4		
Family-Non Violent 1 0 Liquor Law Violations 42 17 Peeping Tom 0 0 0 0 0 0 0 0 0 0 0 0 0 0 0 0 0 0 0	*		-	•			1	
Betting/Wagering				_				
Liquor Law Violations       42       17       Operating/Promoting Gambling       0	•		,					
Trespass         79         3         Sports Tampering         0         0         0         0           All Other Offenses         177         14         Pornography/Obscene Material         8         1         1         1         0           Total Group B         606         88         1         1         1         0         0         0         0         0           Prostitution Assisting/Promoting         0         0         0         0         0         0           Purchasing Prostitution         0         0         0         0         0           Weapon Law Violations         47         41         23         0	Liquor Law Violations		17	Operating/Promoting Gambling	0	0	0	0
Pornography/Obscene Material   Prostitution   Pro					-		-	1 1
Total Group B         606         88           Prostitution Assisting/Promoting         0         0         0         0         0           Purchasing Prostitution         0         0         0         0         0           Weapon Law Violations         47         41         23         0	Trespass		3					
Total Group B         606         88         Prostitution Assisting/Promoting         0         0         0         0           Purchasing Prostitution         0         0         0         0         0           Weapon Law Violations         47         41         23         0	All Other Offenses	177	14					
Purchasing Prostitution 0 0 0 0 0 0 0 0 0 0 0 0 0 0 0 0 0 0 0	Total Group B	606	88		_			
Weapon Law Violations 47 41 23 C	2111							
Total Group A Offenses 2,710 1,169 692 82								
				Total Group A Offenses	2,710	1,169	692	82

## Napoleon Police Department – 2018

2018 Population Estimat	9	773		Offen	ses	Arre	ests
Offense Overview			Group A Offenses	Reported	Cleared	Adult	Juvenile
Offense Total		18	Crimes Against Persons				
Number Cleared		14	Murder	0	0	0	0
Percent Cleared		77.78 %	Negligent Manslaughter	0	0	0	0
			Kidnapping/Abduction Rape	0 0	0	0	0 0
Group A Crimes per 100 population	,000	2,328.6	Sodomy	0	0	0	0
Arrest Overview			Sexual Assault W/Object Fondling	0 0	0	0 0	0
Total Arrests		16	Incest	0	0	0	0
Adult Arrests		15	Statutory Rape Aggravated Assault	0 0	0	0	0
			Simple Assault	5	4	3	0
Juvenile Arrests		1	Intimidation	2	1	1	0
Unknown Age		0	Stalking	0	0	0	0
Arrests per 100,000 popula	ation	2,069.9	Commercial Sex Acts	0	0	0	0
7.110313 por 100,000 popul	20011	2,000.9	Involuntary Servitude Crimos Against Property	0	0	0	0
Average number offenses/	incident	1.38	Crimes Against Property				
-			Arson	(		0	
Domestic Incident Victims			Bribery Burglary		0 0		
	Demonstrat	Oleaned	Counterfeiting/Forgery				1
Offense	Reported	Cleared	Destruction/Damage/Vandalism	2	1	1	
Murder	0	0	Embezzlement	(		-	-
Aggravated Assault	0	0	Extortion/Blackmail	(			
Simple Assault	4	4	False Pretenses		0		
Intimidation	0	0	Credit Card/ATM Fraud Impersonation				-
Stalking	0	0	Welfare Fraud				
Rape	0	0	Wire Fraud	(	0	0	0
Sodomy	0	0	Identity Theft	(	0	0	0
Sexual Assault W/Object	0	0	Hacking/Computer Invasion	(			
Fondling	0	0	Motor Vehicle Theft	(			
Incest	0	0	Robbery Stolen Property Offenses	(	1		
Statutory Rape	0	0	Pocket-picking		1		
Kidnapping/Abduction	0	0	Purse-snatching		0	0	0
Total	4	4	Shoplifting	(	0	0	0
			Theft From Building		. 0		
Group B Arrests			Theft From Coin Machine Theft From Motor Vehicle	(			
Offense	Adult	Juvenile	Theft of Motor Vehicle Parts	(			
Bad Checks	0	0	All Other Larceny				
Curfew/Loitering/Vagrancy		0	Crimes Against Society			•	
Disorderly Conduct	0	0	Animal Cruelty	0	0	0	0
•	1	0	Drug/Narcotic Violations	4	4	5	
DUI Family Non Violent	1	4	Drug Equipment Violations	3	3	0	0
Family-Non Violent	0	1	Betting/Wagering	0	0	0	
Liquor Law Violations	1	0	Operating/Promoting Gambling	0	0	0	
Peeping Tom	0	0	Gambling Equipment Violations Sports Tampering	0	0	0	
Trespass	1	0	Pornography/Obscene Material	0	0	0	
All Other Offenses	2	0	Prostitution	0	0	0	0
Total Group B	5	1	Prostitution Assisting/Promoting	0	0	0	0
			Purchasing Prostitution	0	0	0	-
			Weapon Law Violations	1	1	0	
			Total Group A Offenses	18	14	10	0

#### ND State College of Science PD – 2018

2018 Population Estimate	9	N/A		Offen	ises	Arre	ests
Offense Overview			Group A Offenses	Reported	Cleared	Adult	Juvenile
Offense Total		20	Crimes Against Persons				
Number Cleared		4	Murder	0	0	0	0
Percent Cleared		20.00 %	Negligent Manslaughter	0	0	0	0
Percent Cleared		20.00 %	Kidnapping/Abduction	0	0	0	0 0
Group A Crimes per 100 population	,000	N/A	Rape Sodomy	0	0	0	0
Arrest Overview			Sexual Assault W/Object Fondling	0 0	0	0 0	0 0
Total Arrests		7	Incest Statutory Rape	0	0	0 0	0 0
Adult Arrests		7	Aggravated Assault	0	0	0	0
Juvenile Arrests		0	Simple Assault	2	1	1	0
		· ·	Intimidation	0	0	0	0
Unknown Age		0	Stalking	0	0	0	0
Arrests per 100,000 popula	ation	N/A	Commercial Sex Acts Involuntary Servitude	0	0	0	0 0
, ,			Crimes Against Property		U	· · ·	J
Average number offenses/	incident	1.00	Arson		0 0	0	0
			Bribery			0	
Domestic Incident Victims			Burglary		0		
Offense	Reported	Cleared	Counterfeiting/Forgery	(	0	0	0
	<u> </u>		Destruction/Damage/Vandalism	8			
Murder	0	0	Embezzlement	(			
Aggravated Assault	0	0	Extortion/Blackmail False Pretenses	(		0	
Simple Assault	0	0	Credit Card/ATM Fraud	1			
Intimidation	0	0	Impersonation	(			
Stalking	0	0	Welfare Fraud	(	0	0	0
Rape	0	0	Wire Fraud	(		0	
Sodomy	0	0	Identity Theft	(			
Sexual Assault W/Object	0	0	Hacking/Computer Invasion  Motor Vehicle Theft		0 0		
Fondling	0	0	Robbery				
Incest	0	0	Stolen Property Offenses	(	0	0	0
Statutory Rape	0	0	Pocket-picking	(	0	0	0
Kidnapping/Abduction	0	0	Purse-snatching	(		0	
Total	0	0	Shoplifting Theft From Building		•		
			Theft From Coin Machine		0 0	0	
Group B Arrests			Theft From Motor Vehicle				
Offense	Adult	Juvenile	Theft of Motor Vehicle Parts	(	0	0	0
Bad Checks	0	0	All Other Larceny	(	5 1	1	0
Curfew/Loitering/Vagrancy	0	0	Crimes Against Society				
Disorderly Conduct	0	0	Animal Cruelty	C	0	0	0
DUI	1	0	Drug/Narcotic Violations	0			
Family-Non Violent	0	0	Drug Equipment Violations	2			
Liquor Law Violations	0	0	Betting/Wagering Operating/Promoting Gambling	0		0	
Peeping Tom	0	0	Gambling Equipment Violations			0	
Trespass	1	0	Sports Tampering	0			
All Other Offenses	1	0	Pornography/Obscene Material	o	0	0	0
Total Group B	3	0	Prostitution	0		0	
Total Group D	J	ŭ	Prostitution Assisting/Promoting	0		0	
			Purchasing Prostitution Weapon Law Violations	0	1	0	
			Total Group A Offenses	20			

## ND State University PD - 2018

2018 Population Estimate	•	N/A		Offen	ses	Arre	ests
Offense Overview			Group A Offenses	Reported	Cleared	Adult	Juvenile
Offense Total		157	Crimes Against Persons				
Number Cleared		43	Murder	0	0	0	0
Percent Cleared		27.39 %	Negligent Manslaughter	0	0	0	0
i ercent Oleared		21.55 /6	Kidnapping/Abduction Rape	0 0	0	0	0
Group A Crimes per 100	,000	N/A	Sodomy	0	0	0	0
population			Sexual Assault W/Object	0	0	0	0
Arrest Overview			Fondling	5	0	0	0
Total Arrests		92	Incest	0	0	0	0
			Statutory Rape Aggravated Assault	0 0	0	0	0
Adult Arrests		80	Simple Assault	3	1	1	0
Juvenile Arrests		2	Intimidation	2	0	0	0
Unknown Age		0	Stalking	0	0	0	0
A		N1/A	Commercial Sex Acts	0	0	0	0
Arrests per 100,000 popula	ation	N/A	Involuntary Servitude	0	0	0	0
Average number offenses/	incident	1.14	Crimes Against Property				
			Arson		0	0	_
Domestic Incident			Bribery		0	-	_
Victims			Burglary Counterfeiting/Forgery		0 0		
Offense	Reported	Cleared	Destruction/Damage/Vandalism	26		2	_
Murder	0	0	Embezzlement	(	0	0	0
Aggravated Assault	0	0	Extortion/Blackmail	(	0	0	0
Simple Assault	3	1	False Pretenses		0		
Intimidation	0	0	Credit Card/ATM Fraud Impersonation		1 0	1 0	_
Stalking	0	0	Welfare Fraud		0 0	0	_
Rape	0	0	Wire Fraud		3 0		_
Sodomy	0	0	Identity Theft	(	0	0	0
Sexual Assault W/Object	0	0			0	1	_
Fondling	0	0	Motor Vehicle Theft			-	_
Incest	0	0	Robbery Stolen Property Offenses		0 0		_
Statutory Rape	0	0	Pocket-picking		0 0		
Kidnapping/Abduction	0	0	Purse-snatching	(		0	0
Total	3	1	Shoplifting	(	0	0	0
			Theft From Building		1 1		
Group B Arrests			Theft From Coin Machine Theft From Motor Vehicle		1 0 3 0		
Offense	Adult	Juvenile	Theft of Motor Vehicle Parts				
Bad Checks	0	0	All Other Larceny	6:			
Curfew/Loitering/Vagrancy		0	Crimes Against Society				
Disorderly Conduct	0	0	Animal Cruelty	0	0	C	0
DUI	1	0	Drug/Narcotic Violations	19			
Family-Non Violent	0	0	Drug Equipment Violations	17	17	15	
Liquor Law Violations	45	2	Betting/Wagering	0		C	
Peeping Tom	0	0	Operating/Promoting Gambling Gambling Equipment Violations	0		0	
Trespass	3	0	Sports Tampering	0		0	
All Other Offenses	3	0	Pornography/Obscene Material	0		C	
	52	-	Prostitution	0	0	C	0
Total Group B	52	2	Prostitution Assisting/Promoting	0		C	
			Purchasing Prostitution	0			
			Weapon Law Violations Total Group A Offenses	1 <b>57</b>		28	
			Total Group A Girciises	137	1	20	1

#### New Town Police Department – 2018

2018 Population Estimate	9	2,626		Offen	ises	Arre	ests
Offense Overview			Group A Offenses	Reported	Cleared	Adult	Juvenile
Offense Total		163	Crimes Against Persons				
Number Cleared		124	Murder	0	0	0	0
Percent Cleared		76.07 %	Negligent Manslaughter	0	0	0	0
			Kidnapping/Abduction Rape	0	0	0	0
Group A Crimes per 100 population	,000	6,207.2	Sodomy Sexual Assault W/Object	0	0	0	0
Arrest Overview			Fondling Incest	0	0	0	0
Total Arrests		175	Statutory Rape	1	0	0	0
Adult Arrests		171	Aggravated Assault	4	2	2	0
Juvenile Arrests		4	Simple Assault	7	4	4	0
Unknown Age		0	Intimidation Stalking	1 0	1 0	1 0	0 0
o		· ·	Commercial Sex Acts	0	0	0	0
Arrests per 100,000 popula	ation	6,664.1	Involuntary Servitude	0	0	0	0
			Crimes Against Property				
Average number offenses/	incident	1.44	Arson		1 0	0	0
Domestic Incident			Bribery			0	1
Victims			Burglary	3	1 0	0	0
Offense	Reported	Cleared	Counterfeiting/Forgery	(	0	0	1
Murder	0	0	Destruction/Damage/Vandalism		_	1	
Aggravated Assault	0	0	Embezzlement Extortion/Blackmail	= = = = = = = = = = = = = = = = = = = =		1 0	1
Simple Assault	6	4	False Pretenses		5 3	3	1
Intimidation	1	4	Credit Card/ATM Fraud		0		
	•	1	Impersonation	(	0	0	0
Stalking	0	0	Welfare Fraud	(	0	0	0
Rape	0	0	Wire Fraud	(	1	0	1
Sodomy	0	0	Identity Theft	(			1
Sexual Assault W/Object	0	0	Hacking/Computer Invasion  Motor Vehicle Theft		0 0		
Fondling	0	0	Robbery				1
Incest	0	0	Stolen Property Offenses	(	0	0	0
Statutory Rape	0	0	Pocket-picking	(	0	0	0
Kidnapping/Abduction	0	0	Purse-snatching	(		0	1
Total	7	5	Shoplifting	(			
			Theft From Building Theft From Coin Machine	. (	0 0	0	
Group B Arrests			Theft From Motor Vehicle				
Offense	Adult	Juvenile	Theft of Motor Vehicle Parts	(	0	0	0
Bad Checks	0	0	All Other Larceny	ģ	0	0	0
Curfew/Loitering/Vagrancy	0	0	Crimes Against Society				
Disorderly Conduct	8	0	Animal Cruelty	0	0	0	0
DUI	32	0	Drug/Narcotic Violations	60	1		
Family-Non Violent	0	0	Drug Equipment Violations	57			
Liquor Law Violations	9	1	Betting/Wagering	0		0	
Peeping Tom	0	0	Operating/Promoting Gambling Gambling Equipment Violations	0		0	
Trespass	1	0	Sports Tampering	0	1	-	1
All Other Offenses	28	0	Pornography/Obscene Material	0		0	
Total Group B	78	4	Prostitution	0	0	0	0
Total Group B	/8	1	Prostitution Assisting/Promoting	0		0	
			Purchasing Prostitution	0		0	
			Weapon Law Violations Total Group A Offenses	1 163			
			Total Group A Offenses	103	124	93	3

## Northwood Police Department – 2018

2018 Population Estimate		897		Offen	ises	Arre	ests
Offense Overview			Group A Offenses	Reported	Cleared	Adult	Juvenile
Offense Total		12	Crimes Against Persons				
Number Cleared		2	Murder	0	0	0	0
Percent Cleared		16.67 %	Negligent Manslaughter	0	0	0	0
i elcent cleared			Kidnapping/Abduction Rape	0 0	0	0	0 0
Group A Crimes per 100, population	000	1,337.8	Sodomy	0	0	0	0
population			Sexual Assault W/Object	0	0	0	0
Arrest Overview			Fondling	0	0	0	0
Total Arrests		4	Incest Statutory Rape	0 0	0 0	0 0	0 0
Adult Arrests		4	Aggravated Assault	1	1	1	0
Juvenile Arrests		0	Simple Assault	2	1	1	0
		·	Intimidation	0	0	0	0
Unknown Age		0	Stalking Commercial Sov Acts	1 0	0	0	0 0
Arrests per 100,000 popula	tion	445.9	Commercial Sex Acts Involuntary Servitude	0	0	0	0
, , , , ,			Crimes Against Property	, and the second	J	J	<u> </u>
Average number offenses/i	ncident	1.20	Arson		0 0	0	0
Democratic Institute			Bribery		0 0	0	
Domestic Incident Victims			Burglary		0	0	
	Reported	Cleared	Counterfeiting/Forgery	1	1 0	0	0
Murder	0	0	Destruction/Damage/Vandalism		0	0	
	0	0	Embezzlement			0	
Aggravated Assault Simple Assault	2	1	Extortion/Blackmail False Pretenses		0 0	0	
Intimidation	0	,	Credit Card/ATM Fraud		0	0	
	_	0	Impersonation	(	0	0	0
Stalking	0	0	Welfare Fraud	(	0	0	
Rape	0	0	Wire Fraud		0	0	
Sodomy	0	0	Identity Theft Hacking/Computer Invasion		0 0	0	
Sexual Assault W/Object	0	0	Motor Vehicle Theft		0	0	
Fondling	0	ŭ	Robbery	(	0	0	0
Incest Statutory Bons	0	0	Stolen Property Offenses	(	0	0	
Statutory Rape	0	0	Pocket-picking		0	0	
Kidnapping/Abduction	0	0	Purse-snatching Shoplifting		0 0	0	
Total	2	1	Theft From Building		1 0	0	1
Cuarra D. Armanta			Theft From Coin Machine		0	0	
Group B Arrests			Theft From Motor Vehicle	1	1 0	0	0
Offense	Adult	Juvenile	Theft of Motor Vehicle Parts		0	0	
Bad Checks	0	0	All Other Larceny	(	0	0	0
Curfew/Loitering/Vagrancy	0	0	Crimes Against Society				
Disorderly Conduct	0	0	Animal Cruelty	0		0	
DUI	1	0	Drug/Narcotic Violations Drug Equipment Violations	1		0	
Family-Non Violent	0	0	Betting/Wagering	0		0	
Liquor Law Violations	0	0	Operating/Promoting Gambling	0		0	
Peeping Tom	0	0	Gambling Equipment Violations	C	0	0	0
Trespass	0	0	Sports Tampering	0		0	
All Other Offenses	1	0	Pornography/Obscene Material	0		0	1
Total Group B	2	0	Prostitution Prostitution Assisting/Promoting	0		0	
			Purchasing Prostitution			0	
			Weapon Law Violations	O		0	
			Total Group A Offenses	12	2	2	0

#### Oakes Police Department – 2018

2018 Population Estimate		1,703		Offen	ises	Arre	ests
Offense Overview			Group A Offenses	Reported	Cleared	Adult	Juvenile
Offense Total		29	Crimes Against Persons				
Number Cleared		11	Murder	0	0	0	0
Percent Cleared		37.93 %	Negligent Manslaughter	0	0	0	0
reiteili Glealeu		31.93 /0	Kidnapping/Abduction	0 0	0	0 0	0 0
Group A Crimes per 100,0	000	1,702.9	Rape Sodomy	0	0	0	0
population			Sexual Assault W/Object	0	0	0	0
Arrest Overview			Fondling	0	0	0	0
Total Arrests		20	Incest	0 0	0	0	0 0
Adult Arrests		18	Statutory Rape Aggravated Assault	2	0 2	0 2	0
		_	Simple Assault	5	2	2	0
Juvenile Arrests		2	Intimidation	2	0	0	0
Unknown Age		0	Stalking	0	0	0	0
Arrests per 100,000 populat	ion	1,174.4	Commercial Sex Acts	0 0	0	0	0
Arrests per 100,000 popular	1011	1,174.4	Involuntary Servitude Crimes Against Property	U	0	0	0
Average number offenses/in	cident	1.04					
			Arson Bribery	(	0 0	0	
Domestic Incident Victims			Burglary			1	0
	Conorted	Cleared	Counterfeiting/Forgery		1 0	0	0
	Reported		Destruction/Damage/Vandalism	ţ	5 0	0	0
Murder	0	0	Embezzlement	(		0	0
Aggravated Assault	1	1	Extortion/Blackmail	(		0	0
Simple Assault	4	1	False Pretenses Credit Card/ATM Fraud	(	1	0	0 0
Intimidation	1	0	Impersonation		0	0	
Stalking	0	0	Welfare Fraud	(	0	0	0
Rape	0	0	Wire Fraud	(	0	0	0
Sodomy	0	0	Identity Theft	(		0	0
Sexual Assault W/Object	0	0	Hacking/Computer Invasion  Motor Vehicle Theft	(	0 2 2	0 1	0 0
Fondling	0	0	Robbery	(		0	0
Incest	0	0	Stolen Property Offenses	(	0	0	0
Statutory Rape	0	0	Pocket-picking	(	0	0	0
Kidnapping/Abduction	0	0	Purse-snatching	(	٦	0	0
Total	6	2	Shoplifting Theft From Building		0 0	0	0
			Theft From Coin Machine			0	0
Group B Arrests			Theft From Motor Vehicle	1	0	0	0
Offense	Adult	Juvenile	Theft of Motor Vehicle Parts	(	0	0	0
Bad Checks	0	0	All Other Larceny	8	3	5	0
Curfew/Loitering/Vagrancy	0	0	Crimes Against Society				
Disorderly Conduct	1	0	Animal Cruelty	0	1	0	
DUI	6	0	Drug/Narcotic Violations	1		0	
Family-Non Violent	0	0	Drug Equipment Violations Betting/Wagering	0		0	
Liquor Law Violations	0	1	Operating/Promoting Gambling	0		0	
Peeping Tom	0	0	Gambling Equipment Violations	0		0	
Trespass	0	0	Sports Tampering	0	0	0	
All Other Offenses	0	0	Pornography/Obscene Material	1		0	
Total Group B	7	1	Prostitution Assisting/Promoting	0		0	
			Prostitution Assisting/Promoting Purchasing Prostitution	0		0	
			Weapon Law Violations	0	0	0	0

## Powers Lake Police Department – 2018

2018 Population Estimat	е	284		Offen	ses	Arre	ests
Offense Overview			Group A Offenses	Reported	Cleared	Adult	Juvenile
Offense Total		6	Crimes Against Persons				
Number Cleared		3	Murder	0	0	0	0
Percent Cleared		50.00 %	Negligent Manslaughter	0	0	0	0
i ercent Oleared			Kidnapping/Abduction Rape	0	0	0 0	0
Group A Crimes per 100 population	,000	2,112.7	Sodomy	0	0	0	0
Arrest Overview			Sexual Assault W/Object Fondling	0 0	0	0 0	0 0
Total Arrests		6	Incest Statutory Rape	0	0	0 0	0
Adult Arrests		5	Aggravated Assault	0	0	0	0
		1	Simple Assault	0	0	0	0
Juvenile Arrests		•	Intimidation	2	2	2	0
Unknown Age		0	Stalking	0	0	0	0
Arrests per 100,000 popula	ation	2,112.7	Commercial Sex Acts Involuntary Servitude	0	0	0 0	0
Arrests per 100,000 popul	ation	2,112.7	Crimes Against Property	U	U	U	U
Average number offenses/	incident (	1.20					
			Arson			0	
Domestic Incident			Bribery Burglary		0 0	0	
Victims	D ( )	01 1	Counterfeiting/Forgery			0	
Offense	Reported	Cleared	Destruction/Damage/Vandalism	(		0	-
Murder	0	0	Embezzlement	(	0	0	0
Aggravated Assault	0	0	Extortion/Blackmail	(		0	
Simple Assault	0	0	False Pretenses	(		0	
Intimidation	1	1	Credit Card/ATM Fraud Impersonation		0 0	0	-
Stalking	0	0	Welfare Fraud		0 0	0	
Rape	0	0	Wire Fraud		1	0	
Sodomy	0	0	Identity Theft	(	0	0	0
Sexual Assault W/Object	0	0	Hacking/Computer Invasion		0	0	-
Fondling	0	0	Motor Vehicle Theft		0	0	
Incest	0	0	Robbery Stolen Property Offenses		0 0	0	
Statutory Rape	0	0	Pocket-picking		0	0	
Kidnapping/Abduction	0	0	Purse-snatching	(	0	0	
Total	1	1	Shoplifting	(	0	0	0
			Theft From Building		0	0	
Group B Arrests			Theft From Coin Machine		0	0	
Offense	Adult	Juvenile	Theft From Motor Vehicle Theft of Motor Vehicle Parts	(		0	
Bad Checks	0	0	All Other Larceny		0	0	-
Curfew/Loitering/Vagrancy		0	Crimes Against Society				
Disorderly Conduct	0	1	Animal Cruelty	0	0	0	0
DUI	1	0	Drug/Narcotic Violations	0	1	0	
Family-Non Violent	0	0	Drug Equipment Violations	1	0	0	0
, i		Ĭ	Betting/Wagering	0		0	1
Liquor Law Violations	0	0	Operating/Promoting Gambling	0		0	1
Peeping Tom	0	0	Gambling Equipment Violations Sports Tampering	0		0	
Trespass	0	0	Pornography/Obscene Material	0		0	1
All Other Offenses	2	0	Prostitution	0		0	1
Total Group B	3	1	Prostitution Assisting/Promoting	0	0	0	0
			Purchasing Prostitution	0		0	
			Weapon Law Violations	1		0	
			Total Group A Offenses	6	3	2	0

## Ray Police Department – 2018

2018 Population Estimate	•	813		Offen	ses	Arre	ests
Offense Overview			Group A Offenses	Reported	Cleared	Adult	Juvenile
Offense Total		9	Crimes Against Persons				
Number Cleared		5	Murder	0	0	0	0
Percent Cleared		55.56 %	Negligent Manslaughter	0	0	0	0
			Kidnapping/Abduction Rape	0	0	0	0 0
Group A Crimes per 100 population	,000	1,107.0	Sodomy	0	0	1	
population			Sexual Assault W/Object	0	0	0	0
Arrest Overview			Fondling	0	0	0	0
Total Arrests		4	Incest Statutory Rape	0	0	0	0 0
Adult Arrests		3	Aggravated Assault	0	0	1	
Juvenile Arrests		1	Simple Assault	1	1	1	0
Unknown Age		0	Intimidation	0	0	0	0
Olikilowii Age		U	Stalking Commercial Sex Acts	0	0	0	0
Arrests per 100,000 popula	ation	492.0	1	0	0	1	_
			Crimes Against Property				
Average number offenses/	incident	1.50	Arson	(	0	0	0
Domestic Incident			Bribery	(	0	0	0
Victims			Burglary		0		
Offense	Reported	Cleared	Counterfeiting/Forgery Destruction/Damage/Vandalism	(	0 1	0	
Murder	0	0	Embezzlement	- (			
Aggravated Assault	0	0	Extortion/Blackmail	(	0	0	0
Simple Assault	0	0	False Pretenses		0		1
Intimidation	0	0	Credit Card/ATM Fraud	(			
Stalking	0	0	Impersonation Welfare Fraud	(			
Rape	0	0	Wire Fraud				
Sodomy	0	0	Identity Theft	(	0	0	0
Sexual Assault W/Object	0	0	Hacking/Computer Invasion	(			
Fondling	0	0	Motor Vehicle Theft Robbery		0 0		
Incest	0	0	Stolen Property Offenses				
Statutory Rape	0	0	Pocket-picking	(	0	0	0
Kidnapping/Abduction	0	0	Purse-snatching	(		0	
Total	0	0	Shoplifting Theft From Building	(	0		
			Theft From Coin Machine				
Group B Arrests			Theft From Motor Vehicle		1	1	
Offense	Adult	Juvenile	Theft of Motor Vehicle Parts		0		
Bad Checks	0	0	All Other Larceny	2	2 1	0	0
Curfew/Loitering/Vagrancy	0	0	Crimes Against Society				
Disorderly Conduct	0	1	Animal Cruelty	0		0	
DUI	0	0	Drug/Narcotic Violations Drug Equipment Violations	0		0	1
Family-Non Violent	0	0	Betting/Wagering	0		0	1
Liquor Law Violations	0	0	Operating/Promoting Gambling	0	0	0	0
Peeping Tom	0	0	Gambling Equipment Violations	0		0	
Trespass	0	0	Sports Tampering Pornography/Obscene Material	0		0	
All Other Offenses	1	0	Prostitution	0	0	0	
Total Group B	1	1	Prostitution Assisting/Promoting	0	0	0	_
			Purchasing Prostitution	0	0	0	
			Weapon Law Violations	1		0	
			Total Group A Offenses	9	5	2	0

# Rolette Police Department\* – 2018

2018 Population Estimat	e	606		Offen	ses	Arre	ests
Offense Overview			Group A Offenses	Reported	Cleared	Adult	Juvenile
Offense Total		17	Crimes Against Persons				
Number Cleared		13	Murder	1	1	1	0
Percent Cleared		76.47 %	Negligent Manslaughter	0	0	0	0
reiceill Glealeu			Kidnapping/Abduction Rape	0	0	0	0 0
Group A Crimes per 100 population	,000	2,805.3	Sodomy	0	0	0	0
Arrest Overview			Sexual Assault W/Object Fondling	0 0	0	0	0 0
			Incest	0	0	0	0
Total Arrests			Statutory Rape	0	0	0	0
Adult Arrests		15	Aggravated Assault Simple Assault	0 5	0 4	0 3	0 0
Juvenile Arrests		0	Intimidation	2	2	0	0
Unknown Age		0	Stalking	0	0	0	0
Arresta nor 100 000 nonul	otion	0.475.0	Commercial Sex Acts	0	0	0	0
Arrests per 100,000 popul	ation	2,475.2	Involuntary Servitude	0	0	0	0
Average number offenses	incident	1.55	Crimes Against Property		,		
			Arson	(		0	
Domestic Incident Victims			Bribery Burglary			0	0 0
	5	01 1	Counterfeiting/Forgery	. (		0	
Offense	Reported	Cleared	Destruction/Damage/Vandalism			0	
Murder	0	0	Embezzlement	(	0	0	0
Aggravated Assault	0	0	Extortion/Blackmail	(		0	
Simple Assault	3	3	False Pretenses			0	
Intimidation	2	2	Credit Card/ATM Fraud Impersonation			0	
Stalking	0	0	Welfare Fraud			0	
Rape	0	0	Wire Fraud	(	0	0	0
Sodomy	0	0	Identity Theft	(		0	
Sexual Assault W/Object	0	0	Hacking/Computer Invasion	(		0	
Fondling	0	0	Motor Vehicle Theft Robbery			0	
Incest	0	0	Stolen Property Offenses			0	_
Statutory Rape	0	0	Pocket-picking	(		0	
Kidnapping/Abduction	0	0	Purse-snatching	(	0	0	0
Total	5	5	Shoplifting	(	1	0	1
			Theft From Building Theft From Coin Machine		0 0	0	
Group B Arrests			Theft From Motor Vehicle			0	
Offense	Adult	Juvenile	Theft of Motor Vehicle Parts	(		0	
Bad Checks	0	0	All Other Larceny	(	3 2	2	0
Curfew/Loitering/Vagrancy	0	0	Crimes Against Society				
Disorderly Conduct	1	0	Animal Cruelty	0	0	0	0
DUI	2	0	Drug/Narcotic Violations	1	1	1	0
Family-Non Violent	0	0	Drug Equipment Violations	1	1	0	0
Liquor Law Violations	3	0	Betting/Wagering Operating/Promoting Gambling	0		0	1
Peeping Tom	0	0	Gambling Equipment Violations	0	1	0	
Trespass	0	0	Sports Tampering	0	0	0	0
All Other Offenses	1	0	Pornography/Obscene Material	0	0	0	0
Total Group B	7	0	Prostitution	0	0	0	0
Total Oroup D	<b>'</b>	ď	Prostitution Assisting/Promoting	0	0	0	
*Reported Partial Year			Purchasing Prostitution Weapon Law Violations	0	0	0	
Toportou i unuai Toui			Total Group A Offenses	17	13	8	

# Rolla Police Department – 2018

2018 Population Estimate	•	1,314		Offen	ses	Arre	ests
Offense Overview			Group A Offenses	Reported	Cleared	Adult	Juvenile
Offense Total		34	Crimes Against Persons				
Number Cleared		21	Murder	0	0	0	0
Percent Cleared		61.76 %	Negligent Manslaughter	0	0	0	0
			Kidnapping/Abduction Rape	0 1	0	0	0 0
Group A Crimes per 100 population	,000	2,587.5	Sodomy	0	0	1	0
population			Sexual Assault W/Object	0	0	0	0
Arrest Overview			Fondling	0	0	0	0
Total Arrests		29	Incest Statutory Rape	0	0	0	0 0
Adult Arrests		29	Aggravated Assault	0	0	1	0
Juvenile Arrests		0	Simple Assault	5	4	4	0
		_	Intimidation	0	0	0	0
Unknown Age		0	Stalking Commercial Sex Acts	0	0	0	0 0
Arrests per 100,000 popula	ation	2,207.0	Involuntary Servitude	0	0	1	0
			Crimes Against Property				
Average number offenses/	incident	1.13	Arson		0	0	0
Domestic Incident			Bribery				1
Victims			Burglary	í			
Offense	Reported	Cleared	Counterfeiting/Forgery	(			
Murder	0	0	Destruction/Damage/Vandalism Embezzlement	4	0 0	1 0	1
Aggravated Assault	0	0	Extortion/Blackmail				1
Simple Assault	5	4	False Pretenses		0	0	0
Intimidation	0	0	Credit Card/ATM Fraud	(			1
Stalking	0	0	Impersonation Welfare Fraud	(			
Rape	0	0	Wire Fraud			0	1
Sodomy	0	0	Identity Theft	(	0	0	0
Sexual Assault W/Object	0	0	Hacking/Computer Invasion	(			1
Fondling	0	0	Motor Vehicle Theft Robbery				
Incest	0	0	Stolen Property Offenses				1
Statutory Rape	0	0	Pocket-picking	(	0	0	0
Kidnapping/Abduction	0	0	Purse-snatching	(	1	0	
Total	5	4	Shoplifting	3	1 -	2	
		•	Theft From Building Theft From Coin Machine		0 0		
Group B Arrests			Theft From Motor Vehicle		0		1
Offense	Adult	Juvenile	Theft of Motor Vehicle Parts	(			
Bad Checks	0	0	All Other Larceny	3	0	0	0
Curfew/Loitering/Vagrancy	0	0	Crimes Against Society				
Disorderly Conduct	5	0	Animal Cruelty	0		0	
DUI	3	0	Drug/Narcotic Violations Drug Equipment Violations	5		5 2	
Family-Non Violent	0	0	Betting/Wagering	0		0	
Liquor Law Violations	0	0	Operating/Promoting Gambling	0		0	1
Peeping Tom	0	0	Gambling Equipment Violations	0		0	-
Trespass	1	0	Sports Tampering Pornography/Obscene Material	0		0	
All Other Offenses	2	0	Prostitution			n	0
Total Group B	11	0	Prostitution Assisting/Promoting	0		0	
			Purchasing Prostitution	0	0	0	
			Weapon Law Violations	0			
			Total Group A Offenses	34	21	18	0

# **Rugby Police Department – 2018**

2018 Population Estimat	е	2,679		Offen	ses	Arre	ests
Offense Overview			Group A Offenses	Reported	Cleared	Adult	Juvenile
Offense Total		76	Crimes Against Persons				
Number Cleared		23	Murder	0	0	0	0
Percent Cleared		30.26 %	Negligent Manslaughter	0	0	0	0
reiteili Gleaieu		30.20 /6	Kidnapping/Abduction Rape	0 1	0	0 0	0
Group A Crimes per 100 population	,000	2,836.9	Sodomy	0	0	0	0
Arrest Overview			Sexual Assault W/Object Fondling	0 0	0	0 0	0
			Incest	0	0	0	0
Total Arrests		71	Statutory Rape	0	0	0	0
Adult Arrests		63	Aggravated Assault Simple Assault	1 11	0 6	0 5	0
Juvenile Arrests		8	Intimidation	3	2	2	0
Unknown Age		0	Stalking	3	0	0	0
			Commercial Sex Acts	0	0	0	0
Arrests per 100,000 popul	ation	2,650.2	Involuntary Servitude	0	0	0	0
Average number offenses	incident	1.25	Crimes Against Property				
Average number offenses/	molacin	1.20	Arson	(	0	0	0
Domestic Incident			Bribery		0	0	
Victims			Burglary		5 1	1	0
Offense	Reported	Cleared	Counterfeiting/Forgery Destruction/Damage/Vandalism		0 5 1	0	
Murder	0	0	Embezzlement		0	0	
Aggravated Assault	0	0	Extortion/Blackmail	(	0	0	0
Simple Assault	9	6	False Pretenses	(	0	0	0
Intimidation	1	1	Credit Card/ATM Fraud		0	0	-
Stalking	1	0	Impersonation Welfare Fraud		0 0	0	0
Rape	0	0	Wire Fraud		0 0	0	0
Sodomy	0	0	Identity Theft		2 0	0	
Sexual Assault W/Object	0	0	Hacking/Computer Invasion	1	2 0	0	0
Fondling	0	0	Motor Vehicle Theft		0	0	
Incest	0	0	Robbery Stalan Branarty Offenses		0 0	0	0
Statutory Rape	0	0	Stolen Property Offenses Pocket-picking		0 0	0	0
Kidnapping/Abduction	0	0	Purse-snatching			0	0
Total	11	7	Shoplifting	1	2 0	0	0
			Theft From Building		3 1	0	1
Group B Arrests			Theft From Coin Machine		0	0	1
Offense	Adult	Juvenile	Theft From Motor Vehicle Theft of Motor Vehicle Parts		0 0	0	0
Bad Checks	0	0	All Other Larceny	1:		0	
Curfew/Loitering/Vagrancy		0	Crimes Against Society			'	
Disorderly Conduct	6	0	Animal Cruelty	0	0	0	0
DUI	10	0	Drug/Narcotic Violations	7	5	5	
	0		Drug Equipment Violations	6	6	5	0
Family-Non Violent		3	Betting/Wagering	0	0	0	0
Liquor Law Violations	16	3	Operating/Promoting Gambling	0		0	1
Peeping Tom	0	0	Gambling Equipment Violations Sports Tampering	0		0	0
Trespass	0	0	Pornography/Obscene Material	0		0	0
All Other Offenses	13	0	Prostitution	0		0	
Total Group B	45	6	Prostitution Assisting/Promoting	0	0	0	0
			Purchasing Prostitution	0		0	0
			Weapon Law Violations	76		0 <b>18</b>	
			Total Group A Offenses	76	23	10	

# **Stanley Police Department – 2018**

Surglary   Counterfeiting/Forgery   Counterf	2018 Population Estimate	•	2,883		Offer	ises	Arre	ests
Murder   Cleared   32   Number   Cleared   32   Number   Cleared   32   Number   Cleared   32   Number   Cleared   34.21   Negligent Manslaughter   0	Offense Overview			Group A Offenses	Reported	Cleared	Adult	Juvenile
Number Cleared   S4_Z   Section   S4_Z	Offense Total		38	Crimes Against Persons				
Percent Cleared	Number Cleared		32	1			1	_
Rape							1	
Sodomy   Comparison   Compari	i ercent cleared				-		1	_
Arrest Overview  Total Arrests		,000	1,318.1	· ·			1	
Total Arrests	population				-		1	_
Adult Arrests	Arrest Overview				-		1	_
Adult Arrests	Total Arrests		48		-			_
Unknown Age	Adult Arrests				2	0	0	0
Unknown Age	Juvenile Arrests		1	· ·				_
Arrests per 100,000 population	Unknown Age		0				_	
Arrests per 100,000 population	Onknown Age		· ·	<del>-</del>	-		1	_
Arson	Arrests per 100,000 popula	ation	1,664.9				1	
Arson				Crimes Against Property				
Domestic Incident Victims   Stribery   Domestic Incident Victims   Stribery   Domestic Incident Victims   Stribery   Domestic Incident Victims   Stribery   Domestic Incident Victims   Domestic Inc	Average number offenses/	ıncident	1.27	Arson		0	0	0
Victims         Burglary         0	Domestic Incident				(	0	0	0
Description				- '	(	0	0	0
Murder	Offense	Reported	Cleared					
Aggravated Assault         0         0         Extortion/Blackmail         0	Murder	1	1					
Intimidation	Aggravated Assault	0	0					
Impersonation	Simple Assault	7	6	False Pretenses	:	1 1	1	0
Stalking	Intimidation	0	0	· ·				
Rape	Stalking	0	0					
Sodomy	Rape	0	0					
Motor Vehicle Theft	Sodomy	0	0					
Robbery   Stolen Property Offenses   O   O   O   O   O   O   O   O   O	Sexual Assault W/Object	0	0	Hacking/Computer Invasion	(	0	0	0
Statutory Rape	Fondling	0	0					
Statutory Rape         0	Incest	0	0	· ·				
Note	Statutory Rape	0	0					
Theft From Building	Kidnapping/Abduction	0	0					
Theft From Coin Machine	Total	8	7	Shoplifting	(	0	0	0
Group B Arrests         Adult Juvenile         Theft From Motor Vehicle         1         1         1         1         0           Bad Checks         0								
Offense         Adult         Juvenile         Theft of Motor Vehicle Parts         0 </td <td>Group B Arrests</td> <td></td> <td></td> <td></td> <td></td> <td></td> <td></td> <td></td>	Group B Arrests							
Bad Checks	Offense	Adult	Juvenile					
Curfew/Loitering/Vagrancy         0         Crimes Against Society           Disorderly Conduct         7         0           DUI         11         0           Family-Non Violent         0         0           Liquor Law Violations         0         0           Peeping Tom         0         0           Trespass         0         0           All Other Offenses         3         0           Total Group B         21         0           Crimes Against Society           Animal Cruelty         0         0         0         0           Drug/Narcotic Violations         5         5         3         0           Drug/Narcotic Violations         8         8         6         0           Drug Equipment Violations         8         8         6         0           Betting/Wagering         0         0         0         0         0           Gambling Equipment Violations         0         0         0         0         0           Fornography/Obscene Material         0         0         0         0         0           Prostitution         0         0         0         0         0	Bad Checks							
Disorderly Conduct			-	Crimes Against Society				
DUI         11         0           Family-Non Violent         0         0           Liquor Law Violations         0         0           Peeping Tom         0         0           Trespass         0         0           All Other Offenses         3         0           Total Group B         21         0           Drug/Narcotic Violations         5         5         3         0           Drug/Narcotic Violations         5         5         3         0           Drug Equipment Violations         8         8         6         0           Betting/Wagering         0         0         0         0           Operating/Promoting Gambling         0         0         0         0           Gambling Equipment Violations         0         0         0         0           Sports Tampering         0         0         0         0           Pornography/Obscene Material         0         0         0         0           Total Group B         21         0         0         0         0         0           Prostitution         0         0         0         0         0         0				Animal Cruelty	0	0	0	0
Family-Non Violent         0         0         0         Drug Equipment Violations         8         8         6         0           Liquor Law Violations         0 <td>-</td> <td>1</td> <td></td> <td>Drug/Narcotic Violations</td> <td></td> <td></td> <td></td> <td></td>	-	1		Drug/Narcotic Violations				
Liquor Law Violations       0						1		
Peeping Tom         0 <th< td=""><td>-</td><td></td><td>Ĭ</td><td></td><td></td><td></td><td></td><td></td></th<>	-		Ĭ					
Trespass         0<	·		-					
All Other Offenses 3 0 Pornography/Obscene Material 0 0 0 0 0 0 0 0 0 0 0 0 0 0 0 0 0 0 0								
Total Group B         21         0         Prostitution Prostitution Assisting/Promoting         0	·		Ĭ		0	0	0	0
Purchasing Prostitution 0 0 0 0 0 Weapon Law Violations 3 3 3 0			,				_	1
Weapon Law Violations 3 3 3 0	-otal Group B	£ 1	ű					
						1	3	
				Total Group A Offenses			26	

# **Steele Police Department – 2018**

2018 Population Estimat	е	716		Offen	ses	Arre	ests
Offense Overview			Group A Offenses	Reported	Cleared	Adult	Juvenile
Offense Total		16	Crimes Against Persons				
Number Cleared		9	Murder	0	0	0	0
Percent Cleared		56.25 %	Negligent Manslaughter	0	0	0	0
			Kidnapping/Abduction Rape	0	0	0 0	0
Group A Crimes per 100 population	,000	2,234.6	Sodomy	0	0	0	0
Arrest Overview			Sexual Assault W/Object Fondling	0	0	0 0	0 0
Total Arrests		10	Incest	0	0	0	0
Total Arrests			Statutory Rape Aggravated Assault	0 1	0	0 0	0
Adult Arrests		12	Simple Assault	7	4	4	0
Juvenile Arrests		1	Intimidation	2	2	0	0
Unknown Age		0	Stalking	0	0	0	0
A	- <b>(</b> '	4.045.0	Commercial Sex Acts	0	0	0	0
Arrests per 100,000 popula	ation	1,815.6	Involuntary Servitude	0	0	0	0
Average number offenses/	incident	1.23	Crimes Against Property				
, word go manipor on onone of		0	Arson	(		0	
Domestic Incident			Bribery		0	0	
Victims			Burglary Counterfeiting/Forgery	(		1 0	
Offense	Reported	Cleared	Destruction/Damage/Vandalism			0	-
Murder	0	0	Embezzlement		0	0	
Aggravated Assault	0	0	Extortion/Blackmail	(	0	0	0
Simple Assault	4	3	False Pretenses	(	0	0	
Intimidation	0	0	Credit Card/ATM Fraud		0	0	-
Stalking	0	0	Impersonation Welfare Fraud		0 0	0	
Rape	0	0	Wire Fraud		1	0	
Sodomy	0	0	Identity Theft		0	0	
Sexual Assault W/Object	0	0	Hacking/Computer Invasion	(	0	0	0
Fondling	0	0	Motor Vehicle Theft		0	0	1
Incest	0	0	Robbery Stalan Branarty Offenses		0 0	0	
Statutory Rape	0	0	Stolen Property Offenses Pocket-picking		0 0	0	
Kidnapping/Abduction	0	0	Purse-snatching			0	l I
Total	4	3	Shoplifting	(	0	0	0
			Theft From Building		L 0	0	
Group B Arrests			Theft From Coin Machine		0	0	
Offense	Adult	Juvenile	Theft From Motor Vehicle Theft of Motor Vehicle Parts	(		0	
Bad Checks	0	0	All Other Larceny			0	
		0	Crimes Against Society				
Curfew/Loitering/Vagrancy	0 2	1	Animal Cruelty	C	0	0	0
Disorderly Conduct DUI	2	0	Drug/Narcotic Violations	2		2	
	1	Ĭ	Drug Equipment Violations	1	1	0	0
Family-Non Violent	· ·	0	Betting/Wagering	O		0	
Liquor Law Violations	0	0	Operating/Promoting Gambling	0		0	1
Peeping Tom	0	0	Gambling Equipment Violations Sports Tampering	0		0	
Trespass	0	0	Pornography/Obscene Material			0	
All Other Offenses	0	0	Prostitution	0		0	1
Total Group B	5	1	Prostitution Assisting/Promoting	O	0	0	0
			Purchasing Prostitution	0		0	
			Weapon Law Violations	16		0 <b>7</b>	
			Total Group A Offenses	16	9	′	0

# **Surrey Police Department – 2018**

2018 Population Estimat	•	1,453		Offer	ises	Arre	ests
Offense Overview			Group A Offenses	Reported	Cleared	Adult	Juvenile
Offense Total		48	Crimes Against Persons				
Number Cleared		29	Murder	0	0	0	0
Percent Cleared		60.42 %	Negligent Manslaughter	0	0	0	0
i ercent oleared		00.42 /6	Kidnapping/Abduction Rape	0	0	0	0 0
	Group A Crimes per 100.000 3.303.5		Sodomy	0	0	0	0
population			Sexual Assault W/Object	0	0	0	0
Arrest Overview			Fondling	0	0	0	0
Total Arrests		35	Incest Statutory Rape	0	0 0	0	0 0
Adult Arrests		34	Aggravated Assault	3	3	2	1
		1	Simple Assault	2	2	2	0
Juvenile Arrests			Intimidation	5	4	1	0
Unknown Age		0	Stalking	0	0	0	0
Arrests per 100,000 popula	ation	2,408.8	Commercial Sex Acts Involuntary Servitude	0	0	0	0 0
, coto po co, coo popu		_,	Crimes Against Property	U	U	U	U
Average number offenses/	incident	1.50	Arson				
Dames Called Annual Called			Bribery	(	0 0		
Domestic Incident Victims			Burglary		2 0		
Offense	Reported	Cleared	Counterfeiting/Forgery	:	1 0	0	0
	<u> </u>		Destruction/Damage/Vandalism	:	2 1	0	
Murder	0	0	Embezzlement			0	
Aggravated Assault	1	1	Extortion/Blackmail False Pretenses		0 3	0	
Simple Assault	2	2	Credit Card/ATM Fraud		2 0		
Intimidation	3	3	Impersonation		0		
Stalking	0	0	Welfare Fraud	(	0	0	0
Rape	0	0	Wire Fraud		1 0		
Sodomy	0	0	Identity Theft Hacking/Computer Invasion		0 0		
Sexual Assault W/Object	0	0	Motor Vehicle Theft		5 0	-	
Fondling	0	Ĭ	Robbery		0	0	0
Incest	0	0	Stolen Property Offenses	(	0	0	
Statutory Rape	0	0	Pocket-picking		0	0	
Kidnapping/Abduction	0	0	Purse-snatching Shoplifting		٦	0	
Total	6	6	Theft From Building		3 0	_	
Craum B Arranta			Theft From Coin Machine		0		
Group B Arrests			Theft From Motor Vehicle	:	1 0	0	0
Offense	Adult	Juvenile	Theft of Motor Vehicle Parts		0		
Bad Checks	0	0	All Other Larceny		0	0	0
Curfew/Loitering/Vagrancy		0	Crimes Against Society				
Disorderly Conduct	0	0	Animal Cruelty	1 8			
DUI	11	0	Drug/Narcotic Violations Drug Equipment Violations	7		2	
Family-Non Violent	0	0	Betting/Wagering	0		0	
Liquor Law Violations	0	0	Operating/Promoting Gambling	0	0	C	0
Peeping Tom	0	0	Gambling Equipment Violations	0			
Trespass	0	0	Sports Tampering	0		0	
All Other Offenses	4	0	Pornography/Obscene Material Prostitution				
Total Group B	15	0	Prostitution Assisting/Promoting			C	1
			Purchasing Prostitution	0	0	C	0
			Weapon Law Violations	1		1	0
			Total Group A Offenses	48	29	19	1

# <u>Thompson Police Department – 2018</u>

2018 Population Estimat	е	1,014		Offen	ses	Arre	ests
Offense Overview			Group A Offenses	Reported	Cleared	Adult	Juvenile
Offense Total		2	Crimes Against Persons				
Number Cleared		2	Murder	0	0	0	0
Percent Cleared		100.00 %	Negligent Manslaughter	0	0	0	0
i ercent Oleareu		100.00 /8	Kidnapping/Abduction Rape	0 0	0	0 0	0 0
Group A Crimes per 100 population	,000	197.2	Sodomy	0	0	0	0
Arrest Overview			Sexual Assault W/Object Fondling	0 0	0	0 0	0 0
Total Arrests		2	Incest	0	0	0	0
		1	Statutory Rape Aggravated Assault	0 0	0	0 0	0
Adult Arrests		•	Simple Assault	0	0	0	0
Juvenile Arrests		1	Intimidation	1	1	0	1
Unknown Age		0	Stalking	0	0	0	0
		407.0	Commercial Sex Acts	0	0	0	0
Arrests per 100,000 popula	ation	197.2	Involuntary Servitude	0	0	0	0
Average number offenses/	incident	1.00	Crimes Against Property				
Average number enemies	molachi	1.00	Arson	(		0	1
Domestic Incident			Bribery		0		
Victims			Burglary	(		0	
Offense	Reported	Cleared	Counterfeiting/Forgery Destruction/Damage/Vandalism		1 0	1 0	-
Murder	0	0	Embezzlement			0	1
Aggravated Assault	0	0			0	0	0
Simple Assault	0	0	False Pretenses	(	0	0	0
Intimidation	0	0	Credit Card/ATM Fraud	(		0	1
Stalking	0	0	Impersonation			0	1
Rape	0	0	Welfare Fraud Wire Fraud	(		0	
Sodomy	0	0				0	1
Sexual Assault W/Object	0	0				0	
Fondling	0	0	Motor Vehicle Theft	(	0	0	0
Incest	0	0	Robbery	(	0	0	0
Statutory Rape	0	0	Stolen Property Offenses	(		0	
Kidnapping/Abduction	0	0	Pocket-picking	(		0	
			Purse-snatching Shoplifting	(	1	0	1
Total	0	0	Theft From Building			0	1
O D A(-			Theft From Coin Machine		0		
Group B Arrests			Theft From Motor Vehicle	(	0	0	0
Offense	Adult	Juvenile	Theft of Motor Vehicle Parts	(		0	-
Bad Checks	0	0	All Other Larceny	(	0	0	0
Curfew/Loitering/Vagrancy	0	0	Crimes Against Society				
Disorderly Conduct	0	0	Animal Cruelty	0		0	
DUI	0	0	Drug/Narcotic Violations	0		0	
Family-Non Violent	0	0	Drug Equipment Violations	0		0	
Liquor Law Violations	0	0	Betting/Wagering Operating/Promoting Gambling	0		0	1
Peeping Tom	0	0	Gambling Equipment Violations			0	
Trespass	0	0	Sports Tampering	0		0	1
All Other Offenses	0	0	Pornography/Obscene Material	0	0	0	0
Total Group B	0	0	Prostitution	0	_	0	
Total Group D	· ·	Ū	Prostitution Assisting/Promoting	0		0	
			Purchasing Prostitution Weapon Law Violations	0		0	
			Total Group A Offenses	2		1	
			Total Group It Officiacs			'	

# <u>Tioga Police Department – 2018</u>

Crimes Against Persons	venile  0 0 0 0 0 0 0 0 0 0 0 0 0 0 0 0 0 0
Number Cleared   18	0 0 0 0 0 0 0 0
Number Cleared   18   Percent Cleared   31.58 %   Sequence   Sequence   Sequence   Sequence   Sequence   Sequenc	0 0 0 0 0 0 0 0
Percent Cleared   31.58 %   Kidnapping/Abduction   1   0   0   0	0 0 0 0 0 0 0 0
Sape   3	0 0 0 0 0 0 0 0
Sodomy   O   O   O   O	0 0 0 0 0 0 0
Fondling	0 0 0 0 0 0
Adult Arrests 34 Juvenile Arrests 3 Unknown Age 0 5 Arrests per 100,000 population 2,399.5  Average number offenses/incident 1.10  Domestic Incident Victims 0 0 0 0 0 0 0 0 0 0 0 0 0 0 0 0 0 0 0	0 0 0 0 0
Simple Assault   Simp	0 0 0 0
Intimidation   2   0   0   0	0 0 0 0
Unknown Age         0         Stalking         1         0         0           Arrests per 100,000 population         2,399.5         Involuntary Servitude         0         0         0           Average number offenses/incident         1.10         Crimes Against Property           Arson         0         0         0           Bribery         0         0         0           Burglary         3         0         0           Counterfeiting/Forgery         0         0         0           Destruction/Damage/Vandalism         0         0         0	0 0 0
Commercial Sex Acts   0   0   0	0
Arrests per 100,000 population         2,399.5         Involuntary Servitude         0         0         0           Average number offenses/incident         1.10         Arson         0         0         0           Domestic Incident Victims         Bribery         0         0         0           Offense         Reported         Cleared Destruction/Damage/Vandalism         0         0         0	
Average number offenses/incident	
Arson   0   0   0   0	
Victims  Offense Reported Cleared  Munder Domestic Incident  Burglary 3 0 0 Counterfeiting/Forgery 0 0 0 Destruction/Damage/Vandalism 0 0	0
Victims     Burglary     3     0     0       Offense     Reported     Cleared     Counterfeiting/Forgery     0     0     0       Destruction/Damage/Vandalism     0     0     0	0
Offense Reported Cleared Destruction/Damage/Vandalism 0 0 0	0
Mundan	0
Murder 0 0 0 Embezzlement 0 0 0	0
Aggravated Assault 0 0 Extortion/Blackmail 0 0 0	0
Simple Assault 6 4 False Pretenses 2 0 0	0
Intimidation 0 0 Credit Card/ATM Fraud 4 0 0	0
Stalking 0 0 0 0 0	0
Welfare Fraud 0 0 0	0
Rape   2   0   Wire Fraud   0   0   0	0 0
Sexual Assault W/Object 0 0 Hacking/Computer Invasion 1 0 0	0
Fondling 1 0 Motor Vehicle Theft 0 0 0	0
Incest 0 0 Robbery 0 0 0	0
Stolen Property Offenses 2 0 0	0
Statutory Rape	0 0
Total 9 4 Shoplifting 0 0 0	0
Theft From Building 2 0 0	0
Group B Arrests  Theft From Coin Machine  0 0 0	0
I nert From Motor Venicie 2 0 0	0
Offense Adult Juvenile Theft of Motor Vehicle Parts 0 0 0  Rad Checks 0 0 0 0 0	0
Crimos Arainst Society	U
Curiew/Loitering/ vagrancy	
Disorderly Conduct 2 0 Animal Cruelty 0 0 0 0 0 0 0 0 0 0 0 0 0 0 0 0 0 0 0	0 0
Drug Equipment Violations 4 4 2	0
Family-Non Violent 0 3 Betting/Wagering 0 0 0	0
Liquor Law Violations 1 0 Operating/Promoting Gambling 0 0	0
Peeping Tom 0 Gambling Equipment Violations 0 0 0	0
Trespass 0 0 Sports Tampering 0 0 0	0
All Other Offenses 5 0 Pronography/Obscene Material 0 0 0 0 Prostitution 0 0 0	0 0
Total Group B 19 3 Prostitution Assisting/Promoting 0 0 0	0
Purchasing Prostitution 0 0 0	0
Weapon Law Violations 0 0 0	
Total Group A Offenses 57 18 15	0 <b>0</b>

# <u>University of North Dakota PD – 2018</u>

2018 Population Estimat	е	N/A		Offen	ses	Arre	ests
Offense Overview			Group A Offenses	Reported	Cleared	Adult	Juvenile
Offense Total		325	Crimes Against Persons				
Number Cleared		119	Murder	0	0	0	0
Percent Cleared		36.62 %	Negligent Manslaughter	0	0	0	0
i ercent Oleareu		30.02 /0	Kidnapping/Abduction Rape	0 2	0	0	0
Group A Crimes per 100 population	,000	N/A	Sodomy	0	0	0	0
population			Sexual Assault W/Object	0	0	0	0
Arrest Overview			Fondling	3	1	0	0
Total Arrests		295	Incest Statutory Rape	0 0	0	0	0
Adult Arrests		291	Aggravated Assault	1	0	0	0
		4	Simple Assault	9	6	4	0
Juvenile Arrests		-	Intimidation	3	0	0	0
Unknown Age		0	Stalking	13	0	0	0
Arrests per 100,000 popul	ation	N/A	Commercial Sex Acts Involuntary Servitude	0	0	0	0
			Crimes Against Property	U	0	U	O O
Average number offenses	incident/	1.18	Arson		0	0	0
Demonstrate de la cida de			Bribery		0 0		-
Domestic Incident Victims			Burglary		5 1		
Offense	Reported	Cleared	Counterfeiting/Forgery	:			_
Murder	0	0	Destruction/Damage/Vandalism	7		1	-
Aggravated Assault	0	0	Embezzlement Extortion/Blackmail		0	0	_
Simple Assault	7	6	False Pretenses		1 1	1	
Intimidation	0	0	Credit Card/ATM Fraud	:	1 1	1	. 0
Stalking	4	0	Impersonation		0		1
Rape	0	0	Welfare Fraud		0	0	
Sodomy	0	0	Wire Fraud Identity Theft		1 0 5 1		
Sexual Assault W/Object	0	0	Hacking/Computer Invasion				_
Fondling	0	0	Motor Vehicle Theft	(	0	0	0
Incest	0	0	Robbery		0	0	_
Statutory Rape	0	0	Stolen Property Offenses Pocket-picking		1 0	0	
Kidnapping/Abduction	0	0	Purse-snatching			0	
Total	11	6	Shoplifting		0	0	0
			Theft From Building		3 0	0	
Group B Arrests			Theft From Coin Machine		0		
Offense	Adult	Juvenile	Theft From Motor Vehicle Theft of Motor Vehicle Parts	15			
Bad Checks	0	0	All Other Larceny	54			_
Curfew/Loitering/Vagrancy		0	Crimes Against Society				
Disorderly Conduct	1	0	Animal Cruelty	0	0	0	0
DUI	55	0	Drug/Narcotic Violations	59			
Family-Non Violent	0	0	Drug Equipment Violations	50			
Liquor Law Violations	140	1	Betting/Wagering	0		0	
Peeping Tom	0	0	Operating/Promoting Gambling Gambling Equipment Violations	0 0		0	
Trespass	2	0	Sports Tampering	0		0	
All Other Offenses	11	0	Pornography/Obscene Material	1	0	0	0
Total Group B	209	1	Prostitution	0		0	
	203	•	Prostitution Assisting/Promoting	0 0		0	
			Purchasing Prostitution Weapon Law Violations	5	0 3	1	
			Total Group A Offenses	325		82	-
							I and the second

# **Valley City Police Department – 2018**

2018 Population Estimat	е	6,423		Offen	ises	Arre	ests
Offense Overview			Group A Offenses	Reported	Cleared	Adult	Juvenile
Offense Total		454	Crimes Against Persons				
Number Cleared		204	Murder	0	0	0	0
Percent Cleared		44.93 %	Negligent Manslaughter	0	0	0	0
i ercent Oleareu		44.33 /0	Kidnapping/Abduction Rape	1 3	0 1	0	0 0
Group A Crimes per 100	,000	7,068.3	Sodomy	0	0	0	0
population			Sexual Assault W/Object	0	0	0	0
Arrest Overview			Fondling	5	3	0	0
Total Arrests		219	Incest Statutory Rape	0 0	0 0	0 0	0 0
Adult Arrests		170	Aggravated Assault	13	11	2	0
			Simple Assault	42	27	11	0
Juvenile Arrests		49	Intimidation	21	13	2	2
Unknown Age		0	Stalking	20	9	0	2
Arrests per 100,000 popula	ation	3,892.3	Commercial Sex Acts	0	0	0	0 0
Arrests per 100,000 popul	20011	0,002.0	Involuntary Servitude Crimes Against Property	U	U	U	U
Average number offenses/	incident	1.25					
			Arson Bribery		0 0	0	
Domestic Incident Victims			Burglary	27		2	
Offense	Reported	Cleared	Counterfeiting/Forgery	12	2 3	0	
			Destruction/Damage/Vandalism	50	17	1	
Murder	0	0	Embezzlement		1 0	0	
Aggravated Assault	4	3	Extortion/Blackmail False Pretenses		0 0 1	0 1	
Simple Assault	26	19	Credit Card/ATM Fraud		2 1 3 4	0	
Intimidation	5	2	Impersonation		0	0	
Stalking	7	2	Welfare Fraud	(	0	0	0
Rape	0	0	Wire Fraud	2		0	
Sodomy	0	0	Identity Theft	10		1 0	
Sexual Assault W/Object	0	0	Hacking/Computer Invasion  Motor Vehicle Theft	-	0 7 1	0	
Fondling	2	1	Robbery		1 1	0	
Incest	0	0	Stolen Property Offenses	4	1 2	1	0
Statutory Rape	0	0	Pocket-picking		0	0	
Kidnapping/Abduction	1	0	Purse-snatching	17		0	0 1
Total	45	27	Shoplifting Theft From Building		2 1	0	_
O D A(-			Theft From Coin Machine		0	0	
Group B Arrests			Theft From Motor Vehicle	g	9 0	0	0
Offense	Adult	Juvenile	Theft of Motor Vehicle Parts	(		0	
Bad Checks	0	0	All Other Larceny	88	3 16	1	1
Curfew/Loitering/Vagrancy	0	1	Crimes Against Society				
Disorderly Conduct	4	3	Animal Cruelty	1		0	
DUI	37	0	Drug/Narcotic Violations Drug Equipment Violations	55 47		22 17	
Family-Non Violent	0	9	Betting/Wagering	0		0	
Liquor Law Violations	47	8	Operating/Promoting Gambling	0		0	
Peeping Tom	0	0	Gambling Equipment Violations	0		0	
Trespass	1	0	Sports Tampering	0		0	
All Other Offenses	13	5	Pornography/Obscene Material Prostitution	1 0		0	
Total Group B	102	26	Prostitution Assisting/Promoting	0		0	
			Purchasing Prostitution	0		0	
			Weapon Law Violations	5		3	0
			Total Group A Offenses	454	204	68	23

# <u>Wahpeton Police Department – 2018</u>

2018 Population Estimat	е	7,836		Offen	ses	Arre	ests
Offense Overview			Group A Offenses	Reported	Cleared	Adult	Juvenile
Offense Total		469	Crimes Against Persons				
Number Cleared		183	Murder	0	0	0	0
Percent Cleared		39.02 %	Negligent Manslaughter	0	0	0	0
			Kidnapping/Abduction Rape	0 3	0	0 1	0 0
Group A Crimes per 100 population	,000	5,985.2	Sodomy	0	0	0	0
population			Sexual Assault W/Object	0	0	0	0
Arrest Overview			Fondling Incest	12 0	2	0 0	1 0
Total Arrests		341	Statutory Rape	2	0	0	0
Adult Arrests		239	Aggravated Assault	8	7	3	0
Juvenile Arrests		102	Simple Assault	69	46	16	5
Unknown Age		0	Intimidation	12	6	3	1
Onknown Age		O	Stalking Commercial Sex Acts	0 0	0	0 0	0 0
Arrests per 100,000 popul	ation	4,351.7	Involuntary Servitude	0	0	0	0
			Crimes Against Property				
Average number offenses	incident/	1.16	Arson	1	L 0	0	0
Domestic Incident			Bribery	(		0	
Victims			Burglary	12	0	1	
Offense	Reported	Cleared	Counterfeiting/Forgery	10		1	
Murder	0	0	Destruction/Damage/Vandalism Embezzlement	74		7 0	
Aggravated Assault	1	1	Extortion/Blackmail	2		0	
Simple Assault	2	2	False Pretenses	11	և 4	2	0
Intimidation	0	0	Credit Card/ATM Fraud	11		0	
Stalking	0	0	Impersonation	(		0	· ·
Rape	0	0	Welfare Fraud Wire Fraud	(		0	
Sodomy	0	0	Identity Theft			0	
Sexual Assault W/Object	0	0	Hacking/Computer Invasion	(		0	
Fondling	0	0	Motor Vehicle Theft	16		1	
Incest	0	0	Robbery	(		0	1
Statutory Rape	0	0	Stolen Property Offenses Pocket-picking	2		1 0	
Kidnapping/Abduction	0	0	Purse-snatching			0	0
Total	3	3	Shoplifting	13	6	4	0
			Theft From Building	(		0	
Group B Arrests			Theft From Coin Machine	(		0	
Offense	Adult	Juvenile	Theft From Motor Vehicle Theft of Motor Vehicle Parts	15		1 0	
Bad Checks	0	0	All Other Larceny	145		25	
Curfew/Loitering/Vagrancy		6	Crimes Against Society				
Disorderly Conduct	17	17	Animal Cruelty	0	0	0	0
DUI	15		Drug/Narcotic Violations	20	20	6	
Family-Non Violent	2	15	Drug Equipment Violations	21	21	12	2
Liquor Law Violations	44	4	Betting/Wagering	0	0	0	
Peeping Tom	0	0	Operating/Promoting Gambling Gambling Equipment Violations	0	0	0	0 0
Trespass	9	1	Sports Tampering	0	0	0	0
All Other Offenses	68		Pornography/Obscene Material	1	0	0	0
Total Group B	155		Prostitution	0	0	0	1
Total Group D	133	07	Prostitution Assisting/Promoting	0	0	0	
			Purchasing Prostitution Weapon Law Violations	0 2	0 2	0	0 1
			Total Group A Offenses	469	183	84	
				.30			

# <u>Watford City Police Department – 2018</u>

2018 Population Estimat	е	7,931		Offen	ises	Arre	ests
Offense Overview			Group A Offenses	Reported	Cleared	Adult	Juvenile
Offense Total		593	Crimes Against Persons				
Number Cleared		339	Murder	0	0	0	0
Percent Cleared		57.17 %	Negligent Manslaughter	0	0	0	0
i ercent oleared		37.17 /0	Kidnapping/Abduction Rape	0 4	0	0 0	0 0
population		Sodomy Sexual Assault W/Object	0	0	0	0	
Arrest Overview			Fondling Incest	4	1 0	1 0	0
Total Arrests		589	Statutory Rape	4	0	0	0
Adult Arrests		576	Aggravated Assault	32	27	25	2
Juvenile Arrests		13	Simple Assault	54	48	37	2
Unknown Age		0	Intimidation	30	21 0	13 0	2 0
Onknown 7 tgo		J	Stalking Commercial Sex Acts	2 0	0	0	0
Arrests per 100,000 popula	ation	7,426.6	Involuntary Servitude	0	0	0	0
			Crimes Against Property				
Average number offenses/	incident	1.31	Arson	(	0	0	0
Domestic Incident			Bribery			0	0
Victims			Burglary	10	3	1	0
Offense	Reported	Cleared	Counterfeiting/Forgery	15	3	3	0
Murder	0	0	Destruction/Damage/Vandalism	48		9	0
	16		Embezzlement	(		0	0
Aggravated Assault	33	15 30	Extortion/Blackmail False Pretenses	14		1	0 0
Simple Assault		30	Credit Card/ATM Fraud			0	0
Intimidation	4	3	Impersonation	16		2	0
Stalking	2	0	Welfare Fraud	(	0	0	0
Rape	0	0	Wire Fraud	(		0	0
Sodomy	0	0	Identity Theft	(		0	0
Sexual Assault W/Object	0	0	Hacking/Computer Invasion  Motor Vehicle Theft	12		0	0 0
Fondling	1	0	Robbery	12		0	0
Incest	0	0	Stolen Property Offenses	(		3	0
Statutory Rape	0	0	Pocket-picking	(	0	0	0
Kidnapping/Abduction	0	0	Purse-snatching	(		0	0
Total	56	48	Shoplifting			1	0
			Theft From Building Theft From Coin Machine	3		0	0
Group B Arrests			Theft From Motor Vehicle	3		2	0
Offense	Adult	Juvenile	Theft of Motor Vehicle Parts			0	0
Bad Checks	0	0	All Other Larceny	97	7 5	3	1
Curfew/Loitering/Vagrancy	0	0	Crimes Against Society				
Disorderly Conduct	68	0	Animal Cruelty	0	0	0	0
DUI	203	3	Drug/Narcotic Violations	91	1	88	
Family-Non Violent	0	n	Drug Equipment Violations	117		42	
Liquor Law Violations	9	1	Betting/Wagering	0		0	
Peeping Tom	0	0	Operating/Promoting Gambling Gambling Equipment Violations	0 0		0	
Trespass	1	0	Sports Tampering	0	1	0	
All Other Offenses	53	1	Pornography/Obscene Material	3		0	
		5	Prostitution	1	1	0	0
Total Group B	334	5	Prostitution Assisting/Promoting	1		0	0
			Purchasing Prostitution	0		0	0
			Weapon Law Violations	18 <b>593</b>			
			Total Group A Offenses	593	339	242	8

# <u>West Fargo Police Department – 2018</u>

2018 Population Estimate 37,385			Offen	ses	Arrests		
Official Overview		Group A Offenses	Reported	Cleared	Adult	Juvenile	
Offense Total		1,798	Crimes Against Persons				
Number Cleared		947	Murder	0	0	0	0
Percent Cleared		52.67 %	Negligent Manslaughter	1	0	0	0
			Kidnapping/Abduction Rape	4 13	2	2 0	0
Group A Crimes per 100, population	000	4,809.4	Sodomy	2	0	0	0
Arrest Overview			Sexual Assault W/Object Fondling	21	0	3	1
Total Arrests		1,216	Incest Statutory Rape	1 3	1 2	0 3	0 0
Adult Arrests		1,026		52 52	38	27	5
Juvenile Arrests		190	Simple Assault	227	153	80	41
			Intimidation	41	25	15	4
Unknown Age		0	Stalking	4	2	1	0
Arrests per 100,000 popula	ation	3,252.6	Commercial Sex Acts	0	0	0	0
Airests per 100,000 popule	dion	3,232.0	Involuntary Servitude	0	0	0	0
Average number offenses/i	incident	1.25	Crimes Against Property				
			Arson	(		0	
Domestic Incident			Bribery Burglary	106		1 8	
Victims	_		Counterfeiting/Forgery	31		8	
Offense	Reported	Cleared	Destruction/Damage/Vandalism	115		9	
Murder	0	0	Embezzlement	8	3 1	1	0
Aggravated Assault	29		Extortion/Blackmail	3		0	0
Simple Assault	147	93	False Pretenses	39		2	
Intimidation	14	7	Credit Card/ATM Fraud	21		1	
Stalking	3	2	Impersonation Welfare Fraud	11		0	1
Rape	3	0	Wire Fraud	11		0	1
Sodomy	1	0		31		0	0
Sexual Assault W/Object	0	0		(	0	0	0
Fondling	0	0	Motor Vehicle Theft	34		4	1
Incest	1	1	Robbery	2		0	1
Statutory Rape	2	1	Stolen Property Offenses Pocket-picking	21		9	
Kidnapping/Abduction	2	0	Purse-snatching			0	
Total	202	130		93		30	1
rotai		.00	Theft From Building	3	0	0	0
Group B Arrests			Theft From Coin Machine	(		0	
Offense	A duit	Juvenile	Theft From Motor Vehicle	49		1	
	Adult		Theft of Motor Vehicle Parts All Other Larceny	258		0 15	
Bad Checks	2	0	Crimes Against Society	230	5 34	13	13
Curfew/Loitering/Vagrancy	0	9			2		
Disorderly Conduct	21	21 2	Animal Cruelty Drug/Narcotic Violations	278		1 195	
DUI	229		Drug Equipment Violations			148	
Family-Non Violent			Betting/Wagering	280 271		0	
Liquor Law Violations			Operating/Promoting Gambling	0 0		0	0
Peeping Tom	eeping Tom 0 0		Gambling Equipment Violations	0		0	
respass 12 0		Sports Tampering	0		0		
All Other Offenses 113 20		Pornography/Obscene Material Prostitution	5	2 0	1 0		
Total Group B	451	76	Prostitution Prostitution Assisting/Promoting	0		0	
			Purchasing Prostitution	0		0	1
			Weapon Law Violations	24		10	
			Total Group A Offenses	1,798	947	575	114

# <u>Williston Police Department – 2018</u>

2018 Population Estimate 27,390			Offen	ises	Arrests		
Offerige Overview		Group A Offenses	Reported	Cleared	Adult	Juvenile	
Offense Total 2,472		Crimes Against Persons					
Number Cleared	Number Cleared 1.249 I		Murder	0	0	0	0
Percent Cleared	50.50.00		Negligent Manslaughter	0	0	0	0
			Kidnapping/Abduction Rape	7 15	7 5	8	0 0
Group A Crimes per 100 population	,000	9,025.2	Sodomy	0	0	0	0
Arrest Overview			Sexual Assault W/Object Fondling	0 35	0 13	0 3	0 1
Total Arrests		2,505	Incest Statutory Rape	0 9	0 1	0 2	0 0
Adult Arrests		2,141	Aggravated Assault	126	89	65	12
Juvenile Arrests		364	Simple Assault	335	249	202	18
			Intimidation	81	38	17	5
Unknown Age		0	Stalking	1	0	0	0
Arrests per 100,000 popula	ation	9,145.7	Commercial Sex Acts	0	0	0	0
Arrests per 100,000 popul	allon	3,143.7	Involuntary Servitude	0	0	0	0
Average number offenses/	incident	1.22	Crimes Against Property				
			Arson			0	
Domestic Incident			Bribery	10/		0	
Victims			Burglary Counterfeiting/Forgery	104 75		9 5	
Offense	Reported	Cleared	Destruction/Damage/Vandalism	262		18	
Murder	0	0	Embezzlement	3		0	
Aggravated Assault	70	62	Extortion/Blackmail	C	0	0	0
Simple Assault	219	178	False Pretenses	51	10	10	0
Intimidation	11	8	Credit Card/ATM Fraud	12	5	1	
Stalking	0	0	Impersonation	64		1	
Rape	1	1	Welfare Fraud	1	1	0	
Sodomy	0	0	Wire Fraud Identity Theft	3		0	
Sexual Assault W/Object	0	0	Hacking/Computer Invasion			0	
	4	2	Motor Vehicle Theft	83		8	
Fondling	-	_	Robbery	2	0	0	0
Incest	0	0	Stolen Property Offenses	30	26	14	5
Statutory Rape	0	0	Pocket-picking	(	0	0	0
Kidnapping/Abduction	6	6	Purse-snatching	(		0	1
Total	311	257	Shoplifting	183		153	
			Theft From Building Theft From Coin Machine	16		1 0	
Group B Arrests			Theft From Motor Vehicle	89		8	
Offense	Adult	Juvenile	Theft of Motor Vehicle Parts	11		0	
Bad Checks	0	0	All Other Larceny	317	7 63	42	9
Curfew/Loitering/Vagrancy	0	39	Crimes Against Society				
Disorderly Conduct	82	118	Animal Cruelty	9	1	1	. 0
DUI	211	1 10	Drug/Narcotic Violations	254 230		185	
Family-Non Violent			Drug Equipment Violations	226 190		62	10
1	1	0	Betting/Wagering	0		0	
Liquor Law Violations	80		Operating/Promoting Gambling	-		0	
Peeping Tom			Gambling Equipment Violations			0	
Trespass			Sports Tampering Pornography/Obscene Material	0 17	0 5	3	
All Other Offenses			Prostitution	1	0	0	
Total Group B	1,301	229	Prostitution Assisting/Promoting	0	0	0	
			Purchasing Prostitution	0	0	0	0
			Weapon Law Violations	49			
			Total Group A Offenses	2,472	1,249	840	135

# Wishek Police Department – 2018

2018 Population Estimate 927			Offer	ises	Arrests		
Offense Overview		Group A Offenses	Reported	Cleared	Adult	Juvenile	
Offense Total		14	Crimes Against Persons				
Number Cleared		6	Murder	0	0	0	0
Percent Cleared		42.86 %	Negligent Manslaughter	0	0	0	0
i ercent Oleared			Kidnapping/Abduction Rape	0	0	0	0 0
Group A Crimes per 100	,000	1,510.2	Sodomy	0	0	0	0
population			Sexual Assault W/Object	0	0	0	0
Arrest Overview			Fondling	0	0	0	0
Total Arrests		11	Incest	0	0	0	0
		8	Statutory Rape Aggravated Assault	0	0	0 0	0 0
Adult Arrests		_	Simple Assault	3	3	2	1
Juvenile Arrests		3	Intimidation	2	1	1	0
Unknown Age		0	Stalking	0	0	0	0
Arresta per 100 000 penul	ation	1,186.6	Commercial Sex Acts	0	0	0	0
Arrests per 100,000 popula	allon	1,100.0	Involuntary Servitude	0	0	0	0
Average number offenses/	incident	1.00	Crimes Against Property				
			Arson	(		0	
Domestic Incident			Bribery		0 0	0	
Victims			Burglary Counterfeiting/Forgery		0 0	0	
Offense	Reported	Cleared	Destruction/Damage/Vandalism		2 2	2	
Murder	0	0	Embezzlement	(	0	0	0
Aggravated Assault	0	0	Extortion/Blackmail	(	0	0	
Simple Assault	2	2	False Pretenses		0	0	
Intimidation	1	1	Credit Card/ATM Fraud Impersonation		0 0	0	
Stalking	0	0	Welfare Fraud			0	
Rape	0	0	Wire Fraud		0	0	
Sodomy	0	0	Identity Theft	1	0	0	0
Sexual Assault W/Object	0	0	Hacking/Computer Invasion		0	0	
Fondling	0	0	Motor Vehicle Theft		0	0	
Incest	0	0	Robbery Stolen Property Offenses		0 0	0	
Statutory Rape	0	0	Pocket-picking		0 0	0	
Kidnapping/Abduction	0	0	Purse-snatching			0	
Total	3	3	Shoplifting	(	0	0	0
			Theft From Building		0	0	
Group B Arrests			Theft From Coin Machine Theft From Motor Vehicle		0	0	
Offense	Adult	Juvenile	Theft of Motor Vehicle Parts		0 0	0	
Bad Checks	0	0	All Other Larceny		3 0	0	
Curfew/Loitering/Vagrancy		0	Crimes Against Society				
Disorderly Conduct	2	0	Animal Cruelty	C	0	0	0
DUI	0	1	Drug/Narcotic Violations	C		0	
Family-Non Violent	0	0	Drug Equipment Violations	C	0	0	0
Liquor Law Violations	0	0	Betting/Wagering	С		0	
Peeping Tom			Operating/Promoting Gambling	C		0	
			Gambling Equipment Violations Sports Tampering	C		0	
Trespass			Pornography/Obscene Material			0	
	Il Other Offenses 1 1		Prostitution	C	0	0	0
Total Group B	3	2	Prostitution Assisting/Promoting	C		0	
			Purchasing Prostitution	C		0	
			Weapon Law Violations Total Group A Offenses	14		0 <b>5</b>	
			Total Gloup A Offenses	14		3	'

# ND State Highway Patrol – 2018

2018 Population Estimate N/A			Offen	ses	Arrests		
Offense Overview		Group A Offenses	Reported	Cleared	Adult	Juvenile	
Offense Total		1,236	Crimes Against Persons				
Number Cleared 1.222 I		Murder	0	0	0	0	
Percent Cleared		98.87 %	Negligent Manslaughter	0	0	0	0
i ercent oleared		30.07 /0	Kidnapping/Abduction Rape	0 0	0	0 0	0
Group A Crimes per 100	,000	N/A	Sodomy	0	0	0	0
population			Sexual Assault W/Object	0	0	0	0
Arrest Overview			Fondling	0	0	0	0
Total Arrests		2,808	Incest Statutory Rape	0 0	0	0 0	0
Adult Arrests		2,615	Aggravated Assault	6	6	1	3
Juvenile Arrests		193	Simple Assault	13	11	8	1
			Intimidation	4	4	2	0
Unknown Age		0	Stalking	0	0	0	0
Arrests per 100,000 popula	ation	N/A	Commercial Sex Acts Involuntary Servitude	0 0	0	0 0	0
7.1100.to por 100,000 populi	20011	14/1	Crimes Against Property	U	0	U	U
Average number offenses/	incident	1.60					
			Arson Bribery	(		0	
Domestic Incident Victims			Burglary			0	
Offense	Reported	Cleared	Counterfeiting/Forgery	Į.	5 5	3	0
	·		Destruction/Damage/Vandalism	g	8	4	0
Murder	0	0 1	Embezzlement	(		0	
Aggravated Assault			Extortion/Blackmail False Pretenses	39		0 24	
Simple Assault	5	3	Credit Card/ATM Fraud	3:		0	
Intimidation	0	0	Impersonation		3	1	
Stalking	0	0	Welfare Fraud	(	0	0	0
Rape	0	0	Wire Fraud	(		0	0
Sodomy	0	0	Identity Theft	3		1	0
Sexual Assault W/Object	0	0	Hacking/Computer Invasion  Motor Vehicle Theft	18		0	
Fondling	0	0	Robbery	(		0	
Incest	0	0	Stolen Property Offenses	12	11	7	2
Statutory Rape	0	0	Pocket-picking	(	0	0	0
Kidnapping/Abduction	0	0	Purse-snatching	(		0	
Total	6	4	Shoplifting Theft From Building	(	0 0	0	
			Theft From Coin Machine		0	0	
Group B Arrests			Theft From Motor Vehicle	(		0	
Offense	Adult	Juvenile	Theft of Motor Vehicle Parts	(	0	0	0
Bad Checks	0	0	All Other Larceny		l 1	1	0
Curfew/Loitering/Vagrancy	0	0	Crimes Against Society				
Disorderly Conduct	15	4	Animal Cruelty	0 0		0	
DUI	1,137	14	Drug/Narcotic Violations	527	524	322	
Family-Non Violent	1	0	Drug Equipment Violations Betting/Wagering	548 54		391 0	
Liquor Law Violations	410	39	Operating/Promoting Gambling	0	0	0	
Peeping Tom	0	0	Gambling Equipment Violations	_		0	
Trespass	ass 0 0		Sports Tampering				0
All Other Offenses	251 82		Pornography/Obscene Material	0	0		
Total Group B	1,814	139	Prostitution	0	0	0	
	·		Prostitution Assisting/Promoting Purchasing Prostitution	0	0	0	
			Weapon Law Violations	47	47	30	-
			Total Group A Offenses	1,236			
							I .

# **NIBRS OFFENSE DEFINITIONS**

# NATIONAL INCIDENT-BASED CRIME REPORTING OFFENSE DEFINITIONS

Offenses in National Incident-Base Reporting System are divided into two groups designated as Group A and Group B crimes. Information on the number of Group A offenses known to law enforcement, the number cleared by arrest or exceptional means, and the number of persons arrested is reported monthly. Arrest data are reported for Group A and Group B offenses.

<u>NOTE</u>: The classifications of these offenses for NIBRS reporting purposes as of 2018 are based on law enforcement investigation as opposed to determination by a court, medical examiner, jury, or other judicial hearing.

# **GROUP 'A' OFFENSES:**

#### ANIMAL CRUELTY

Offense Code **720** (Crimes Against Society)

Intentionally, knowingly, or recklessly taking an action that mistreats or kills any animal without just cause, such as torturing, tormenting, mutilation, maiming, poisoning, or abandonment. Included are instances of duty to provide care, e.g., shelter, food, water, care if sick or injured; transporting or confining an animal in a manner likely to cause injury or death; causing an animal to fight with another; inflicting excessive or repeated unnecessary pain or suffering, e.g., uses objects to beat or injure an animal. This definition does not include proper maintenance of animals for show or sport; use of animals for food, lawful hunting, fishing or trapping.

#### **ARSON**

Offense Code **200** (Crimes Against Property)

To unlawfully and intentionally damage, or attempt to damage, any real or personal property by fire or incendiary device.

#### ASSAULT - AGGRAVATED

Offense Code **13A** (Crimes Against Persons)

An unlawful attack by one person upon another wherein the offender uses or displays a weapon in a threatening manner, or the victim suffers obvious severe or aggravated bodily injury involving apparent broken bones, loss of teeth, possible internal injury, severe laceration, or loss of consciousness.

# ASSAULT - SIMPLE

Offense Code **13B** (Crimes Against Persons)

An unlawful physical attack by one person upon another where neither the offender displays a weapon, nor the victim suffers obvious severe or aggravated bodily injury involving apparent broken bones, loss of teeth, possible internal injury, severe laceration, or loss of consciousness.

#### ASSAULT – INTIMIDATION

Offense Code **13C** (Crimes Against Persons)

To unlawfully place another person in reasonable fear of bodily harm through the use of threatening words and/or other conduct, but without displaying a weapon or subjecting the victim to actual physical attack.

#### ASSAULT - STALKING

Offense Code **13D** (Crimes Against Persons)

To engage in an intentional pattern of conduct consisting of two or more acts directed at a specific person which frightens, intimidates, or harasses that person, and which serves no legitimate purpose. The course of conduct must be such as would cause a reasonable person to experience fear, intimidation, or harassment.

**NOTE:** By definition there are no "attempted" assaults, only completed assaults.

# **BRIBERY** (Except Sports Bribery)

Offense Code **510** (Crimes Against Property)

The offering, giving, receiving or soliciting of anything of value (i.e., a bribe, gratuity, or kickback) to sway the judgment or action of a person in a position of trust or influence.

#### BURGLARY/BREAKING AND ENTERING

Offense Code **220** (Crimes Against Property)

The unlawful entry into a building or other structure with the intent to commit a felony or a theft.

When a hotel, motel, inn or other temporary lodging, or a rental storage facility is burglarized, the number of premises (e.g., rooms, suites, units, storage compartments, etc.) entered must be reported.

Incidental damage resulting from a burglary may be reported under the offense category "Destruction/Damage/Vandalism" if the damage is "substantial".

### **COUNTERFEITING/FORGERY**

Offense Code **250** (Crimes Against Property)

The altering, copying, or imitation of something, without authority or right, with the intent to deceive or defraud by passing the copy or thing altered or imitated as that which is original or genuine; or the selling, buying, or possession of an altered, copied, or imitated thing with the intent to deceive or defraud.

#### DESTRUCTION/DAMAGE/VANDALISM OF PROPERTY

Offense Code **290** (Crimes Against Property)

To willfully or maliciously destroy, damage, deface, or otherwise injure real or personal property without the consent of the owner or the person having custody or control of it.

Damage that is incidental to the commission of another offense may be reported separately if the damage is "substantial", except the incidental damage caused by fighting a fire caused by an arson offense should be indicated as part of the loss caused by burning.

### **DRUG/NARCOTIC VIOLATIONS** (Except "DUI)

Offense Code **35A** (Crimes Against Society)

The unlawful cultivation, manufacture, distribution, sale, purchase, use, possession, transportation or importation of any controlled drug or narcotic substance.

# DRUG EQUIPMENT VIOLATIONS

Offense Code **35B** (Crimes Against Society)

The unlawful manufacture, sale, purchase, possession, or transportation of equipment or devices utilized in preparing or using drugs or narcotics

### **EMBEZZLEMENT**

Offense Code **270** (Crimes Against Property)

The unlawful misappropriation by an offender to his/her own use or purpose of money, property, or some other thing of value entrusted to his/her care, custody or control.

#### EXTORTION/BLACKMAIL

Offense Code **210** (Crimes Against Property)

To unlawfully obtain money, property, or any other thing of value, either tangible or intangible, through the use or threat of force, misuse of authority, threat of criminal prosecution, threat of destruction of reputation or social standing, or through other coercive means.

### FRAUD - FALSE PRETENSES/SWINDLE/CONFIDENCE GAME

Offense Code **26A** (Crimes Against Property)

The intentional misrepresentation of existing fact or condition, or the use of some other deceptive scheme or device, to obtain money, goods, or other things of value.

# FRAUD - CREDIT CARD/AUTOMATIC TELLER MACHINE FRAUD

Offense Code **26B** (Crimes Against Property)

The unlawful use of a credit (or debit) card or automatic teller machine for fraudulent purposes.

#### FRAUD - IMPERSONATION

Offense Code **26C** (Crimes Against Property)

Falsely representing one's identity or position, and acting in the character or position thus unlawfully assumed, to deceive others and thereby gain a profit or advantage, enjoy some right or privilege, or subject another person or entity to an expense, charge, or liability that would not have otherwise been incurred.

### FRAUD - WELFARE FRAUD

Offense Code **26D** (Crimes Against Property)

The use of deceitful statements, practices, or devices to unlawfully obtain welfare benefits.

#### FRAUD - WIRE FRAUD

Offense Code **26E** (Crimes Against Property)

The use of an electric or electronic communications facility to intentionally transmit a false and/or deceptive message in furtherance of a fraudulent activity.

#### FRAUD - IDENTITY THEFT

Offense Code **26F** (Crime Against Property)

Wrongfully obtaining and using another person's personal data (e.g., name, date of birth, Social Security Number, driver's license number, credit card number).

#### FRAUD - HACKING/COMPUTER INVASION

Offense Code **26G** (Crime Against Property)

Wrongfully gaining access to another person's or institution's computer software, hardware, or network without authorized permissions or security clearances.

### GAMBLING - BETTING/WAGERING

Offense Code **39A** (Crimes Against Society)

To unlawfully stake money or something else of value on the happening of an uncertain event or on the ascertainment of a fact in dispute.

#### GAMBLING - OPERATING/PROMOTING/ASSISTING GAMBLING

Offense Code **39B** (Crimes Against Society)

To unlawfully operate, promote, or assist in the operation of a game of chance, lottery, or other gambling activity.

### **GAMBLING – GAMBLING EQUIPMENT VIOLATIONS**

Offense Code **39C** (Crimes Against Society)

To unlawfully manufacture, sell, buy, possess, or transport equipment, devices, and/or goods used for gambling purposes.

### **GAMBLING – SPORTS TAMPERING**

Offense Code **39D** (Crimes Against Society)

To unlawfully alter, meddle in, or otherwise interfere with a sporting contest or event for the purpose of gaining a gambling advantage.

#### HOMICIDE - MURDER AND NON-NEGLIGENT MANSLAUGHTER

Offense Code **09A** (Crimes Against Persons)

The willful (non-negligent) killing of one human being by another.

"Assault to Murder" and Attempted Murder" are to be reported as Aggravated Assault.

#### **HOMICIDE – NEGLIGENT MANSLAUGHTER**

Offense Code **09B** (Crimes Against Persons)

The killing of another person through negligence. The offense does not include "Vehicular Manslaughter" which is reportable as offense 09E.

#### **HUMAN TRAFFICKING – COMMERCIAL SEX ACTS**

Offense Code **64A** (Crime Against Person)

Inducing a person by force, fraud, or coercion to participate in commercial sex acts, or in which the person induced to perform such act(s) has not attained 18 years of age.

# HUMAN TRAFFICKING - INVOLUNTARY SERVITUDE

Offense Code **64B** (Crime Against Person)

The obtaining of a person(s) through recruitment, harboring, transportation, or provision, and subjecting such persons by force, fraud, or coercion into involuntary servitude, peonage, debt bondage, or slavery (not to include commercial sex acts).

#### KIDNAPPING/ABDUCTION

Offense Code **100** (Crimes Against Persons)

The unlawful seizure, transportation, and/or detention of a person against his/her will, or of a minor without the consent of his/her custodial parent(s) or legal guardian(s).

#### LARCENY/THEFT - POCKET-PICKING

Offense Code **23A** (Crimes Against Property)

The theft of articles from another person's physical possession by stealth where the victim usually does not become immediately aware of the theft.

### LARCENY/THEFT - PURSE-SNATCHING

Offense Code **23B** (Crimes Against Property)

The grabbing or snatching of a purse, handbag, etc., from the physical possession of another person.

#### LARCENY/THEFT - SHOPLIFTING

Offense Code **23**C (Crimes Against Property)

The theft, by someone other than an employee of the victim, of goods or merchandise exposed for sale.

### LARCENY/THEFT - THEFT FROM BUILDING

Offense Code **23D** (Crimes Against Property)

A theft from within a building which is either open to the general public or to which the offender has legal access.

#### LARCENY/THEFT – THEFT FROM COIN-OPERATED MACHINE OR DEVICE

Offense Code **23E** (Crimes Against Property)

A theft from a machine or device that is operated or activated by the use of coins.

# LARCENY/THEFT - THEFT FROM MOTOR VEHICLE

Offense Code **23F** (Crimes Against Property)

The theft of articles from a motor vehicle, whether locked or unlocked. (Except "Theft of Motor Vehicle. Parts or Accessories)

### LARCENY/THEFT - THEFT OF MOTOR VEHICLE PARTS OR ACCESSORIES

Offense Code **23G** (Crimes Against Property)

The theft of any part or accessory affixed to the interior or exterior of a motor vehicle in a manner which would make the item an attachment of the vehicle or necessary for its operation.

#### LARCENY/THEFT - ALL OTHER LARCENY

Offense Code **23H** (Crimes Against Property)

All thefts that do not fit any of the definitions of the specific subcategories of Larceny/Theft listed above.

This subcategory includes thefts from fenced enclosures, boats and airplanes. Thefts of animals, lawn mowers, lawn furniture, hand tools, and farm and construction equipment are also included where no break-in of a structure in involved.

#### MOTOR VEHICLE THEFT

Offense Code **240** (Crimes Against Property)

The theft of a motor vehicle, including automobiles, buses, recreational vehicles, trucks, and other motor vehicles.

#### PORNOGRAPHY/OBSCENE MATERIAL

Offense Code **370** (Crimes Against Society)

The violation of laws or ordinances prohibiting the manufacture, publishing, sale, purchase, or possession of sexually explicit material, e.g., literature, photographs, etc.

#### **PROSTITUTION**

Offense Code **40A** (Crimes Against Society)

To unlawfully engage in sexual relations for profit.

### PROSTITUTION – ASSISTING OR PROMOTING

Offense Code **40B** (Crimes Against Society)

To solicit customers or transport persons for prostitution purposes; to own, manage, or operate a dwelling or other establishment for the purpose of providing a place where prostitution is performed; or to otherwise assist or promote prostitution.

#### PROSTITUTION - PURCHASING

Offense Code **40C** (Crime Against Society)

To purchase or trade anything of value for commercial sex acts.

#### **ROBBERY**

Offense Code **120** (Crimes Against Property)

The taking or attempting to take anything of value under confrontational circumstances from the control, custody, or care of another person by force or threat of force or violence and/or by putting the victim in fear of immediate harm.

Because some type of assault is an element of the crime of Robbery, an assault should not be reported as a separate crime as long as it was performed in furtherance of the robbery. However, if the injury results in death, a Homicide Offense must also be reported.

In a bank robbery, the primary victim would be the "Financial Institution," but the teller toward whom the robber pointed the gun and made a demand should also be reported as a victim.

## SEX OFFENSES – RAPE (Except "Statutory Rape")

Offense Code 11A (Crimes Against Persons)

The carnal knowledge of a person, without the consent of the victim, including instances where the victim is incapable of giving consent because of his/her age or because of his/her temporary or permanent mental or physical incapacity.

#### SEX OFFENSES - SODOMY

Offense Code 11B (Crimes Against Persons)

Oral or anal sexual intercourse with another person, without the consent of the victim, including instances where the victim is incapable of giving consent because of his/her age or because of his/her temporary or permanent mental or physical incapacity.

(This includes members of the same sex.)

### SEX OFFENSES - SEXUAL ASSAULT WITH AN OBJECT

Offense Code 11C (Crimes Against Persons)

To use an object or instrument to unlawfully penetrate, however slightly, the genital or anal opening of the body of another person, without the consent of the victim, including instances where the victim is incapable of giving consent because of his/her age or because of his/her temporary or permanent mental or physical incapacity.

#### SEX OFFENSES - FONDLING

Offense Code **11D** (Crimes Against Persons)

The touching of the private body parts of another person for the purpose of sexual gratification, without consent of the victim including instances where the victim is incapable of giving consent because of his/her age or because of his/her temporary or permanent mental or physical incapacity.

#### SEX OFFENSES, NON-FORCIBLE – INCEST

Offense Code **36A** (Crimes Against Persons)

Non-forcible sexual intercourse between persons who are related to each other within the degrees wherein marriage is prohibited by law.

### SEX OFFENSES, NON-FORCIBLE - STATUTORY RAPE

Offense Code **36B** (Crimes Against Persons)

Non-forcible sexual intercourse with a person who is under the statutory age of consent.

"With the consent of the victim" is an element of Statutory Rape. In addition, there is no force or coercion used in Statutory Rape; the act is not an attack.

#### STOLEN PROPERTY OFFENSES

Offense Code **280** (Crimes Against Property)

Receiving, buying, selling, possessing, concealing, or transporting any property with the knowledge that it has been unlawfully taken, as by Burglary, Embezzlement, Fraud, Larceny/Theft, Robbery, etc.

#### WEAPON LAW VIOLATIONS

Offense Code **520** (Crimes Against Society)

The violation of laws or ordinances prohibiting the manufacture, sale, purchase, transportation, possession, concealment, or use of firearms, cutting instruments, explosives, incendiary devices or other deadly weapons.

# **GROUP 'B' OFFENSES:**

**BAD CHECKS** (Except counterfeited or forged checks)

Offense Code **90A** (Crimes Against Property)

Knowingly and intentionally writing and/or negotiating checks drawn against insufficient or nonexistent funds.

### **CURFEW/LOITERING/VAGRANCY**

Offense Code **90B** (Crimes Against Society)

The violation of a court order, regulation, ordinance, or law requiring the withdrawal of persons from the streets of other specified areas; prohibiting persons from remaining in an area or place in an idle or aimless manner; or prohibiting persons from going from place to place without visible means of support.

#### DISORDERLY CONDUCT

Offense Code **90C** (Crimes Against Society)

Any behavior that tends to disturb the public peace or decorum, scandalizes the community, or shock the public sense of morality.

### DRIVING UNDER THE INFLUENCE

Offense Code **90D** (Crimes Against Society)

Driving or operating a motor vehicle or common carrier while mentally or physically impaired as the result of consuming an alcoholic beverage or using a drug or narcotic. This offense includes being in "Actual Physical Control."

### **DRUNKENNESS (Except DUI)**

Offense Code **90E** (This is not a crime.)

To drink alcoholic beverages to the extent that one's mental faculties and physical coordination are substantially impaired.

# **FAMILY OFFENSE, NON-VIOLENT**

Offense Code **90F** (Crimes Against Persons and Society)

Unlawful, nonviolent acts by a family member (or legal guardian) that threaten the physical, mental, or economic well-being or morals of another family member, and that are not classifiable as other offenses, such as Assault, Incest, Statutory Rape, etc.

This offense includes: Abandonment; Desertion; Neglect; Nonsupport; Nonviolent Abuse; or Non-Violent Cruelty to other family members. It also includes the nonpayment of court-ordered alimony, as long as it is not considered Contempt of Court within the reporting jurisdiction. Do not include victims of these offenses who are taken into custody for their own protection.

# **LIQUOR LAW VIOLATIONS** (Except DUI and Drunkenness)

Offense Code **90G** (Crimes Against Society)

The violation of laws or ordinances prohibiting the manufacture, sale, purchase, transportation, possession, or use of alcoholic beverages.

#### PEEPING TOM

Offense Code **90H** (Crimes Against Society)

To secretly look through a window, doorway, keyhole, or other aperture for the purpose of voveurism.

# TRESPASS ON REAL PROPERTY

Offense Code **90J** (Crimes Against Society)

To unlawfully enter land, a dwelling, or other real property.

# **ALL OTHER OFFENSES**

Offense Code **90Z** (Crimes Against Persons, Property and Society)

All crimes that are not Group A offenses and not included in one of the specifically named Group B crime categories listed above.

Traffic offenses, except for Hit and Run, are excluded.

# FULL-TIME LAW ENFORCEMENT EMPLOYEES

# NUMBER OF FULL-TIME LAW ENFORCEMENT EMPLOYEES REPORTED BY UCR AGENCIES AS OF OCTOBER 31, 2018

		forcement icers	Civilian Personnel		Total Full-Time				
Agency	Male	Female	Male	Female	Male	Female	Total	Population	
Adams SO	5	1			5	1	6	2,288	
Barnes SO	8	1		1	8	2	10	4,145	
Valley City PD	12	2		1	12	3	15	6,423	
Benson SO	3	1			3	1	4	6,895	
Billings SO	5	1			5	1	6	820	
Medora PD	2				2		2	135	
Bottineau SO	11		5	5	16	5	21	6,470	
Bowman SO	3		1		4		4	1,473	
Bowman PD	4			1	4	1	5	1,661	
Burke SO	3			1	3	1	4	1,849	
Powers Lake PD	1				1		1	284	
Burleigh SO	49	5	51	41	100	46	146	17,410	
Bismarck PD	114	13	11	19	125	32	157	74,644	
Lincoln PD	4				4		4	3,956	
Bismarck State PD *	2		1		3		3		
Cass SO	88	23	38	22	126	45	171	17,773	
Fargo PD	151	23	•	22	151	45	196	124,906	
West Fargo PD	57	4	1	12	58	16	74	37,385	
NDSU PD *	11	4	2	6	13	10	23		
Cavalier SO	6		1	5	7	5	12	3,689	
Dickey SO	3			1	3	1	4	1,889	
Ellendale PD	2				2		2	1,158	
Oakes PD	3				3		3	1,703	
Divide SO	6				6		6	2,295	
Dunn SO	15	1		2	15	3	18	3,144	
Killdeer PD	5				5		5	1,219	
Eddy SO	4	1	1		5	1	6	2,280	
Emmons SO	5			1	5	1	6	3,232	
Foster SO	3			1	3	1	4	1,201	
Carrington PD	4	1			4	1	5	2,007	
Golden Valley SO	4			1	4	1	5	1,785	
Grand Forks SO	32	1		6	32	7	39	10,531	
Grand Forks PD	75	13	5	10	80	23	103	57,662	
Northwood PD	2				2		2	897	
Emerado PD	1				1		1	453	
Thompson PD	1				1		1	1,014	
UND PD *	18			1	18	1	19		
Grant SO	4	1			4	1	5	2,347	
Griggs SO	2	1			2	1	3	2,212	
Hettinger SO	3	1		1	3	2	5	2,457	
Kidder SO	3			1	3	1	4	1,743	
Steele PD	1				1		1	716	
LaMoure SO	4	1		1	4	2	6	4,035	
Logan SO	3				3		3	1,112	
Napoleon PD	1				1		1	773	
McHenry SO	7	1			7	1	8	5,908	
McIntosh SO	2	1			2	1	3	1,624	
Wishek PD	2				2		2	927	
McKenzie SO	26	7	1	16	27	23	50	5,818	
Watford City PD	22	4		4	22	8	30	7,931	
Arnegard PD	2				2		2	158	
McLean SO	25		8	8	33	8	41	9,677	
Mercer SO	17	3	4	10	21	13	34	2,722	
Beulah PD	5		······································	1	5	1	6	3,288	
Hazen PD	4			1	4		4	2,366	
Morton SO	32	4	2	7	34	11	45	8,191	
Mandan PD	30	5	2	4	32	9	41	22,743	
* Included in City's Dec		: ,	-	; 7	32	. /	11	22,773	

<sup>\*</sup> Included in City's Population

	Law Enforcement Officers		Civilian Personnel		Total Full-Time				
Agency	Male	Female	Male	Female	Male	Female	Total	Population	
Mountrail SO	10	2	1	11	11	13	24	5,067	
New Town PD	6	1		1	6	2	8	2,626	
Stanley PD	5				5		5	2,883	
Nelson SO	4	1		1	4	2	6	2,878	
Oliver SO	4	-	1	-	5		5	1,933	
Pembina SO	9		1	6	10	6	16	5,572	
Cavalier PD	3				3		3	1,264	
Pierce SO	4		19	15	23	15	38	1,339	
Rugby PD	4	1		13	4	1	5	2,679	
Ramsey SO	6	1		1	6	2	8	4,085	
Devils Lake PD	15	4	1	1	16	5	21	7,314	
Ransom SO	4	4	1	1	5	ļ J	5	3,154	
Lisbon PD	2	1	1		2	1	3		
Renville SO		1				1		2,063	
	6	2	2	1.	6	10	6	2,433	
Richland SO	16		3	16	19	18	37	8,334	
Wahpeton PD	12	3		2	12	5	17	7,836	
NDSCS PD *	2	1		1	2	2	4		
Rolette SO	5	1	9	7	14	8	22	12,523	
Rolla PD	3				3		3	1,314	
Rolette PD								606	
Sargent SO	5			1	5	1	6	3,821	
Sheridan SO	3				3		3	1,344	
Sioux SO	1				1		1	4,360	
Slope SO	1				1		1	768	
Stark SO	21	2		5	21	7	28	6,939	
Dickinson PD	35	6	1	19	63	25	61	22,878	
Belfield PD	2	1		1	2	2	4	1,006	
Steele SO	3				3		3	1,885	
Stutsman SO	10	2		2	10	4	14	5,465	
Jamestown PD	31			4	31	4	35	15,378	
Towner SO	6				6		6	2,230	
Traill SO	9	1		5	9	6	15	7,910	
Walsh SO	11	1	3	4	14	5	19	6,481	
Grafton PD	8	1		1	8	2	10	4.216	
Ward SO	31	6	33	23	64	29	93	16,167	
Kenmare PD	1	1			1	1	2	1,027	
Minot PD	60	23	2	21	62	44	106	48.829	
Burlington PD	2		-		2	1	2	1,227	
Surrey PD	3				3		3	1,453	
Berthold PD	1				1	<u> </u>	1	503	
Wells SO	3			1	3	1	4	1,790	
Harvey PD	3			1	3	1	3	1,790	
Fessenden PD	1				1		1	449	
Williams SO	37	4	19	24	56	28	84	5,164	
Tioga PD	3/	4	19	24	30	28	5		
- 6 -		10	-1					1,542	
Williston PD	50	10	1	21	51	31	82	27,390	
Ray PD	1		10	1 2-	1		1	813	
Highway Patrol	145	6	12	26	157	32	189		
Total	1,524	206	241	434	1,792	640	2,405	760,077	

<sup>\*</sup> Included in City's Population