# Office of Attorney General

## **Bureau of Criminal Investigation**

Crime in North Dakota, 2017

Wayne Stenehjem Attorney General

Prepared by Colleen Weltz NIBRS/UCR Program Manager 2018

#### INTRODUCTION

The North Dakota Incident-Based Reporting (IBR) program involves the collection, compilation, and analysis of crime and arrest statistics reported by the various local law enforcement agencies throughout the state. Fifty-three sheriff departments, 54 police departments, 10 Task Forces and the ND Highway Patrol reported to the ND IBR program in 2017.

Every effort is taken to include the homicide offenses/arrests that occur on the Tribal Law Enforcement jurisdictions. Tribal law enforcement agencies do not participate in the state ND IBR program.

**INCIDENT-BASED REPORTING:** North Dakota law enforcement agencies use a standard incident form or RMS software to collect data on each incident reported to their respective agencies. Data collected includes: type of incident, where and when the incident took place, victim characteristics, suspect/arrestee characteristics, property involved in the incident, etc.

To allow for comparison among several geographic or jurisdictional areas with differing populations or to allow comparisons across time in an area undergoing population fluctuations, the ND IBR program provides for the calculation of crime rates to remove any potential biases created by population differences. Because a rate relates the incidence of activity to population, it is possible to measure annual fluctuations in criminal activity by comparing rates of crime reported in any given year with those reported in other years. National publications report crime rates calculated based on the number of reported offenses per 100,000 population. This publication provides crime rate information calculated in the same manner.

#### **Trends**

The 2017 Crime in North Dakota is based solely upon incident data. Data submitted by ND IBR to the FBI is converted from incident based statistics to the summary system of reporting. In the FBI data, only the most serious of the eight Index crimes are reported. The number of victims is counted in the most serious offenses of homicide, assault, kidnapping or rape. We strongly discourage attempting to compare the ND IBR data to any previously UCR Summary data released by North Dakota or the FBI in the Crime in the United States publications. The data sets are not comparable due to the number of types of crimes reported and that all offenses in the incident are reported in ND IBR.

#### Differences between ND IBRS and FBI released data

The Crime in North Dakota 2017 is a crime statistic publication using the National Incident-Based Reporting System (NIBRS). There are important factors that must be considered when reading or using this report as well as crime statistic reports available from the FBI or other sources:

- 1. The data used to compile this report are based on a "snapshot" of the ND state repository database as of April 12th, 2018. In NIBRS, there are no 'fixed" statistics because law enforcement agencies update their incidents as new information becomes available
- 2. The data used in this report are based on the NIBRS method of submitting crime statistics. It is more comprehensive and detailed than the Summary Reporting System used in the past so the statistics in NIBRS and Summary Reporting should not be compared.
- 3. The data displayed in this report should not be compared to the FBI Crime in the US 2017 report which will be published later this year. Even though North Dakota forwards the crime data submitted via NIBRS to the FBI, the FBI converts that data to the Summary Reporting System and the offenses are counted differently.
- 4. The data displayed per agency in this report should <u>not</u> be used to compare to other agencies or compile "ranking" of cities and counties. There are several variables which contribute to crime in a particular jurisdiction, including the demographics/economics/cultural makeup of the population, the local industrial/economic base, its dependence upon neighboring jurisdictions, the transportation system, its economic dependence on non-residents (such as tourists, shoppers, or other day-time visitors), and its proximity to military installations, correctional facilities, universities/colleges, or state hospitals.

#### **Classification of Offenses**

All offenses are classified on the basis of law enforcement investigation in accordance with national IBRS offense definitions and are not necessarily identical to the NDCC definitions. Because NIBRS identifies and tallies law enforcement contact, offense classifications are not based on filings of the prosecutor, court, medical examiner, jury, or other judicial or subsequent findings.

#### **National Incident-Based Reporting System (NIBRS)**

NIBRS divides offenses into two (2) categories of offenses designated as Group A - Incident and Group B -Arrest.

- 1. The Group A offenses collected in the NIBRS program are: Animal Cruelty; Arson; Assaults; Bribery; Burglary; Counterfeiting/Forgery; Destruction/Damage/Vandalism of Property; Drug/Narcotic Offenses; Embezzlement; Extortion/Blackmail; Frauds; Gambling Offenses; Homicide Offenses; Human Trafficking; Kidnapping/Abduction; Larceny/Theft Offenses; Motor Vehicle Theft; Pornography/Obscene Material Offenses; Prostitution Offenses; Robbery; Sex Offenses; Non-Forcible Sex Offenses; Stolen Property Offense and; Weapon Law Violations. Group A offenses include statistical data on the incident, all offenses committed, property involved, weapons involved, victim and offender demographics, arrest information, and clearance status.
- 2. Group B offenses, for which only arrest data are collected, include: Bad Checks; Curfew/Vagrancy Violations; Disorderly Conduct; Driving Under the Influence; Non-Violent Family Offenses; Liquor Law Violations; Peeping Tom; Trespass of Real Property; and All Other Non-Traffic Offenses.

#### **Counting Offenses**

For counting purposes, agencies should count one offense for each victim of a Crimes Against Persons, one offense for each distinct operation of a Crimes Against Property (with the exception of motor vehicle theft, where one offense is counted for each stolen vehicle), and one offense for each Crimes Against Society. All crimes committed within the same incident by the same person or group of persons, without a significant time or space interval separating them, are reported in NIBRS - a hierarchy rule does not exist as it does in Summary Reporting. For example, if a rape case involves crimes of motor vehicle theft and kidnapping, all crimes are reported. However, if a crime is an inherent part of another crime, only one crime may be appropriately reported. For example, larceny is inherent in the crime of burglary and would not be reported as a separate crime in the incident; however, if the suspect, upon leaving the residence, takes items outside the structure, larceny would be reported as a second crime. As another example, assault is an element in robbery and would not be reported as a crime separately from the robbery; however, if the suspect forces the victim to engage in a sexual act, both a robbery and sex offense would be reported because a sexual act is not an element of robbery.

#### **Arrests**

In NIBRS, the law enforcement agencies collect detailed data elements related to incidents and arrests. The Group A - Incident Reports are comprised of segments (Administrative, Offense, Property, Victim, Offender, and Arrestee) and within the segments are multiple data elements identifying the incident, such as originating agency identifier (ORI), incident number, date, location, offense, demographics, and other relevant segment categories. Therefore, unlike Summary Reporting, NIBRS arrests and clearances can be submitted as updates to the Group A - Incidents reported.

#### Clearances

In NIBRS, clearances are based on the incident-level rather than the offense-level. If one offense within an incident is cleared, all offenses in that incident are cleared. Likewise, the arrest of one offender in an incident will clear it even if other offenders have not been arrested yet. Clearances by arrest are automatically created when an Arrest Segment is submitted with a Group A - Incident. An incident cannot be cleared exceptionally if there has been an arrest. Not all crimes are cleared within the calendar year in which the offense occurs.

Clearances by Exceptional Means allow an agency to clear an incident without an arrest. The criteria include: 1) the identity of at least one offender must be known; 2) sufficient probable cause must have been developed to support the arrest and prosecution of the offender; 3) the offender's exact location must be known, and; 4) there must be a reason, outside of law enforcement's control, which prevents the arrest. For example, the death of the offender or the offender is in the custody of another jurisdiction.

## TABLE OF CONTENTS

<u>Introduction</u>	1
Table of Contents	4
North Dakota Crime Summary, 2017	5
Statewide Analysis	6
Group A Offenses	9
Crimes Against Persons	16
Crimes Against Property	21
Crimes Against Society	23
Group B Offenses	25
Arrests in 2017	28
<u>Arrests 2013-2017</u>	37
<u>Drug/Narcotics Analysis</u>	45
DUI Arrest Analysis	49
Crime Summary by Reporting County Sheriff's Office	51
Crime Summary by Reporting Police Department	105
NIBRS Offense Definitions	162
Full-Time Law Enforcement Employees	174

#### **NORTH DAKOTA CRIME SUMMARY, 2017**

In 2017, 48,148 Group A offenses were reported by local law enforcement agencies. This is an increase of 0.1 percent from the total of 48,115 reported in 2016.

The Census Bureau estimate of North Dakota's population for 2017 is 755,393. The crime rate per 100,000 population for 2017 is 6373.9. The crime rate for 2016 was 6348.0 per 100,000 population. This is a 0.4 percent increase in the crime rate of the Group A offenses.

The total number of reported Crimes Against Persons (e.g. murder, rape, and assaults) was 9,790. This represents an increase of 1.9 percent from the total of 9,606 reported in 2016. In 2015, 9,469 Crimes Against Persons were reported.

Crimes Against Persons offenses comprised 20 percent of reported Group A crime offenses in North Dakota in 2017.

Collectively, Crimes Against Property (e.g. burglary, robbery, larceny/theft and motor vehicle theft) decreased by 4.1 percent from 26,082 reported in 2016 to 25,012 reported in 2017.

Crimes Against Property accounted for 52 percent of total Group A crime offenses reported in 2017.

In 2017, the total number of Crimes Against Society (e.g. drug/narcotics violations, drug equipment violations, and weapon violations) reported 13,346. This is an increase of 7.4 percent from 2016 total of 12,427. In 2015, 11,787 Crimes Against Society were reported.

North Dakota law enforcement agencies reported 34,309 arrests in 2017. A total of 32,345 arrests was reported in 2016.

In 2017, juvenile arrests accounted for 12.7 percent of the total arrests.

The number of reported arrests in 2017 for DUI increased to 5,597 from 5,406 reported in 2016.

Arrests for Drug/Narcotics Violations increased 4.4 percent from a 2016 total of 4,866 to 5,078 in 2017.

# STATEWIDE CRIME ANALYSIS

## North Dakota Statewide - 2017

Overview	
2017 Population Estimate	755,393
Offense Overview	
Offense Total	48,148
Number Cleared	21,988
Percent Cleared	45.7%
Group A Crimes per 100,000 population	6373.9
Arrest Overview	
Total Arrests	34,309
Adult Arrests	29,953
Juvenile Arrests	4,356
Unknown Age	0
Arrests per 100,000 population	4,541.9
Average number offenses/incident	1.23

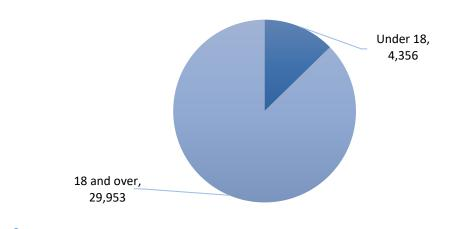
Domestic Incident Victims		
Offense	Reported	Cleared
Murder	4	4
Aggravated Assault	605	412
Simple Assault	3,494	2,105
Intimidation	342	214
Stalking	172	25
Rape	87	29
Sodomy	9	0
Sexual Assault w/Object	3	1
Fondling	157	39
Incest	12	5
Statutory Rape	34	9
Kidnapping/Abduction	77	50
Total	4,996	2,893

Group B Arrests		
Offense	Adult	Juvenile
Bad Checks	45	0
Curfew/Loitering/Vagrancy	1	106
Disorderly Conduct	1,175	658
DUI	5,573	24
Family-Non Violent	132	163
Liquor Law Violations	2,415	478
Peeping Tom	2	1
Trespass	898	67
All Other Offenses	5,241	865
Total Group B Arrests	15,482	2,362

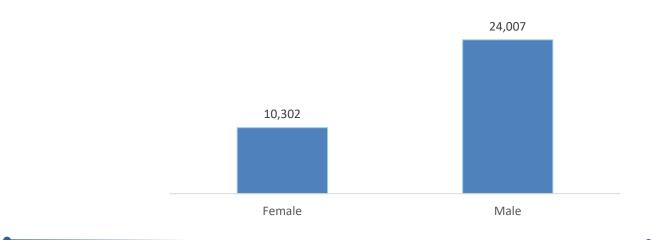
	Offenses Arrests			
Group A Offenses	Reported	Cleared	Adult	Juvenile
Crimes Against Persons	'			
Murder	12	11	9	0
Negligent Manslaughter	3	3	2	0
Kidnapping/Abduction	122	67	19	0
Rape	310	74	38	10
Sodomy	27	3	2	2
Sexual Assault w/Object	13	5	1	0
Fondling Incest	531 12	118 5	44 3	33 1
Statutory Rape	104	29	19	5
Aggravated Assault	1,216	676	535	40
Simple Assault	5,632	3,127	1,871	349
Intimidation	1,246	643	307	64
Stalking	551	46	20	3
Commercial Sex Acts	10	1	1	0
Involuntary Servitude	1	0	0	0
Crimes Against Property			10	
Arson	61	15	10	4
Bribery Burglary	0 2,673	0 407	0 266	0 50
Counterfeiting/Forgery	931	183	138	5
Destruction/Damage/Vandalism	4.558	847	320	143
Embezzlement	149	61	46	7
Extortion/Blackmail	23	1	0	0
False Pretenses	924	276	224	5
Credit Card/ATM Fraud	532	68	26	4
Impersonation	429	77	63	3
Welfare Fraud	2	1	0	0
Wire Fraud	106	2	1	0
Identity Theft - Fraud	389	55	33	4
Hacking/Computer Invasion	22	0	0	0
Motor Vehicle Theft	1,640	351	160	46
Robbery	183	69	60	8
Stolen Property Offenses Pocket-picking	491 3	332 0	262 0	23 0
Purse-snatching	4	2	1	0
Shoplifting	2,805	1,733	1,660	350
Theft From Building	1,024	157	108	19
Theft From Coin Machine	25	0	0	0
Theft From Motor Vehicle	1,705	211	85	23
Theft of Motor Vehicle Parts	198	13	3	0
All Other Larceny	6,135	1,052	690	135
Crimes Against Society				
Animal Cruelty	45	16	10	0
Drug/Narcotic Violations	6,453	5,385	4,639	439
Drug Equipment Violations	5,971	5,250	2,473	173
Betting/Wagering	0	0	0	0
Operating/Promoting Gambling	3	2	1	0
Gambling Equipment Violations	0	0	0	0
Sports Tampering Pornography/Obscene Material	0 172	0 54	0 18	0 14
Prostitution	20	6	19	2
Prostitution Assisting/Promoting	4	1	0	0
Purchasing Prostitution	45	38	17	0
Weapon Law Violations	633	515	267	30
Total Group A Offenses	48,148	21,988	14,471	1,994

## **Statewide Total Arrests Reported, 2017**

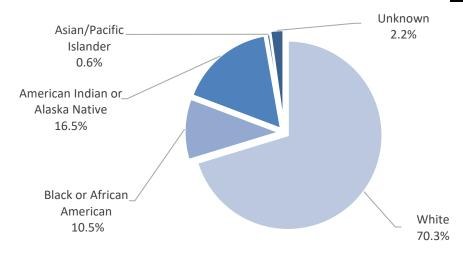
## **Arrests by Age Group**



## **Arrests by Gender**



### **Arrests by Race**



## **Group A Offenses**

Group A offenses includes the crimes of Animal Cruelty; Arson; Assaults; Bribery; Burglary; Counterfeiting/Forgery; Homicide Offenses; Destruction/Damage/Vandalism of Property; Drug/Narcotic Offenses; Embezzlement; Extortion/Blackmail; Fraud; Gambling Offenses; Robbery; Kidnapping/Abduction; Larceny/Theft Offenses; Motor Vehicle Theft; Pornography/Obscene Material Offenses; Human Trafficking Offenses; Prostitution Offenses; Sex Offenses; Non-Forcible Sex Offenses; Stolen Property Offenses and; Weapon Law Violations.

In 2017, 48,148 Group A offenses were reported by local law enforcement agencies. This is an increase of 0.1 percent from the total of 48,115 reported in 2016.

The Census Bureau estimate of North Dakota's population for 2017 is 755,393. Based on that total, the crime rate per 100,000 population for 2017 was 6373.9, as compared to 6348.0 for 2016.

More than 45 percent of Group A crime offenses were reported as cleared by arrest or exceptional means. The NIBRS program defines an offense as "cleared" by law enforcement when at least one person is arrested, charged with the commission of the offense, and turned over to the court for prosecution. Several crimes may be cleared by the arrest of one person, while the arrests of many persons may clear only one offense. Law enforcement agencies may clear a crime by exceptional means when some element beyond law enforcement control precludes the placing of formal charges against the offender. Examples of circumstances that allow such clearances are the death of the offender (suicide, justifiably killed by police or private citizen, etc.); the victim's refusal to cooperate with prosecution after the offender has been identified; or the denial of extradition.

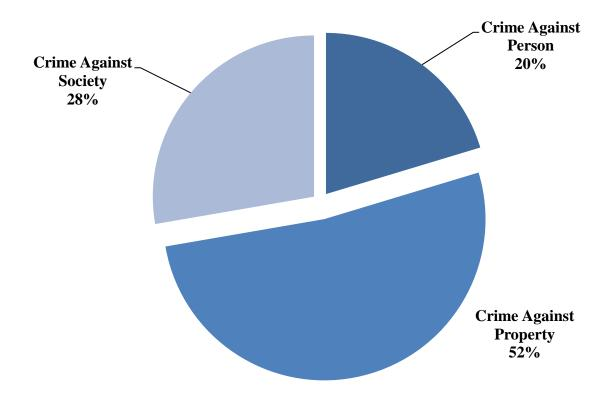
In 2017, 16,465 arrests were reported for Group A crime offenses. Of that total, 12.1 percent were arrests of juveniles.

More than \$37.2 million worth of property was reported stolen in 2017, with 33.8 percent of that amount reported as recovered by law enforcement officials.

### **Group A Offense Summary**

Year	Population	Group A Offense Total	% Change in Number from Previous Year	Crime Rate per 100,000 Population	% Change in Rate from Previous Year	Percent Cleared
2013	723,393	40,245	3.1%	5563.4	-0.3%	41.8%
2014	739,482	42,968	6.8	5810.6	4.4	42.6
2015	756,927	48,288	12.4	6379.5	9.8	42.5
2016	757,952	48,115	-0.4	6348.0	-0.5	43.7
2017	755,393	48,148	0.1	6373.9	0.4	45.7

# Group 'A' Offenses - 2017



Crimes Against Persons	Crimes Against Property	Crimes Against Society
Murder Negligent Manslaughter Rape Sodomy Sexual Assault w/Object Fondling Aggravated Assault Simple Assault Intimidation Stalking Kidnapping/Abduction Human Trafficking Offenses*+ Incest Statutory Rape	Robbery Burglary/Breaking & Entering Larceny/Theft Offenses* Motor Vehicle Theft Arson Destruction of Property Counterfeiting/Forgery Fraud Offenses*+ Embezzlement Extortion/Blackmail Bribery Stolen Property Offense	Animal Cruelty* Drug/Narcotic Violations Drug Equipment Violations Gambling Offenses* Pornography Prostitution Offenses* Weapon Law Violations
*Specific offenses exist within the crime ca *Data collection for certain offenses began		

# Comparison of Group A Offenses Reported, 2016-2017

Group A Offenses	2016	2017	Percent Change
Crimes Against Persons			
Murder	17	12	-29.4%
Negligent Manslaughter	5	3	-40.0
Kidnapping/Abduction	99	122	23.2
Rape	260	310	19.2
Sodomy	43	27	-37.2
Sexual Assault w/Object	7	13	85.7
Fondling	482	531	10.2
Incest	9	12	33.3
Statutory Rape	105	104	-1.0
Aggravated Assault	1,132	1,216	7.4
Simple Assault	5,726	5,632	-1.6
Intimidation	1,282	1,246	-2.8
Stalking	434	551	27.0
Commercial Sex Acts	4	10	150.0
Involuntary Servitude	1	1	0.0
Crimes Against Property			
Arson	80	61	-23.8
Bribery	2		-100.0
Burglary	3,051	2,673	-12.4
Counterfeiting/Forgery	755	931	23.3
Destruction/Damage/Vandalism	4,956	4,558	-8.0
Embezzlement	144	149	3.5
Extortion/Blackmail	23	23	0.0
False Pretenses	948	924	-2.5
Credit Card/ATM Fraud	487	532	9.2
Impersonation	438	429	-2.1
Welfare Fraud	6	2	-66.7
Wire Fraud	108	106	-1.9
Identity Theft	189	389	105.8
Hacking/Computer Invasion	1	22	2100.0
Motor Vehicle Theft	1,887	1,640	-13.1
Robbery	181	183	1.1
Stolen Property Offenses	541	491	-9.2
Pocket-picking	6	3	-50.0
Purse-snatching	8	4	-50.0
Shoplifting	2,723	2,805	3.0
Theft From Building	1,066	1,024	-3.9
Theft From Coin Machine	16	25	56.3
Theft From Motor Vehicle	2,023	1,705	-15.7
Theft of Motor Vehicle Parts	286	198	-30.8
All Other Larceny/Theft	6,157	6,135	-0.4

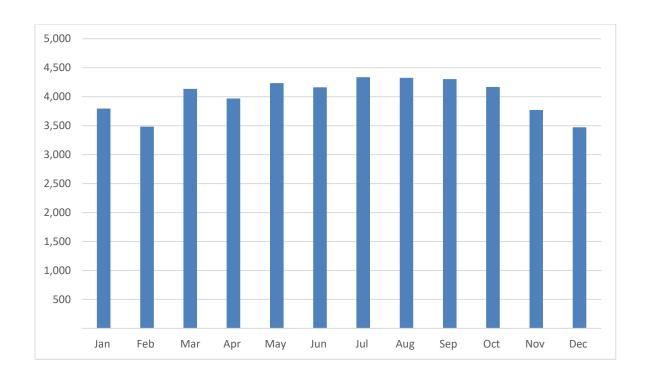
#### Comparison of Group A Offenses Reported, 2016-2017 Continued

Group A Offenses	2016	2017	Percent Change
Crimes Against Society			
Animal Cruelty	7	45	542.9%
Drug/Narcotic Violations	6,086	6,453	6.0
Drug Equipment Violations	5,467	5,971	9.2
Betting/Wagering			
Gambling Equipment Violations	2	3	50.0
Operating/Promoting Gambling			
Sports Tampering			
Pornography/Obscene Material	107	172	60.7
Prostitution	51	20	-60.8
Prostitution - Assisting/Promoting	12	4	-66.7
Purchasing Prostitution	14	45	221.4
Weapon Law Violations	681	633	-7.0
Total Group A Offenses	48,115	48,148	0.1%

# "Top Five" Locations for Group A Offenses to Occur:

- 1. Residence/Home
- 2. Highway/Road Alley/Street
- 3. Department/Discount Stores
- 4. Parking Lots/Parking Garages
- 5. Schools

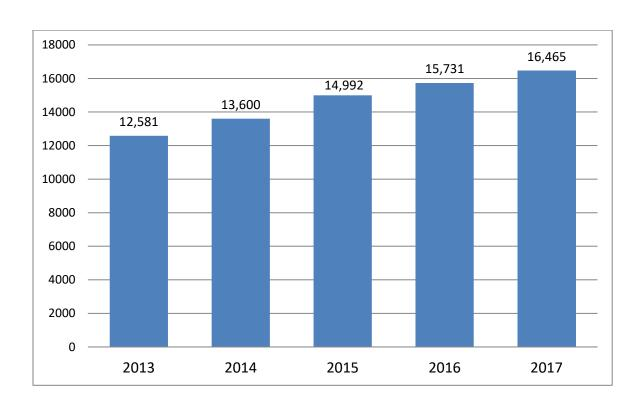
The most frequent months of crime occurrence were **July** thru **September**; the least frequent were **February** and **December**.



# Arrest Totals for Group A Offenses 2013-2017

Year	Juvenile	Adult	Age Not Reported	Total
2013	1,881	10,699	1	12,581
2014	1,828	11,772		13,600
2015	1,881	13,111		14,992
2016	1,892	13,839		15,731
2017	1,994	14,471		16,465

# Arrest Totals for Group A Offenses 2013-2017



# Reported Group A Incidents where Offender is Suspected of Using

	Buspecti			Not
<b>Crimes Against Persons</b>	Alcohol	Drugs/ Narcotics	Computer Equipment	Applicable
Murder	Aiconor	rarcotics	Equipment	12
Negligent Manslaughter	1			1
Aggravated Assault	426	63	2	656
Simple Assault	1,510	202		3,137
Intimidation	205	67	20	687
Stalking	21	13	25	436
Kidnapping/Abduction	22	11		82
Rape	86	17	2	202
Sodomy	4	2		21
Sexual Assault w/Object	2	2		10
Fondling	95	19	1	371
Incest	1	1		11
Statutory Rape	14	2	6	78
Commercial Sex Acts	1	2	1	5
Involuntary Servitude				1
<b>Crimes Against Property</b>				
Arson	9	3		51
Bribery				
Burglary	80	70	2	2,391
Counterfeiting/Forgery	13	18	32	869
Destruction/Damage/Vandalism	365	77	2	4,149
Embezzlement			10	139
Extortion/Blackmail		1	5	17
False Pretenses	44	34	64	786
Credit Card/ATM Fraud	5	6	52	471
Impersonation	11	10	41	370
Welfare Fraud				2
Wire Fraud		1	27	79
Identity Theft	4	9	43	335
Hacking/Computer Invasion			4	18
Robbery	27	14		146
Motor Vehicle Theft	76	48	2	1,474
Stolen Property Offenses	48	79	1	372
Pocket-picking		.,	-	3
Purse-snatching	1			3
Shoplifting	178	36		2,592
Theft From Building	24	20		984
Theft From Coin Machine				25
Theft From Motor Vehicle	32	24		1,655
Theft of Motor Vehicle Parts				198
All Other Larceny/Theft	152	104	25	5,869
Crimes Against Society				
Animal Cruelty	4			41
Drug/Narcotic Violations	527	3,867	6	2,463
Drug Equipment Violations	541	3,639	4	2,197
Betting/Wagering				
Operating/Promoting Gambling	1			2
Gambling Equipment Violations				
Sports Tampering				
Pornography/Obscene Material	1	3	61	108
Prostitution	1	2		18
Prostitution - Assisting/Promoting	1		1	2
Purchasing Prostitution			12	33
Weapon Law Violations	86	177	1	389

st More than one category may be chosen for each offense so number will not equal the total offense counts.

# **Crimes Against Persons**

Crimes Against Persons offenses are classified according to victim type which includes the offenses of murder/non-negligent manslaughter, rape, and assaults. For counting purposes, agencies should count one offense for each victim of a Crimes Against Persons (See the NIBRS offense definitions section beginning on page 161 of this publication for definitions of these and other offenses.)

In 2017, 9,790 Crimes Against Persons were reported in North Dakota. This is a 1.9 percent increase from the 2016 total of 9,606 crimes reported. In 2015, 9,469 crimes were reported.

Crimes Against Persons offenses comprised 20.3 percent of reported Group A crime offenses in North Dakota in 2017.

The Crimes Against Persons crime rate for 2017 is 1296.0 per 100,000, as compared to 1267.4 per 100,000 in 2016. This is a 2.3 percent increase in the Crimes Against Persons crime rate. In 2015, the Crimes Against Persons crime rate was 1251.0 per 100,000 population.

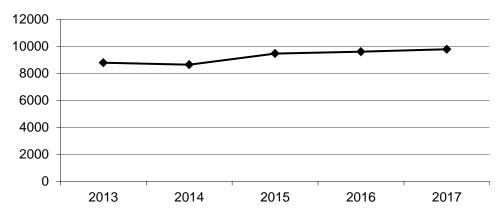
Over 49 percent of Crimes Against Persons offenses in 2017 were reported as cleared by arrest or exceptional means.

Of the 3,378 total arrests reported for Crimes Against Persons offenses, 15 percent were arrests of juveniles.


#### **Crimes Against Persons Summary**

Year	Population	Offenses	% Change in Number from Previous Year	Rate per 100,000 Population	% Change in Rate from Previous Year	Percent Cleared
2013	723,393	8,788	2.2%	1214.8	-1.2%	52.4%
2014	739,482	8,645	-1.6	1169.1	-3.8	51.4
2015	756,927	9,469	9.5	1251.0	7.0	50.1
2016	757,952	9,606	1.5	1267.4	1.3	51.1
2017	755,393	9,790	1.9	1296.0	2.3	49.1

#### Crimes Against Persons Total Offenses, 2013-2017

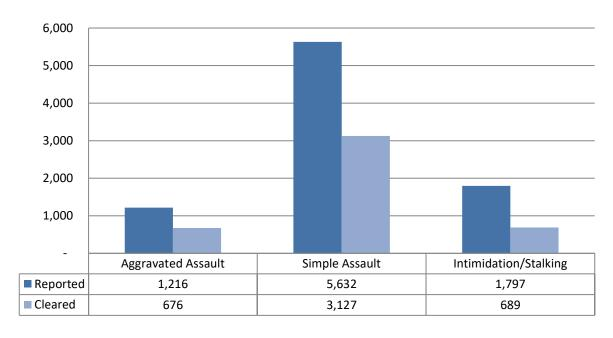


# **Crimes Against Persons Homicides & Kidnapping**

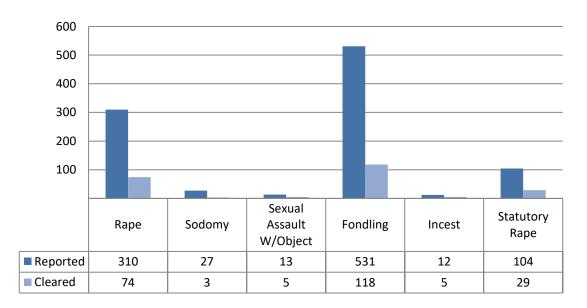


<sup>\*</sup>Tribal law enforcement murders included in this chart. For a full report see Homicide in ND, 2017.

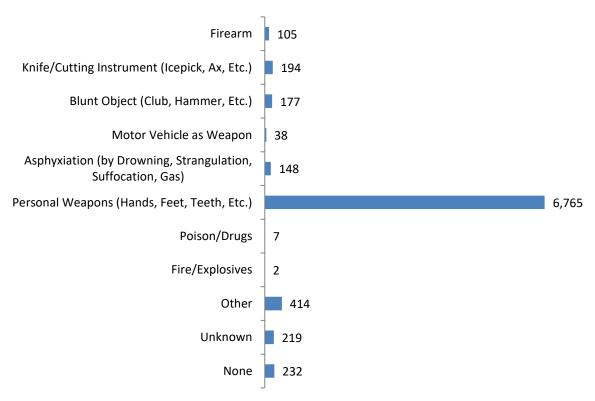
#### Crimes Against Persons Assault Offenses



#### Crimes Against Persons Sex Offenses



### Crimes Against Persons Weapon Type, 2017



<sup>\*</sup>Up to 3 weapon types may be selected for each incident.

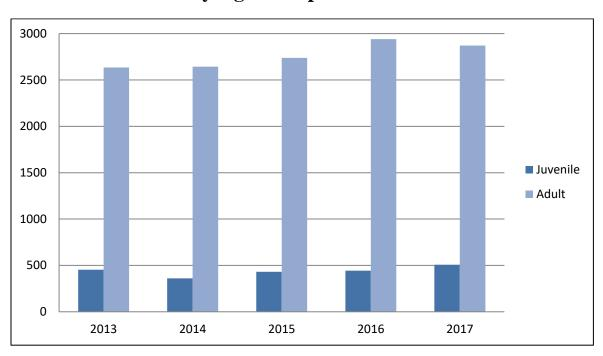
# Victim Relationships 2017

Victim to Offender	Total # of	% of Total
Relationship	Victims	Victims
Acquaintance	1,829	16.9%
Boyfriend/Girlfriend	1,821	16.9
Otherwise Known	1,178	10.9
Victim was Offender	869	8.1
Stranger	743	6.9
Former Boyfriend/Girlfriend	682	6.3
Spouse	633	5.9
Child	454	4.2
Friend	413	3.8
Sibling	337	3.1
Parent	327	3.0
Unknown	323	3.0
On-duty Peace Officer	280	2.6
Other Family Member	239	2.2
Neighbor	124	1.1
Ex-Spouse	88	0.8
Stepchild	84	0.8
Homosexual Relationship	67	0.6
Child of Boyfriend/Girlfriend	67	0.6
In-Law	48	0.4
Grandchild	42	0.4
Stepparent	37	0.3
Employer	26	0.2
Babysittee (the baby/child)	23	0.2
Employee	21	0.2
Grandparent	19	0.2
Stepsibling	18	0.2

# Arrests for Crimes Against Persons 2013-2017

Year	Juvenile	Adult	Total
2013	453	2,634	3,087
2014	360	2,643	3,003
2015	431	2,738	3,169
2016	443	2,940	3,383
2017	507	2,871	3,378

## Arrests for Crimes Against Persons By Age Group 2013-2017



## **Crimes Against Property**

Crimes Against **Property** includes the offenses of Burglary, Robbery, Fraud, Destruction/Damage/Vandalism, Vehicle Larceny/Theft, Motor Theft, Arson, Counterfeit/Forgery, Embezzlement, Extortion/Blackmail, Bribery and Stolen Property Offense.

In 2017, the total number of property crimes reported was 25,012. This is a decrease of 4.1 percent from the 2016 total of 26,082.

Crimes Against Property accounted for 52 percent of the Group A offenses reported in North Dakota. The property crime rate decreased 3.8 percent from 3441.1 per 100,000 population in 2016, to 3311.1 per 100,000 in 2017.

More than \$37.2 million worth of property was reported stolen in 2017, with 33.8 percent of that amount reported as recovered by law enforcement officials.

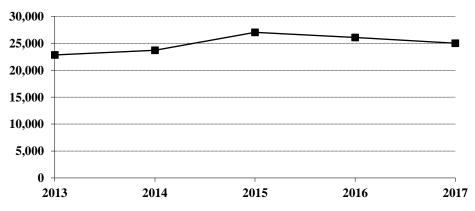
More than 23 percent of property crimes were cleared by arrest or exceptional means in 2017.

A total of 4,985 arrests was reported for property crimes. Of those, 16.6 percent were arrests of juveniles.

#### **Crimes Against Property Summary**

Year	Population	Property Offenses	% Change in Number from Previous Year	Rate per 100,000 Population	% Change in Rate from Previous Year	Percent Cleared
2013	723,393	22,835	12.9%	3156.7	9.2%	20.8%
2014	739,482	23,712	3.8	3206.6	1.6	20.5
2015	756,927	27,032	14.0	3571.3	11.4	21.5
2016	757,952	26,082	-3.5	3441.1	-3.6	22.2
2017	755,393	25,012	-4.1	3311.1	-3.8	23.6

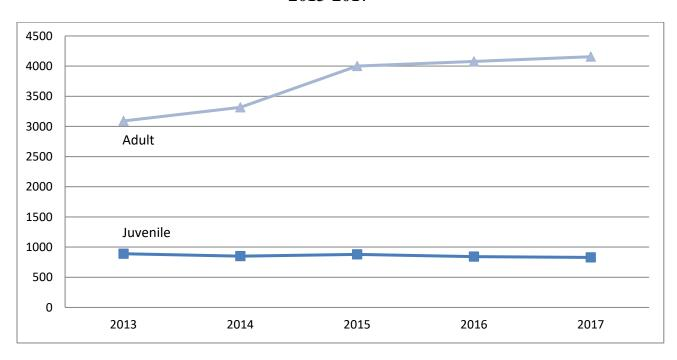
#### **Crimes Against Property Totals, 2013-2017**



### **Arrests for Crimes Against Property, 2013-2017**

Year	Juvenile	Adult	Total
2013	890	3,091	3,981
2014	850	3,316	4,166
2015	878	4,001	4,879
2016	841	4,077	4,918
2017	829	4,156	4,985

Arrests for Crimes Against Property 2013-2017



**Stolen Property Loss Due to Property Crime Offenses, 2013-2017** 

Year	Population	Total Stolen Property Loss	% Change from Previous Year	Property Loss per Capita	Percent Recovered
2013	723,393	\$37,567,557	29.2%	\$51.93	26.9%
2014	739,482	38,605,788	2.9	52.25	24.3
2015	756,927	44,607,207	15.5	58.93	33.9
2016	757,952	40,167,740	-9.9	53.00	31.5
2017	755,393	37,265,230	-7.2	49.33	33.8

## **Crimes Against Society**

Crimes Against Society includes the offenses of Drug/Narcotic Violations, Drug Equipment Violations, Prostitution Offenses, Weapon Violations, Gambling Offenses and Pornography/Obscene Material.

In 2017, the total number of Crimes Against Society reported was 13,346. This is an increase of 7.4 percent from the 2016 total of 12,427.

Crimes Against Society accounted for 28 percent of the Group A offenses reported in North Dakota. The Crimes Against Society rate increased 7.8 percent from 1639.5 per 100,000 population in 2016, to 1766.8 per 100,000 in 2017.

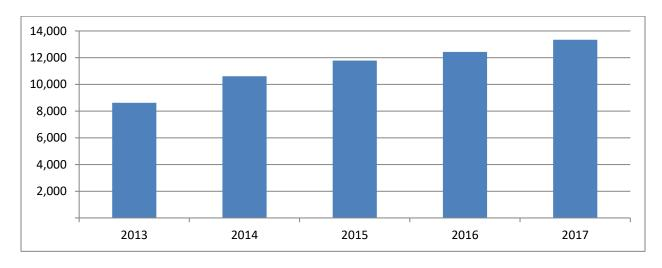
More than 84 percent of Crimes Against Society were cleared by arrest or exceptional means in 2017.

A total of 8,102 arrests were reported for Crimes Against Society. Of those, 8.1 percent were arrests of juveniles.

#### **Crimes Against Society Summary**

Year	Population	Crimes Against Society Offenses	% Change in Number from Previous Year	Rate per 100,000 Population	% Change in Rate from Previous Year	Percent Cleared
2013	723,393	8,622	9.8%	1191.9	6.2%	86.7%
2014	739,482	10,611	23.1	1434.9	20.4	84.7
2015	756,927	11,787	11.1	1557.2	8.5	84.5
2016	757,952	12,427	5.4	1639.5	5.4	83.2
2017	755,393	13,346	7.4	1766.8	7.8	84.4

#### **Crimes Against Society, 2013-2017**



#### Crimes Against Society By Offense Type 2013-2017

Offense Type	2013	2014	2015	2016	2017
Animal Cruelty				7	45
Drug/Narcotic Violations	4,064	5,154	5,648	6,086	6,453
Drug Equipment Violations	3,838	4,650	5,120	5,467	5,971
Betting/Wagering					
Operating/Promoting Gambling		1	2	2	3
Gambling Equipment Violations	1	1			
Sports Tampering					
Pornography/Obscene Material	77	105	124	107	172
Prostitution	33	54	87	51	20
Prostitution Assisting/Promoting	38	17	34	12	4
Purchasing Prostitution				14	45
Weapon Law Violations	571	629	772	681	633

#### Crimes Against Society Arrest By Gender 2013-2017

<b>X</b> 7		3.6.1	
Year	Female	Male	Total
2013	1,329	4,184	5,513
2014	1,593	4,838	6,431
2015	1,794	5,150	6,944
2016	1,976	5,454	7,430
2017	2,363	5,739	8,102

#### Crimes Against Society Arrest By Age Group 2013-2017

			Unknown	
Year	Juvenile	Adult	Age	Total
2013	538	4,974	1	5,513
2014	618	5,813		6,431
2015	572	6,372		6,944
2016	608	6,822		7,430
2017	658	7,444		8,102

# **Group B Offenses**

Group B arrests include the offenses of Bad Checks, Curfew/Loitering/Vagrancy, Disorderly Conduct, Driving Under the Influence (DUI), Non-Violent Family Offenses, Liquor Law Violations, Peeping Tom, and Trespassing. The offense Runaway is no longer reported since 2014.

In 2017, the total number of Group B arrests reported was 17,844. This is an increase of 7.4 percent from the 2016 total of 16,614.

Group B arrests accounted for 52 percent of all arrests reported in North Dakota.

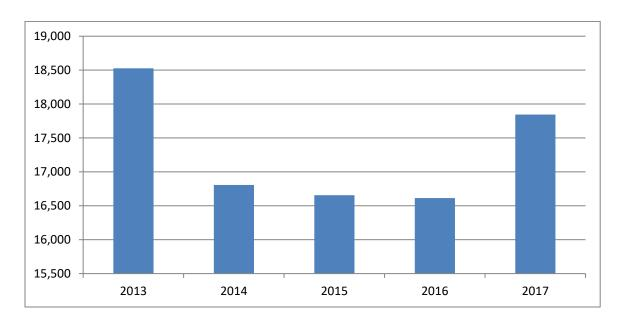
More than 70 percent of the total Group B arrests were of male in 2017.

In 2017, juvenile arrests accounted for 13.2 percent of Group B arrests.

**Group B Arrests Summary** 

Year	Population	Group B Offenses	% Change in Number from Previous Year	Rate per 100,000 Population	% Change in Rate from Previous Year
2013	723,393	18,526	-9.2%	2561.0	-11.1%
2014	739,482	16,806	-9.3	2272.7	-11.3
2015	756,927	16,656	-0.9	2200.5	-3.2
2016	757,952	16,614	-0.3	2192.0	-0.4
2017	755,393	17,844	7.4	2362.2	7.8

Group B Arrests Summary 2013-2017



#### Group B Arrests By Offense Type 2013-2017

Offense Type	2013	2014	2015	2016	2017
Bad Checks	208	160	94	43	45
Curfew/Loitering/Vagrancy	88	88	104	114	107
Disorderly Conduct	1,865	1,637	1,800	1,743	1,833
DUI	7,117	6,705	6,229	5,406	5,597
Family-Non Violent	134	104	243	243	295
Liquor Law Violations	4,004	3,531	3,125	2,898	2,893
Peeping Tom		6	4	5	3
Runaway *	419				
Trespass	544	477	642	999	965
All Other Offenses	4,147	4,098	4,415	5,163	6,106

<sup>\*</sup>Runaway offense no longer published after 2013

### Group B Arrests By Gender 2013-2017

Year	Female	Male	Total
2013	4,851	13,675	18,526
2014	4,172	12,634	16,806
2015	4,155	12,501	16,656
2016	4,572	12,042	16,614
2017	5,274	12,570	17,844

### Group B Arrests By Age Group 2013-2017

Year	Juvenile	Adult	Total
2013	2,569	15,957	18,526
2014	1,829	14,977	16,806
2015	1,915	14,741	16,656
2016	1,818	14,796	16,614
2017	2,362	15,482	17,844

# **ARREST ANALYSIS**

#### Arrests in 2017

Although primarily an indication of law enforcement activity, the number of arrests reported does provide a limited profile of the perpetrators of crime, especially for those crimes that have high clearance rates. Differing arrest practices, policies, and enforcement emphasis among agencies influence the volume of arrests for various offenses, particularly those against public order such as vagrancy, disorderly conduct, and related violations. However, arrests for serious crimes, e.g., robbery or burglary, are more likely to be uniform throughout all jurisdictions across the state.

The NIBRS program requires that an arrest be counted for each separate occasion an individual is taken into custody. Although several charges may be lodged against a person at the time of the arrest, only one arrest is counted for each time the person is taken into custody.

North Dakota law enforcement agencies reported 34,309 arrests in 2017. A total of 32,345 arrests was reported in 2016.

In 2017, over 12 percent of total arrests were arrests of juveniles. Seventy percent of the total was arrests of males.

The total of 8,490 reported arrests for DUI and liquor law violations represents 24.8 percent of the total arrests reported in the state of North Dakota in 2017. Arrests for DUI increased from 5,406 in 2016 to 5,597 in 2017. Liquor law violation arrests decreased 0.2 percent from 2,898 in 2016 to 2,893 reported in 2017.

More than 70 percent of total arrests were white; over 16 percent were Native American.

These statistics are provided by local law enforcement agencies that contribute to the North Dakota IBR program. When available, only homicide arrest figures for reservations in the state are included in these totals. Tribal law enforcement agencies do not participate in the ND IBR program.

# Annual Comparison of Reported Arrests, 2016-2017

Number of Arrestees	2016	2017	% Change
Crimes Against Persons			
Murder	15	9	-40.0%
Negligent Manslaughter	3	2	-33.3
Kidnapping/Abduction	25	19	-24.0
Rape	31	48	54.8
Sodomy	9	4	-55.6
Fondling	60	77	28.3
Sexual Assault w/Object	1	1	0.0
Incest	1	4	300.0
Statutory Rape	18	24	33.3
Aggravated Assault	526	575	9.3
Simple Assault	2,300	2,220	-3.5
Intimidation	373	371	-0.5
Stalking	20	23	15.0
Commercial Sex Acts	1	1	0.0
Involuntary Servitude			
Crimes Against Property	'	•	
Arson	154	14	-90.9
Bribery	1		-100.0
Burglary	272	316	16.2
Counterfeiting/Forgery	123	143	16.3
Destruction/Damage/Vandalism	504	463	-8.1
Embezzlement	59	53	-10.2
Extortion/Blackmail			
False Pretenses	221	229	3.6
Credit Card/ATM Fraud	25	30	20.0
Impersonation	48	66	37.5
Welfare Fraud	1		-100.0
Wire Fraud	2	1	-50.0
Identity Theft	11	37	236.4
Hacking / Computer Invasion			
Motor Vehicle Theft	221	206	-6.8
Robbery	76	68	-10.5
Stolen Property Offenses	313	285	-8.9
Pocket-picking			
Purse-snatching		1	100.0
Shoplifting	1,905	2,010	5.5
Theft From Building	136	127	-6.6
Theft From Coin Machine	3		-100.0
Theft From Motor Vehicle	128	108	-15.6
Theft of Motor Vehicle Parts	9	3	-66.7
All Other Larceny/Theft	706	825	16.9

#### Annual Comparison of Reported Arrests, 2016-2017 Continued

Number of Arrestees	2016	2017	% Change
Crimes Against Society			
Animal Cruelty	3	10	233.3%
Drug/Narcotic Violations	4,866	5,078	4.4
Drug Equipment Violations	2,179	2,646	21.4
Betting/Wagering			
Gambling Equipment Violations			
Operating/Promoting Gambling		1	100.0
Sports Tampering			
Pornography/Obscene Material	24	32	33.3
Prostitution	6	21	250.0
Prostitution - Assisting/Promoting	1		-100.0
Purchasing Prostitution	13	17	30.8
Weapon Law Violations	338	297	-12.1
Group B Offenses			
Bad Checks	43	45	4.7
Curfew/Loitering/Vagrancy	114	107	-6.1
Disorderly Conduct	1,743	1,833	5.2
Driving Under the Influence	5,406	5,597	3.5
Family-Non Violent	243	295	21.4
Liquor Law Violations	2,898	2,893	-0.2
Peeping Tom	5	3	-40.0
Trespass	999	965	-3.4
All Other Offenses	5,163	6,106	18.3
Total Arrests	32,345	34,309	6.1

## Juvenile and Adult Arrests, 2017

Number of Arrestees	Juvenile	Adult	Total
Crimes Against Persons	rimes Against Persons		
Murder		9	9
Negligent Manslaughter		2	2
Kidnapping/Abduction		19	19
Rape	10	38	48
Sodomy	2	2	4
Fondling	33	44	77
Sexual Assault w/Object		1	1
Incest	1	3	4
Statutory Rape	5	19	24
Aggravated Assault	40	535	575
Simple Assault	349	1,871	2,220
Intimidation	64	307	371
Stalking	3	20	23
Commercial Sex Acts		1	1
Involuntary Servitude			
<b>Crimes Against Property</b>			
Arson	4	10	14
Bribery			
Burglary	50	266	316
Counterfeiting/Forgery	5	138	143
Destruction/Damage/Vandalism	143	320	463
Embezzlement	7	46	53
Extortion/Blackmail			
False Pretenses	5	224	229
Credit Card/ATM Fraud	4	26	30
Impersonation	3	63	66
Welfare Fraud			
Wire Fraud		1	1
Identity Theft	4	33	37
Hacking / Computer Invasion			
Motor Vehicle Theft	46	160	206
Robbery	8	60	68
Stolen Property Offenses	23	262	285
Pocket-picking			
Purse-snatching		1	1
Shoplifting	350	1,660	2,010
Theft From Building	19	108	127
Theft From Coin Machine			
Theft From Motor Vehicle	23	85	108
Theft of Motor Vehicle Parts		3	3
All Other Larceny/Theft	135	690	825

#### Juvenile and Adult Arrests By Offense, 2017 Continued

Number of Arrestees	Juvenile	Adult	Total
Crimes Against Society			
Animal Cruelty		10	10
Drug/Narcotic Violations	439	4,639	5,078
Drug Equipment Violations	173	2,473	2,646
Betting/Wagering			
Gambling Equipment Violations			
Operating/Promoting Gambling		1	1
Sports Tampering			
Pornography/Obscene Material	14	18	32
Prostitution	2	19	21
Prostitution - Assisting/Promoting			
Purchasing Prostitution		17	17
Weapon Law Violations	30	267	297
Group B Offenses			
Bad Checks		45	45
Curfew/Loitering/Vagrancy	106	1	107
Disorderly Conduct	658	1,175	1,833
Driving Under the Influence	24	5,573	5,597
Family-Non Violent	163	132	295
Liquor Law Violations	478	2,415	2,893
Peeping Tom	1	2	3
Trespass	67	898	965
All Other Offenses	865	5,241	6,106
<b>Total Arrests</b>	4,356	29,953	34,309

## Arrests by Gender, 2017

<b>Number of Arrestees</b>	Female	Male	Total
Crimes Against Persons			
Murder	2	7	9
Negligent Manslaughter		2	2
Kidnapping/Abduction	1	18	19
Rape		48	48
Sodomy		4	4
Fondling	9	68	77
Sexual Assault w/Object		1	1
Incest	1	3	4
Statutory Rape	2	22	24
Aggravated Assault	84	491	575
Simple Assault	712	1,508	2,220
Intimidation	42	329	371
Stalking	2	21	23
Commercial Sex Acts		1	1
Involuntary Servitude			
Crimes Against Property			
Arson	1	13	14
Bribery			
Burglary	56	260	316
Counterfeiting/Forgery	41	102	143
Destruction/Damage/Vandalism	95	368	463
Embezzlement	29	24	53
Extortion/Blackmail			
False Pretenses	75	154	229
Credit Card/ATM Fraud	7	23	30
Impersonation	24	42	66
Welfare Fraud			
Wire Fraud		1	1
Identity Theft	13	24	37
Hacking / Computer Invasion			
Motor Vehicle Theft	57	149	206
Robbery	6	62	68
Stolen Property Offenses	59	226	285
Pocket-picking			
Purse-snatching		1	1
Shoplifting	997	1,013	2,010
Theft From Building	50	77	127
Theft From Coin Machine			
Theft From Motor Vehicle	26	82	108
Theft of Motor Vehicle Parts		3	3
All Other Larceny/Theft	274	551	825

### Arrests by Gender, 2017 Continued

Number of Arrestees	Female	Male	Total
Crimes Against Society			
Animal Cruelty	3	7	10
Drug/Narcotic Violations	1,518	3,560	5,078
Drug Equipment Violations	809	1,837	2,646
Betting/Wagering			
Gambling Equipment Violations			
Operating/Promoting Gambling	1		1
Sports Tampering			
Pornography/Obscene Material	7	25	32
Prostitution	4	17	21
Prostitution - Assisting/Promoting			
Purchasing Prostitution		17	17
Weapon Law Violations	21	276	297
Group B Offenses			
Bad Checks	24	21	45
Curfew/Loitering/Vagrancy	42	65	107
Disorderly Conduct	532	1,301	1,833
Driving Under the Influence	1,302	4,295	5,597
Family-Non Violent	173	122	295
Liquor Law Violations	992	1,901	2,893
Peeping Tom	1	2	3
Trespass	233	732	965
All Other Offenses	1,975	4,131	6,106
<b>Total Arrests</b>	10,302	24,007	34,309

### Arrests by Race, 2017

Number of Arrestees	White	African American	Amer. Indian/ Alaskan Native	Asian/ Pacific Islander	Unknown	Total
Crimes Against Persons						
Murder	3	1			5	9
Negligent Manslaughter	2					2
Kidnapping/Abduction	16	3				19
Rape	32	12	3		1	48
Sodomy	4					4
Fondling	51	10	12	1	3	77
Sexual Assault w/Object	1					1
Incest	3	1				4
Statutory Rape	17	6	1			24
Aggravated Assault	362	107	92	3	11	575
Simple Assault	1,428	325	415	16	36	2,220
Intimidation	258	53	52	4	4	371
Stalking	21		1		1	23
Commercial Sex Acts	1					1
Involuntary Servitude						
Crimes Against Property						
Arson	10	1	3			14
Bribery						
Burglary	223	24	64		5	316
Counterfeiting/Forgery	98	27	15		3	143
Destruction/Damage/Vandalism	304	55	95	3	6	463
Embezzlement	39	8	6			53
Extortion/Blackmail						
False Pretenses	146	27	52		4	229
Credit Card/ATM Fraud	16	8	4		2	30
Impersonation	36	21	8		1	66
Welfare Fraud						
Wire Fraud	1					1
Identity Theft	22	12	2		1	37
Hacking / Computer Invasion						
Motor Vehicle Theft	124	22	53	1	6	206
Robbery	24	29	15			68
Stolen Property Offenses	177	37	64	1	6	285
Pocket-picking						
Purse-snatching	1					1
Shoplifting	1,296	170	526		18	2,010
Theft From Building	86	9	32			127
Theft From Coin Machine						
Theft From Motor Vehicle	76	8	23		1	108
Theft of Motor Vehicle Parts	2	1				3
All Other Larceny/Theft	581	118	106	3	17	825

### Arrests by Race, 2017 Continued

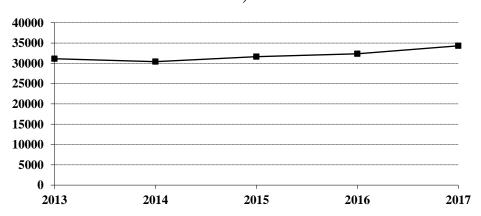
Number of Arrestees	White	African American	Amer. Indian/ Alaskan Native	Asian/ Pacific Islander	Unknown	Total
Crimes Against Society						
Animal Cruelty	8		2			10
Drug/Narcotic Violations	3,569	604	743	35	127	5,078
Drug Equipment Violations	1,969	175	423	13	66	2,646
Betting/Wagering						
Gambling Equipment Violations						
Operating/Promoting Gambling	1					1
Sports Tampering						
Pornography/Obscene Material	26	1	4	1		32
Prostitution	15	4		1	1	21
Prostitution - Assisting/Promoting						
Purchasing Prostitution	12	2		3		17
Weapon Law Violations	229	24	30	1	13	297
Group B Offenses						
Bad Checks	37	1	1		6	45
Curfew/Loitering/Vagrancy	86	4	17			107
Disorderly Conduct	1,184	319	272	15	43	1,833
Driving Under the Influence	4,450	361	596	35	155	5,597
Family-Non Violent	174	17	95	1	8	295
Liquor Law Violations	2,227	116	467	16	67	2,893
Peeping Tom	2	1				3
Trespass	506	114	322	5	18	965
All Other Offenses	4,161	752	1,030	33	130	6,106
<b>Total Arrests</b>	24,117	3,590	5,646	191	765	34,309

#### **Arrest Summary**

Year	Population	Arrest Total	% Change from Previous Year	Rate per 100,000 Pop.
2013	723,393	31,107	-4.4%	4300.2
2014	739,482	30,406	-2.3	4111.8
2015	756,927	31,648	4.1	4181.1
2016	757,952	32,345	2.2	4267.4
2017	755,393	34,309	6.1	4541.9

<sup>\*</sup>Runaway offense no longer published after 2013.

#### **Arrest Totals, 2013-2017**



Arrests By Age Group 2013-2017

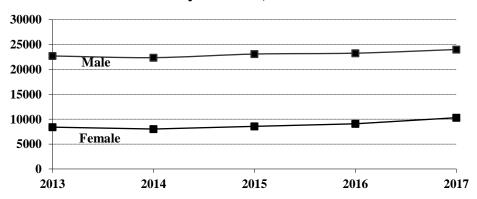
Age Group	2013	2014	2015	2016	2017
Under 10	84	78	89	74	72
10 - 17	4,366	3,579	3,707	3,636	4,284
18 - 24	10,365	9,985	9,447	9,193	9,286
25 - 34	8,103	8,313	9,207	9,887	10,595
35 - 44	4,251	4,392	4,751	4,986	5,429
45 - 54	2,828	2,862	3,121	3,072	3,029
55 - 64	933	1,028	1,103	1,243	1,381
65 and over	176	169	223	254	233
Age Not Reported	1				

#### Arrests By Gender, 2013-2017

Year	Male	% of Total	Female	% of Total	Total
2013	22,712	73.0%	8,395	27.0%	31,107
2014	22,376	73.6	8,030	26.4	30,406
2015	23,098	73.0	8,550	27.0	31,648
2016	23,275	72.0	9,070	28.0	32,345
2017	24,007	70.0	10,302	30.0	34,309

<sup>\*</sup>Runaway offense no longer reported after 2013.

#### Arrests By Gender, 2013-2017

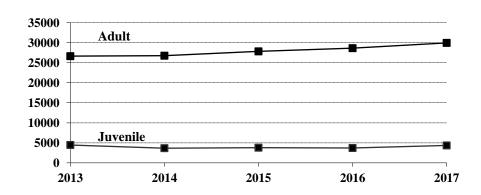


Juvenile and Adult Arrests 2013-2017

Year	Juvenile	Percent of Total	Adult	Percent of Total	Age Not Reported	Percent of Total	Total
2013	4,450	14.3%	26,656	85.7%	1	*	31,107
2014	3,657	12.0	26,749	88.0			30,406
2015	3,796	12.0	27,852	88.0			31,648
2016	3,710	11.5	28,635	88.5			32,345
2017	4,356	12.7	29,953	87.3			34,309

<sup>\*</sup> Less than 0.1 percent of total arrests.

# Juvenile and Adult Arrests 2013-2017



### Arrests by Offense, 2013-2017

Number of Arrestees	2013	2014	2015	2016	2017
Crimes Against Persons					
Murder	9	16	15	15	9
Negligent Manslaughter	1	6	4	3	2
Kidnapping/Abduction	17	17	22	25	19
Rape	34	50	35	31	48
Sodomy	2	3	4	9	4
Fondling	38	39	52	60	77
Sexual Assault w/Object	2	3	4	1	1
Incest	1		4	1	4
Statutory Rape	38	28	49	18	24
Aggravated Assault	514	492	505	526	575
Simple Assault	2,094	1,986	2,146	2,300	2,220
Intimidation	330	355	320	373	371
Stalking	7	8	9	20	23
Commercial Sex Acts				1	1
Involuntary Servitude					
Crimes Against Property					
Arson	16	15	16	154	14
Bribery		1		1	
Burglary	231	230	282	272	316
Counterfeiting/Forgery	76	96	125	123	143
Destruction/Damage/Vandalism	466	437	476	504	463
Embezzlement	39	61	47	59	53
Extortion/Blackmail		2	1		
False Pretenses	133	135	169	221	229
Credit Card/ATM Fraud	26	34	31	25	30
Impersonation	26	44	38	48	66
Welfare Fraud	1			1	
Wire Fraud		1		2	1
Identity Theft				11	37
Hacking / Computer Invasion					
Motor Vehicle Theft	164	193	224	221	206
Robbery	44	57	44	76	68
Stolen Property Offenses	147	152	290	313	285
Pocket-picking	2	1	3		
Purse-snatching	4	1			1
Shoplifting	1,778	1,845	2,162	1,905	2,010
Theft From Building	180	151	136	136	127
Theft From Coin Machine	2	2		3	
Theft From Motor Vehicle	145	94	122	128	108
Theft of Motor Vehicle Parts	4	9	2	9	3
All Other Larceny/Theft	497	605	711	706	825

### Arrests by Offense, 2013-2017 Continued

Number of Arrestees	2013	2014	2015	2016	2017
Crimes Against Society					
Animal Cruelty				3	10
Drug/Narcotic Violations	3,399	4,000	4,382	4,866	5,078
Drug Equipment Violations	1,711	1,996	2,080	2,179	2,646
Betting/Wagering					
Gambling Equipment Violations					
Operating/Promoting Gambling	2		3		1
Sports Tampering					
Pornography/Obscene Material	18	30	27	24	32
Prostitution	17	40	27	6	21
Prostitution - Assisting/Promoting	26	7	20	1	
Purchasing Prostitution				13	17
Weapon Law Violations	340	358	405	338	297
Group B Offenses					
Bad Checks	208	160	94	43	45
Curfew/Loitering/Vagrancy	88	88	104	114	107
Disorderly Conduct	1,865	1,637	1,800	1,743	1,833
Driving Under the Influence	7,117	6,705	6,229	5,406	5,597
Family-Non Violent	134	104	243	243	295
Liquor Law Violations	4,004	3,531	3,125	2,898	2,893
Peeping Tom		6	4	5	3
Trespass	544	477	642	999	965
Runaway*	419				
All Other Offenses	4,147	4,098	4,415	5,163	6,106
<b>Total Arrests</b>	31,107	30,406	31,648	32,345	34,309

<sup>\*</sup>Runaway no longer reported after 2013.

### **Juvenile Arrests by Offense, 2013-2017**

Number of Arrestees	2013	2014	2015	2016	2017
Crimes Against Persons					
Murder					
Negligent Manslaughter					
Kidnapping/Abduction		1			
Rape	7	18	7	2	10
Sodomy	1	2	4	4	2
Fondling	16	12	12	19	33
Sexual Assault w/Object		2			
Incest			1	1	1
Statutory Rape	10	2	6	2	5
Aggravated Assault	29	21	40	37	40
Simple Assault	346	256	322	324	349
Intimidation	42	44	39	53	64
Stalking	2	2		1	3
Commercial Sex Acts					
Involuntary Servitude					
Crimes Against Property	L			<u>I</u>	
Arson	9	5	4	7	4
Bribery					
Burglary	50	37	47	25	50
Counterfeiting/Forgery	1	1	2	3	5
Destruction/Damage/Vandalism	165	149	137	156	143
Embezzlement	7	7	4	8	7
Extortion/Blackmail					
False Pretenses	2	3	5	2	5
Credit Card/ATM Fraud	4	4	5	1	4
Impersonation	2	8	5	4	3
Welfare Fraud					
Wire Fraud					
Identity Theft					4
Hacking / Computer Invasion					
Motor Vehicle Theft	34	32	36	48	46
Robbery	2	5	9	6	8
Stolen Property Offenses	32	17	28	43	23
Pocket-picking	1				
Purse-snatching					
Shoplifting	380	365	428	339	350
Theft From Building	45	49	28	28	19
Theft From Coin Machine	2				
Theft From Motor Vehicle	38	23	26	30	23
Theft of Motor Vehicle Parts	2	5			
All Other Larceny/Theft	114	140	114	141	135

41

#### Juvenile Arrests by Offense, 2013-2017 Continued

Number of Arrestees	2013	2014	2015	2016	2017
Crimes Against Society					
Animal Cruelty					
Drug/Narcotic Violations	348	395	372	425	439
Drug Equipment Violations	167	195	166	150	173
Betting/Wagering					
Gambling Equipment Violations					
Operating/Promoting Gambling					
Sports Tampering					
Pornography/Obscene Material	6	7	8	11	14
Prostitution					2
Prostitution - Assisting/Promoting			1		
Purchasing Prostitution					
Weapon Law Violations	17	21	25	22	30
Group B Offenses					
Bad Checks	3		1		
Curfew/Loitering/Vagrancy	88	86	104	109	106
Disorderly Conduct	657	525	703	644	658
Driving Under the Influence	38	33	40	23	24
Family-Non Violent	53	51	127	128	163
Liquor Law Violations	668	586	478	467	478
Peeping Tom			1	1	1
Trespass	60	44	54	42	67
Runaway*	419				
All Other Offenses	583	504	407	404	865
Total Arrests	4,450	3,657	3,796	3,710	4,356

<sup>\*</sup>Runaway no longer reported after 2013.

#### Juvenile Arrests By Gender 2013-2017

Year	Male	% of Total	Female	% of Total	Total
2013	2,720	61.1%	1,730	38.9%	4,450
2014	2,374	64.9	1,283	35.1	3,657
2015	2,456	64.7	1,340	35.3	3,796
2016	2,410	65.0	1,300	35.0	3,710
2017	2,564	58.9	1,792	41.1	4,356

### Adult Arrests by Offense, 2013-2017

Number of Arrestees	2013	2014	2015	2016	2017
Crimes Against Persons					
Murder	9	16	15	15	9
Negligent Manslaughter	1	6	4	3	2
Kidnapping/Abduction	17	16	22	25	19
Rape	27	32	28	29	38
Sodomy	1	1		5	2
Fondling	22	26	40	41	44
Sexual Assault w/Object	2	1	4	1	1
Incest	1		3		3
Statutory Rape	28	26	43	16	19
Aggravated Assault	485	471	465	489	535
Simple Assault	1,748	1,730	1,824	1,976	1,871
Intimidation	288	311	281	320	307
Stalking	5	6	9	19	20
Commercial Sex Acts				1	1
Involuntary Servitude					
Crimes Against Property					
Arson	7	10	12	147	10
Bribery		1		1	
Burglary	181	193	235	247	266
Counterfeiting/Forgery	75	95	123	120	138
Destruction/Damage/Vandalism	301	288	339	348	320
Embezzlement	32	54	43	51	46
Extortion/Blackmail		2	1		
False Pretenses	131	132	164	219	224
Credit Card/ATM Fraud	22	30	26	24	26
Impersonation	24	36	33	44	63
Welfare Fraud	1			1	
Wire Fraud		1		2	1
Identity Theft				11	33
Hacking/Computer Invasion					
Motor Vehicle Theft	130	161	188	173	160
Robbery	42	52	35	70	60
Stolen Property Offenses	115	135	262	270	262
Pocket-picking	1	1	3		
Purse-snatching	4	1			1
Shoplifting	1,398	1,480	1,734	1,566	1,660
Theft From Building	135	102	108	108	108
Theft From Coin Machine		2		3	
Theft From Motor Vehicle	107	71	96	98	85
Theft of Motor Vehicle Parts	2	4	2	9	3
All Other Larceny/Theft	383	465	597	565	690

#### Adult Arrests by Offense, 2013-2017 Continued

Number of Arrestees	2013	2014	2015	2016	2017
Crimes Against Society					
Animal Cruelty				3	10
Drug/Narcotic Violations	3,051	3,605	4,010	4,441	4,639
Drug Equipment Violations	1,543	1,801	1,914	2,029	2,473
Betting/Wagering					
Gambling Equipment Violations					
Operating/Promoting Gambling	2		3		1
Sports Tampering					
Pornography/Obscene Material	12	23	19	13	18
Prostitution	17	40	27	6	19
Prostitution - Assisting/Promoting	26	7	19	1	
Purchasing Prostitution				13	17
Weapon Law Violations	323	337	380	316	267
Group B Offenses					
Bad Checks	205	160	93	43	45
Curfew/Loitering/Vagrancy		2		5	1
Disorderly Conduct	1,208	1,112	1,097	1,099	1,175
Driving Under the Influence	7,079	6,672	6,189	5,383	5,573
Family-Non Violent	81	53	116	115	132
Liquor Law Violations	3,336	2,945	2,647	2,431	2,415
Peeping Tom		6	3	4	2
Trespass	484	433	588	957	898
All Other Offenses	3,564	3,594	4,008	4,759	5,241
<b>Total Arrests</b>	26,656	26,749	27,852	28,635	29,953

#### Adult Arrests By Gender, 2013-2017

Year	Male	% of Total	Female	% of Total	Total
2013	19,991	75.0%	6,665	25.0%	26,656
2014	20,002	74.8	6,747	25.2	26,749
2015	20,642	74.1	7,210	25.9	27,852
2016	20,865	72.9	7,770	27.1	28,635
2017	21,443	71.6	8,510	28.4	29,953

### **Drug/Narcotics Violation Analysis**

Drug/Narcotic Violations offenses increased by 6.0 percent from a total of 6,086 in 2016 to 6,453 in 2017.

More than 51 percent of the drug types for 2017 involved marijuana.

Drug/Narcotic Violations arrests increased by 4.4 percent from a total of 4,866 in 2016 to 5,078 in 2017. The arrest totals shown should not be interpreted as the number of individuals arrested for drug offenses because it is possible that some individuals may have been arrested on more than one occasion for this offense.

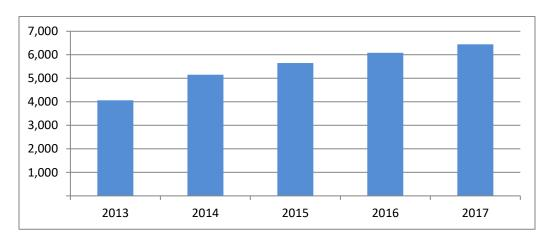
More than 70 percent of drug arrests in 2017 were arrests of males.

Juveniles (persons under the age of 18) comprised 8.6 percent of the total in 2017.

#### Drug/Narcotic Violations Offense Totals 2013-2017

Year	Total	% Change from Previous Year
2013	4,064	9.9%
2014	5,154	26.8
2015	5,648	9.6
2016	6,086	7.8
2017	6,453	6.0

# **Drug/Narcotic Violations Offense Totals 2013-2017**



#### Drug Types Seized in Drug/Narcotic Violations\* 2013-2017

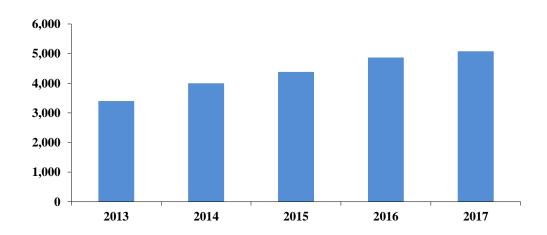
Drug Type	2013	2014	2015	2016	2017
Hashish	24	30	45	66	81
Marijuana	2,776	3,380	3,519	3,632	3,984
Crack Cocaine	9	4	14	20	15
Cocaine	49	75	100	112	142
Heroin	26	90	177	299	299
Morphine	21	32	29	32	18
Opium	8	28	34	43	46
Other Narcotics	254	302	361	361	297
Barbiturates	6	5	8	5	15
Other Depressants	47	71	78	110	126
Amphetamines/Methamphetamines	812	1,230	1,633	1,952	2,050
Other Stimulants	33	56	64	55	79
LSD	11	11	23	39	33
PCP	1	1	1		
Other Hallucinogens	51	50	56	52	48
Other Drugs	230	238	282	301	299
Unknown Type Drug	215	236	283	158	169

<sup>\*</sup>Up to 3 drug types may be selected for each incident.

# Arrests for Drug/Narcotic Violations Offense 2013-2017

Year	Total	% Change from Previous Year
2013	3,399	17.0%
2014	4,000	17.7
2015	4,382	9.6
2016	4,866	11.0
2017	5,078	4.4

# Arrests for Drug/Narcotic Violations Offense 2013-2017



Drug/Narcotic Violations Arrests By Gender, 2013-2017

		Percent		Percent	
Year	Male	of Total	Female	of Total	Total
2013	2,537	74.6%	862	25.4%	3,399
2014	2,976	74.4	1,024	25.6	4,000
2015	3,200	73.0	1,182	27.0	4,382
2016	3,557	73.1	1,309	26.9	4,866
2017	3,560	70.1	1,518	29.9	5,078

#### Drug/Narcotic Violations Arrests By Age Category, 2013-2017

		Percent		Percent	
Year	Juvenile	of Total	Adult	of Total	Total
2013	348	10.2%	3,051	89.8%	3,399
2014	395	9.9	3,605	90.1	4,000
2015	372	8.5	4,010	91.5	4,382
2016	425	8.7	4,441	91.3	4,866
2017	439	8.6	4,639	91.4	5,078

#### Drug/Narcotic Violations Arrests By Age Group, 2013-2017

Age Group	2013	2014	2015	2016	2017
Under 10					
10 - 17	348	395	372	425	439
18 - 24	1,348	1,581	1,613	1,605	1,538
25 - 34	960	1,154	1,358	1,577	1,773
35 - 44	394	483	611	743	768
45 - 54	273	301	312	355	373
55 - 64	74	79	105	150	171
65 and over	2	7	11	11	16

### **DUI** Analysis

Reported DUI arrests increased 3.5 percent from 5,406 in 2016 to 5,597 in 2017. The arrest totals should not be interpreted as the number of individuals arrested for DUI offenses because it is possible that some individuals may have been arrested on more than one occasion.

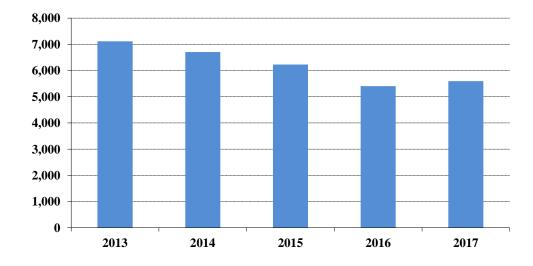
More than 76 percent of the DUI arrests in 2017 were arrests of males.

Juveniles, persons under the age of 18, made up 0.4 percent of the total in 2017.

**DUI Arrests** 2013-2017

Year	DUI Arrests Reported	Percent Change from Previous Year
2013	7,117	-3.6%
2014	6,705	-5.8
2015	6,229	-7.1
2016	5,406	-13.2
2017	5,597	3.5

**DUI Arrests 2013-2017** 



#### DUI Arrests By Gender, 2013-2017

		Percent of		Percent of	
Year	Male	Total	Female	Total	Total
2013	5,657	79.5%	1,460	20.5%	7,117
2014	5,361	80.0	1,344	20.0	6,705
2015	4,974	79.9	1,255	20.1	6,229
2016	4,215	78.0	1,191	22.0	5,406
2017	4,295	76.7	1,302	23.3	5,597

DUI Arrests By Age Category, 2013-2017

Year	Juvenile	Percent of Total	Adult	Percent of Total	Total
2013	38	0.5%	7,079	99.5%	7,117
2014	33	0.5	6,672	99.5	6,705
2015	40	0.6	6,189	99.4	6,229
2016	23	0.4	5,383	99.6	5,406
2017	24	0.4	5,573	99.6	5,597

DUI Arrests By Age Group, 2013-2017

Age Group	2013	2014	2015	2016	2017
Under 10					
10 - 17	38	32	40	23	24
18 - 24	1,713	1,644	1,438	1,203	1,242
25 - 34	2,300	2,268	2,095	1,920	1,982
35 - 44	1,458	1,270	1,193	1,021	1,110
45 - 54	1,114	985	943	784	768
55 - 64	409	433	429	374	381
65 and over	85	72	91	81	90
Unknown		1			

### **REPORTING SHERIFFS' OFFICES**

### **Adams County Sheriff's Office – 2017**

2017 Population Estimate	9	2,243		Offer	ises	Arre	ests
Offense Overview			Group A Offenses	Reported	Cleared	Adult	Juvenile
Offense Total		47	Crimes Against Persons				
Number Cleared		16	Murder	0	0		0
Percent Cleared		34.04 %	Negligent Manslaughter	0	0	0	0
i ercent Cleared			Kidnapping/Abduction Rape	0	0		0 0
Group A Crimes per 100 population	,000	2,095.4	Sodomy	0	0	0	0
population			Sexual Assault w/Object	0	0	0	0
Arrest Overview			Fondling	1	0	0	0
Total Arrests		43	Incest Statutory Rape	0 1	0		0 0
Adult Arrests				1	0	0	0
		.0	Simple Assault	11	7	7	0
Juvenile Arrests		0	Intimidation	6	0	0	0
Unknown Age		0	Stalking	1	0		0
Arrests per 100,000 popula	ation	1,917.1	Commercial Sex Acts	0	0		0
Arrests per 100,000 popula	111011	1,917.1	Involuntary Servitude	0	0	0	0
Average number offenses/	incident	1.12	Crimes Against Property				
			Arson		0 0		
Domestic Incident Victims			Bribery Burglary		2 0		
	Damamaal	Classad	Counterfeiting/Forgery		0 0		
Offense	Reported	Cleared	Destruction/Damage/Vandalism	:	2 0	0	0
Murder	0	0	Embezzlement		0	0	
Aggravated Assault	0	0	Extortion/Blackmail		0		
Simple Assault	10	6	False Pretenses Credit Card/ATM Fraud		0 0	1 0	
Intimidation	0	0	Impersonation				
Stalking	0	0	Welfare Fraud		0	0	
Rape	0	0	Wire Fraud	(	0	0	0
Sodomy	0	0	Identity Theft	(	0		
Sexual Assault w/Object	0	0	Hacking/Computer Invasion		0		
Fondling	1	0	Motor Vehicle Theft Robbery		0 0	-	
Incest	0	0	Stolen Property Offenses		0 0		
Statutory Rape	1	0	Pocket-picking		0	0	0
Kidnapping/Abduction	0	0	Purse-snatching	(	0	0	0
Total	12	6	Shoplifting		0	-	
			Theft From Building Theft From Coin Machine		0 0		
Group B Arrests			Theft From Motor Vehicle		0 0		
Offense	Adult	Juvenile	Theft of Motor Vehicle Parts		0		
Bad Checks	0	0	All Other Larceny	9	9 1	1	. 0
Curfew/Loitering/Vagrancy	0	0	Crimes Against Society				
Disorderly Conduct	0	0	Animal Cruelty	C	0	C	0
DUI	5	0	Drug/Narcotic Violations	4		1	
Family-Non Violent	0	0	Drug Equipment Violations	5		4	
Liquor Law Violations	21	0	Betting/Wagering Operating/Promoting Gambling	0		C	
Peeping Tom	0	0	Gambling Equipment Violations				
Trespass	0	0	Sports Tampering	0		C	
All Other Offenses	3	0	Pornography/Obscene Material	O	0	C	
Total Group B	29	0	Prostitution	0		C	
Total Group B			Prostitution Assisting/Promoting	0		0	
			Purchasing Prostitution Weapon Law Violations	1		C	
			Total Group A Offenses	47			
			Total Croup in Strongood	**			

### **Barnes County Sheriff's Office – 2017**

2017 Population Estimat	e	4,083		Offer	ses	Arre	ests
Offense Overview			Group A Offenses	Reported	Cleared	Adult	Juvenile
Offense Total		99	Crimes Against Persons				
Number Cleared		52	Murder	0	0		0
Percent Cleared		52.53 %	Negligent Manslaughter	0	0	1	0
i ercent cleared			Kidnapping/Abduction Rape	0 0	0	0 1	0 0
Group A Crimes per 100 population	,000	2,424.7	Sodomy	1	1		1
			Sexual Assault w/Object Fondling	0 0	0	1	0 0
Arrest Overview			Incest	0	0	0	0
Total Arrests		112	Statutory Rape	0	0	1	0
Adult Arrests		99		0	0	1	0
Juvenile Arrests		13	Simple Assault Intimidation	18 1	7 1	3 0	1
Unknown Age		0	Stalking	1	1	0	0
			Commercial Sex Acts	0	0	0	0
Arrests per 100,000 popul	ation	2,743.1	Involuntary Servitude	0	0	0	0
Average number offenses	incident	1.14	Crimes Against Property				
, worago nambor onenses/	IOIGOIT	1.14	Arson	7			
Domestic Incident			Bribery	(			1
Victims			Burglary	12			
Offense	Reported	Cleared	Counterfeiting/Forgery Destruction/Damage/Vandalism		1 0 3 2		
Murder	0	0	Embezzlement				
Aggravated Assault	0	0	Extortion/Blackmail	(	0	0	0
Simple Assault	13	5	False Pretenses	4			
Intimidation	0	0	Credit Card/ATM Fraud	(			
Stalking	0	0	Impersonation Welfare Fraud				
Rape	0	0	Wire Fraud				
Sodomy	0	0	Identity Theft	(			
Sexual Assault w/Object	0	0	Hacking/Computer Invasion	(	0	0	0
Fondling	0	0	Motor Vehicle Theft				_
Incest	0	0	Robbery				0
Statutory Rape	0	0	Stolen Property Offenses Pocket-picking		1 -		
Kidnapping/Abduction	0	0	Purse-snatching				
Total	13	5	Shoplifting	(	0	0	0
			Theft From Building		5 1		
Group B Arrests			Theft From Coin Machine	(		1	_
Offense	Adult	Juvenile	Theft From Motor Vehicle Theft of Motor Vehicle Parts				
Bad Checks	O Addit	0	All Other Larceny	1:			
			Crimes Against Society				
Curfew/Loitering/Vagrancy	0	0	Animal Cruelty	0	0	0	0
Disorderly Conduct	1 1	1	Drug/Narcotic Violations	11			
DUI	13	0	Drug Equipment Violations	12			
Family-Non Violent	0	1	Betting/Wagering	0	0	0	0
Liquor Law Violations	16	2	Operating/Promoting Gambling	0	0		
Peeping Tom	0	0	Gambling Equipment Violations Sports Tampering	0			
Trespass	0	0	Pornography/Obscene Material	0			
All Other Offenses	33	3	Prostitution	0	0		
Total Group B	63	7	Prostitution Assisting/Promoting	0	0	0	0
			Purchasing Prostitution	0	0	1	
			Weapon Law Violations	2	2		_
			Total Group A Offenses	99	52	36	6

### **Benson County Sheriff's Office - 2017**

Offense Overview							ests
			Group A Offenses	Reported	Cleared	Adult	Juvenile
Offense Total		47	Crimes Against Persons				
Number Cleared		14	Murder	0	0	0	0
Percent Cleared		29.79 %	Negligent Manslaughter	0	0	0	0
reiteili Glealed		29.79 70	Kidnapping/Abduction	0 0	0	0	0
Group A Crimes per 100,000 population	0	713.4	Rape Sodomy	1	0	1	0
1 -1			Sexual Assault w/Object	0	0	-	0
Arrest Overview			Fondling Incest	1 0	0	0	0
Total Arrests		32	Statutory Rape	0	0	0	0
Adult Arrests		30	Aggravated Assault	2	2	2	0
Juvenile Arrests		2	Simple Assault Intimidation	7 2	6 0	5 0	1 0
Unknown Age		0	Stalking	1	0	0	0
•			Commercial Sex Acts	0	0	0	0
Arrests per 100,000 population	n	485.7	Involuntary Servitude	0	0	0	0
Average number offenses/inci	ident	1.12	Crimes Against Property				
Average number offenses/incl	ueni	1.12	Arson	=		0	0
Domestic Incident			Bribery	(	1		1
Victims			Burglary Counterfeiting/Forgony		5 1 1 0		
Offense Re	ported	Cleared	Counterfeiting/Forgery Destruction/Damage/Vandalism	1			_
Murder	0	0	Embezzlement	(	0	0	0
Aggravated Assault	1	1	Extortion/Blackmail	(	1		_
Simple Assault	5	4	False Pretenses	(			
Intimidation	1	0	Credit Card/ATM Fraud Impersonation	1			_
Stalking	0	0	Welfare Fraud				_
Rape	0	0	Wire Fraud	(	0	0	0
Sodomy	0	0	Identity Theft	(	0	0	0
Sexual Assault w/Object	0	0	Hacking/Computer Invasion	(			
Fondling	0	0	Motor Vehicle Theft Robbery	4			_
Incest	0	0	Stolen Property Offenses				
Statutory Rape	0	0	Pocket-picking	(	0	0	0
Kidnapping/Abduction	0	0	Purse-snatching	(			
Total	7	5	Shoplifting	(	1		
			Theft From Building Theft From Coin Machine		0 0		
Group B Arrests			Theft From Motor Vehicle		1	_	_
Offense	Adult	Juvenile	Theft of Motor Vehicle Parts	(		0	0
Bad Checks	0	0	All Other Larceny	12	2 1	1	. 0
Curfew/Loitering/Vagrancy	0	0	Crimes Against Society				
Disorderly Conduct	4	0	Animal Cruelty	0		0	
DUI	11	1	Drug/Narcotic Violations Drug Equipment Violations	2			
Family-Non Violent	0	0	Betting/Wagering	2 0			
Liquor Law Violations	1	0	Operating/Promoting Gambling	0		0	_
Peeping Tom	0	0	Gambling Equipment Violations	0	0	0	0
Trespass	0	0	Sports Tampering	0			
All Other Offenses	4	0	Pornography/Obscene Material Prostitution	0 0		0	0 0
Total Group B	20	1	Prostitution Assisting/Promoting	0		0	
			Purchasing Prostitution	0		0	_
			Weapon Law Violations	0			-
			Total Group A Offenses	47	14	10	1

## Billings County Sheriff's Office – 2017

2017 Population Estimate		806		Offen	ses	Arre	ests
Offense Overview			Group A Offenses	Reported	Cleared	Adult	Juvenile
Offense Total		17	Crimes Against Persons				
Number Cleared		4	Murder	0	0	0	0
Percent Cleared		23.53 %	Negligent Manslaughter	0	0	1	0
reicent Cleared		23.33 /0	Kidnapping/Abduction Rape	0 0	0	0	0
Group A Crimes per 100, population	000	2,109.2	Sodomy	0	0	1	0
population			Sexual Assault w/Object	0	0	0	0
Arrest Overview			Fondling	0	0	1	0
Total Arrests		11	Incest Statutory Rape	0 0	0	0 0	0
Adult Arrests		11	Aggravated Assault	0	0	0	0
Juvenile Arrests		0	Simple Assault	0	0	1	0
Unknown Age		0	Intimidation Stalking	0	0	0	0
Officiowit Age		O	Commercial Sex Acts	2 0	0		0
Arrests per 100,000 popula	tion	1,364.8		0	0	1	0
			Crimes Against Property				
Average number offenses/i	ncident	1.13	Arson	(	0	0	0
Domestic Incident			Bribery	(	0	0	0
Victims			Burglary	(			
Offense	Reported	Cleared	Counterfeiting/Forgery	-			
Murder	0	0	Destruction/Damage/Vandalism Embezzlement	,	1 7		
Aggravated Assault	0	0	Extortion/Blackmail	(			1
Simple Assault	0	0	False Pretenses	(	0	0	0
Intimidation	0	0	Credit Card/ATM Fraud	(			
Stalking	0	0	Impersonation Welfare Fraud	(			
Rape	0	0	Wire Fraud				
Sodomy	0	0	Identity Theft	(	0	0	0
Sexual Assault w/Object	0	0	Hacking/Computer Invasion	(			
Fondling	0	0	Motor Vehicle Theft Robbery	1			
Incest	0	0	Stolen Property Offenses	(			
Statutory Rape	0	0	Pocket-picking	(	1	1	1
Kidnapping/Abduction	0	0	Purse-snatching	(	0	0	0
Total	0	0	Shoplifting	(	1		
			Theft From Building Theft From Coin Machine	(			
Group B Arrests			Theft From Motor Vehicle	(	1	1	1
Offense	Adult	Juvenile	Theft of Motor Vehicle Parts	(	0	0	0
Bad Checks	0	0	All Other Larceny	3	0	0	0
Curfew/Loitering/Vagrancy	0	0	Crimes Against Society				
Disorderly Conduct	0	0	Animal Cruelty	0			
DUI	2	0	Drug/Narcotic Violations	0			
Family-Non Violent	0	0	Drug Equipment Violations Betting/Wagering	1 0	0		
Liquor Law Violations	5	0	Operating/Promoting Gambling	0			
Peeping Tom	0	0	Gambling Equipment Violations	0	0	0	
Trespass	0	0	Sports Tampering	0			
All Other Offenses	0	0	Pornography/Obscene Material Prostitution	0			
Total Group B	7	0	Prostitution Prostitution Assisting/Promoting	0	_	1	1
			Purchasing Prostitution	0			1
			Weapon Law Violations	3	3		0
			Total Group A Offenses	17	4	4	0

## Bottineau County Sheriff's Office – 2017

2017 Population Estimat	е	6,446		Offer	ises	Arre	ests
Offense Overview			Group A Offenses	Reported	Cleared	Adult	Juvenile
Offense Total		142	Crimes Against Persons				
Number Cleared		55	Murder	0	0		0
Percent Cleared		38.73 %	Negligent Manslaughter	0	0	0	0
i ercent Gleared			Kidnapping/Abduction Rape	0 2	0	0 1	0 0
Group A Crimes per 100	,000	2,202.9	Sodomy	0	0	0	0
population			Sexual Assault w/Object	0	0	0	0
Arrest Overview			Fondling	0	0	0	0
Total Arrests		83	Incest Statutory Rape	0 2	0	0 1	0 0
Adult Arrests		76	Aggravated Assault	1	0	0	0
		_	Simple Assault	16	10	9	0
Juvenile Arrests		7	Intimidation	3	0	0	0
Unknown Age		0	Stalking	1	0		0
Arrests per 100,000 popul	ation	1,287.6	Commercial Sex Acts	0	0		0 0
74110010 por 100,000 popul	ation	1,207.0	Involuntary Servitude Crimes Against Property	U	U	U	U
Average number offenses	incident/	1.21			1 ^		
			Arson Bribery		0 0		-
Domestic Incident Victims			Burglary	1:		1	0
Offense	Reported	Cleared	Counterfeiting/Forgery		3 1	1	0
			Destruction/Damage/Vandalism	!	5 0		-
Murder	0	0	Embezzlement		0	0	-
Aggravated Assault	0	0	Extortion/Blackmail False Pretenses		1 0 1 0		-
Simple Assault	10	10	Credit Card/ATM Fraud		5 1	1	0
Intimidation	2	0	Impersonation		0 0	_	-
Stalking	0	0	Welfare Fraud	(	0	0	0
Rape	0	0	Wire Fraud	(	0		-
Sodomy	0	0	Identity Theft		0 0		
Sexual Assault w/Object	0	0	Hacking/Computer Invasion  Motor Vehicle Theft	1		2	
Fondling	0	0	Robbery		0	0	
Incest	0	0	Stolen Property Offenses	;	1 0	0	0
Statutory Rape	1	0	Pocket-picking	(	0	0	
Kidnapping/Abduction	0	0	Purse-snatching	1	0	0	
Total	13	10	Shoplifting Theft From Building	1	8 0	_	1
O D. A(-			Theft From Coin Machine		0 0		
Group B Arrests			Theft From Motor Vehicle	;	1 0	0	0
Offense	Adult	Juvenile	Theft of Motor Vehicle Parts		1 0		
Bad Checks	0	0	All Other Larceny	2:	2 2	1	0
Curfew/Loitering/Vagrancy	0	0	Crimes Against Society				
Disorderly Conduct	5	0	Animal Cruelty	16			
DUI	14	0	Drug/Narcotic Violations Drug Equipment Violations	16 15			
Family-Non Violent	2	1	Betting/Wagering	0			
Liquor Law Violations	8	4	Operating/Promoting Gambling	d			
Peeping Tom	0	0	Gambling Equipment Violations	C			
Trespass	1	0	Sports Tampering	0			
All Other Offenses	4	1	Pornography/Obscene Material Prostitution	1		0	
Total Group B	34	6	Prostitution Prostitution Assisting/Promoting				
			Purchasing Prostitution	C			
			Weapon Law Violations	1		0	
			Total Group A Offenses	142	55	42	1

### **Bowman County Sheriff's Office - 2017**

2017 Population Estimat	е	1,456		Offer	ses	Arre	ests
Offense Overview			Group A Offenses	Reported	Cleared	Adult	Juvenile
Offense Total		14	Crimes Against Persons				
Number Cleared		3	Murder	0	0	0	0
Percent Cleared		21.43 %	Negligent Manslaughter	0	0	0	0
i ercent cleared		21.45 /6	Kidnapping/Abduction Rape	0 0	0	0 0	0 0
Group A Crimes per 100 population	,000	961.5	Sodomy	0	0	0	0
population			Sexual Assault w/Object	0	0	0	0
Arrest Overview			Fondling	0	0	0	0
Total Arrests		5	Incest Statutory Rape	0 0	0	0 0	0 0
Adult Arrests		4	Aggravated Assault	0	0	0	0
		4	Simple Assault	0	0	0	0
Juvenile Arrests		1	Intimidation	5	0	0	0
Unknown Age		0	Stalking	0	0	0	0
Arrests per 100,000 popul	ation	343.4	Commercial Sex Acts Involuntary Servitude	0 0	0	0 0	0
готорог того, сто ророг			Crimes Against Property	U	<u> </u>	U	O O
Average number offenses	/incident	1.17	Arson	(	0 0	0	0
Demonstrative Institute			Bribery		0 0		1
Domestic Incident Victims			Burglary		0	0	
Offense	Reported	Cleared	Counterfeiting/Forgery	(		0	
Murder	0	0	Destruction/Damage/Vandalism	(		0	1
Aggravated Assault	0	0	Embezzlement Extortion/Blackmail	(	0 0	0	1
Simple Assault	0	0	False Pretenses			0	1
Intimidation	1	0	Credit Card/ATM Fraud	(	0	0	0
Stalking	0	0	Impersonation	(		0	
Rape	0	0	Welfare Fraud	(		0	1
Sodomy	0		Wire Fraud Identity Theft		0 0	0	
Sexual Assault w/Object	0	0				0	1
Fondling	0	0	Motor Vehicle Theft	(	0	0	0
Incest	0	0	Robbery	(	1	0	1
Statutory Rape	0	0	Stolen Property Offenses Pocket-picking		0 0	0	1
Kidnapping/Abduction	0	0	Purse-snatching			0	0
Total	1	0	Shoplifting	(	0	0	0
			Theft From Building	(		0	
Group B Arrests			Theft From Coin Machine		0		
Offense	Adult	Juvenile	Theft From Motor Vehicle Theft of Motor Vehicle Parts	(			
Bad Checks	0	0	All Other Larceny		0		
Curfew/Loitering/Vagrancy		0	Crimes Against Society				
Disorderly Conduct	0	0	Animal Cruelty	C	0	0	0
DUI	1	1	Drug/Narcotic Violations	O	0	0	0
Family-Non Violent	0	0	Drug Equipment Violations	1	1	1	0
Liquor Law Violations	0	0	Betting/Wagering Operating/Promoting Gambling	0		0	1
Peeping Tom	0	0	Gambling Equipment Violations				1
Trespass	0	0	Sports Tampering	o o		0	1
All Other Offenses	0	0	Pornography/Obscene Material	C	0	0	0
Total Group B	1	1	Prostitution (2)	0	1	0	1
		•	Prostitution Assisting/Promoting Purchasing Prostitution	0	1	0	
			Weapon Law Violations	2		2	1
			Total Group A Offenses	14		3	

## **Burke County Sheriff's Office – 2017**

2017 Population Estimate		1,892		Offer	ises	Arre	ests
Offense Overview			Group A Offenses	Reported	Cleared	Adult	Juvenile
Offense Total		38	Crimes Against Persons				
Number Cleared		29	Murder	0	0	0	0
Percent Cleared		76.32 %	Negligent Manslaughter	0	0	0	0
i ercent Cleared			Kidnapping/Abduction Rape	0 1	0	0 1	0 0
Group A Crimes per 100, population	000	2,008.5	Sodomy	0	0	0	0
population			Sexual Assault w/Object	0	0	0	0
Arrest Overview			Fondling 	0	0	0	0
Total Arrests		50	Incest Statutory Rape	0 0	0	0 0	0 0
Adult Arrests		47	Aggravated Assault	2	2	2	0
Juvenile Arrests		3	Simple Assault	1	1	1	0
		_	Intimidation	2	1	1	0
Unknown Age		0	Stalking Commercial Sex Acts	1 0	0	0 0	0 0
Arrests per 100,000 popula	tion	2,642.7	Involuntary Servitude	0	0	0	0
			Crimes Against Property				
Average number offenses/i	ncident	1.15	Arson		0	0	0
Domestic Incident			Bribery		0	0	
Victims			Burglary	(	0	0	0
	Reported	Cleared	Counterfeiting/Forgery	(	0	0	0
Murder	0	0	Destruction/Damage/Vandalism		1 0	0	
Aggravated Assault	1	1	Embezzlement Extortion/Blackmail		0 0	0	0
Simple Assault	0	0	False Pretenses			0	0
Intimidation	1	1	Credit Card/ATM Fraud		0	0	
Stalking	0	0	Impersonation	(	0	0	0
	1	1	Welfare Fraud	(	0	0	0
Rape	1	1	Wire Fraud		0	0	0
Sodomy	0	0	Identity Theft Hacking/Computer Invasion		0 0	0	0
Sexual Assault w/Object Fondling	0	0	Motor Vehicle Theft		3 2	2	0
	0	0	Robbery	(	0	0	0
Incest		Ĭ	Stolen Property Offenses	:	2 1	1	0
Statutory Rape	0	0	Pocket-picking		0	0	0
Kidnapping/Abduction	0	0	Purse-snatching Shoplifting	· ·	0 0	0	0
Total	3	3	Theft From Building			0	0
Out on D. America			Theft From Coin Machine		0	0	0
Group B Arrests			Theft From Motor Vehicle	(	0	0	0
Offense	Adult	Juvenile	Theft of Motor Vehicle Parts		0	0	
Bad Checks	0	0	All Other Larceny		2 0	0	0
Curfew/Loitering/Vagrancy	0	0	Crimes Against Society				
Disorderly Conduct	1	0	Animal Cruelty	0		0	
DUI	9	0	Drug/Narcotic Violations Drug Equipment Violations	11 10		15 7	
Family-Non Violent	0	0	Betting/Wagering	10		0	
Liquor Law Violations	1	3	Operating/Promoting Gambling			0	
Peeping Tom	0	0	Gambling Equipment Violations	O		0	
Trespass	0	0	Sports Tampering	O		0	-
All Other Offenses	5	0	Pornography/Obscene Material	1		0	
Total Group B	16	3	Prostitution Prostitution Assisting/Promoting	0		0	
			Purchasing Prostitution			0	
			Weapon Law Violations	1		1	0

## **Burleigh County Sheriff's Office – 2017**

2017 Population Estimat	е	16,143		Offen	ses	Arre	ests
Offense Overview			Group A Offenses	Reported	Cleared	Adult	Juvenile
Offense Total		1,470	Crimes Against Persons				
Number Cleared		911	Murder	0	0	0	0
Percent Cleared		61.97 %	Negligent Manslaughter	0	0	0	0
			Kidnapping/Abduction Rape	5 12	3 5	1 1	0
Group A Crimes per 100 population	,000	9,106.1	Sodomy	0	0	0	0
population			Sexual Assault w/Object	1	1	0	0
Arrest Overview			Fondling 	13	2	2	0
Total Arrests		1.560	Incest Statutory Rape	0 1	0	1	0 0
Adult Arrests		1 457	Aggravated Assault	16	9	7	1
Juvenile Arrests		103	Simple Assault	110	50	45	3
			Intimidation	38	18	6	1
Unknown Age		0	Stalking	7	0	0	0
Arrests per 100,000 popula	ation	9,663.6	Commercial Sex Acts Involuntary Servitude	0 0	0	0	0 0
		-,	Crimes Against Property	· ·		Ü	Ü
Average number offenses/	incident/	1.31	Arson	1	. 0	0	0
Damastia Insident			Bribery				
Domestic Incident Victims			Burglary	53		4	
Offense	Reported	Cleared	Counterfeiting/Forgery	4		0	-
Murder	0	0	Destruction/Damage/Vandalism	93		25	
Aggravated Assault	5	4	Embezzlement Extortion/Blackmail	2			
Simple Assault	33	27	False Pretenses				
Intimidation	8	 5	Credit Card/ATM Fraud	8	0	0	0
Stalking	2	0	Impersonation	22			
Rape	2	2	Welfare Fraud	(			
Sodomy	0		Wire Fraud Identity Theft	2			
Sexual Assault w/Object	0	0					
Fondling	6	0	Motor Vehicle Theft	18	7	6	0
Incest	0	0	Robbery	(			
Statutory Rape	0	0	Stolen Property Offenses Pocket-picking	4			1
Kidnapping/Abduction	1	1	Purse-snatching			0	
Total	57	39	Shoplifting			0	
			Theft From Building	6			
Group B Arrests			Theft From Coin Machine	(			
Offense	Adult	Juvenile	Theft From Motor Vehicle Theft of Motor Vehicle Parts	14		1 0	
Bad Checks	0	0	All Other Larceny	115		-	
Curfew/Loitering/Vagrancy		0	Crimes Against Society				
Disorderly Conduct	11	0	Animal Cruelty	0	0	0	0
DUI	225	1	Drug/Narcotic Violations	554			
Family-Non Violent	9	11	Drug Equipment Violations	345			
Liquor Law Violations	316	45	Betting/Wagering Operating/Promoting Gambling	0	0		
Peeping Tom	0.0	0	Gambling Equipment Violations	0	0		
Trespass	11	0	Sports Tampering	0	0		
All Other Offenses	156	8	Pornography/Obscene Material	4	1	O	0
Total Group B	728	65	Prostitution (2)	0	0		_
	. 20		Prostitution Assisting/Promoting Purchasing Prostitution	0	0		_
			Weapon Law Violations	9	5	4	. 0
			Total Group A Offenses	1,470	911	729	
				,		1	

## **Cass County Sheriff's Office – 2017**

2017 Population Estimat	е	15,420		Offer	ises	Arre	ests
Offense Overview			Group A Offenses	Reported	Cleared	Adult	Juvenile
Offense Total		669	Crimes Against Persons				
Number Cleared		269	Murder	0	0		0
Percent Cleared		40.21 %	Negligent Manslaughter	0	0		0
			Kidnapping/Abduction Rape	1 5	0		0
Group A Crimes per 100 population	,000	4,338.5	Sodomy	2	0	0	0
population			Sexual Assault w/Object	0	0	0	0
Arrest Overview			Fondling	7	1	1	0
Total Arrests		526	Incest Statutory Rape	1 1	1	0	0
Adult Arrests		484		7	4	4	0
Juvenile Arrests		42	Simple Assault	95	41	18	1
Unknown Age		0	Intimidation	27	9		1
Olikilowii Age		O	Stalking Commercial Sex Acts	0 0	0	0	0
Arrests per 100,000 popula	ation	3,411.2	Involuntary Servitude	0	0		0
			Crimes Against Property				
Average number offenses/	incident	1.31	Arson		1 0	0	0
Domestic Incident			Bribery	(	0	0	0
Victims			Burglary	42			0
Offense	Reported	Cleared	Counterfeiting/Forgery Destruction/Damage/Vandalism	7:			
Murder	0	0	Embezzlement		1 0		
Aggravated Assault	3	2	Extortion/Blackmail	(		0	0
Simple Assault	52	20	False Pretenses	19			
Intimidation	10	4	Credit Card/ATM Fraud		0		
Stalking	0	0	Impersonation Welfare Fraud		0 0		
Rape	2	0	Wire Fraud		0		
Sodomy	1	0	Identity Theft	19	0	0	0
Sexual Assault w/Object	0	0	Hacking/Computer Invasion	(			
Fondling	2	0	Motor Vehicle Theft Robbery	14			
Incest	1	1	Stolen Property Offenses	13		10	
Statutory Rape	0	0	Pocket-picking	(			
Kidnapping/Abduction	1	0	Purse-snatching	(	0	0	0
Total	72	27	Shoplifting		0		
			Theft From Building Theft From Coin Machine		0 0	0	
Group B Arrests			Theft From Motor Vehicle	15	1	1	0
Offense	Adult	Juvenile	Theft of Motor Vehicle Parts	:		0	0
Bad Checks	0	0	All Other Larceny	67	7 4	1	0
Curfew/Loitering/Vagrancy	0	0	Crimes Against Society				
Disorderly Conduct	8	0	Animal Cruelty	1	1		
DUI	184	4	Drug/Narcotic Violations	106			
Family-Non Violent	0	0	Drug Equipment Violations Betting/Wagering	114			
Liquor Law Violations	118	25	Operating/Promoting Gambling	0			
Peeping Tom	0	0	Gambling Equipment Violations	0	0	0	0
Trespass	5	4	Sports Tampering	0		1	_
All Other Offenses	43	0	Pornography/Obscene Material Prostitution	4			
Total Group B	358	33	Prostitution Prostitution Assisting/Promoting	0			
			Purchasing Prostitution	1	1		ŭ
			Weapon Law Violations	15			
			Total Group A Offenses	669	269	126	9

## **Cavalier County Sheriff's Office – 2017**

2017 Population Estimate	9	3,711		Offer	ses	Arre	ests
Offense Overview			Group A Offenses	Reported	Cleared	Adult	Juvenile
Offense Total		34	Crimes Against Persons				
Number Cleared		14	Murder	0	0	0	0
Percent Cleared		41.18 %	Negligent Manslaughter	0	0	0	0
i ercent Gleared			Kidnapping/Abduction Rape	0 0	0	0	0 0
Group A Crimes per 100 population	,000	916.2	Sodomy	0	0	0	0
Arrest Overview			Sexual Assault w/Object Fondling	0 0	0	0 0	0 0
Total Arrests		35	Incest	0	0	0	0
Adult Arrests		34	- Land	0 1	0	0 1	0 0
Juvenile Arrests		1	Simple Assault	6	3	1	0
		•	Intimidation	2	1	1	0
Unknown Age		0	Stalking	0	0	0	0
Arrests per 100,000 popula	ation	943.1	Commercial Sex Acts Involuntary Servitude	0 0	0	0	0
7 11 100 10 por 100,000 populi		0.0	Crimes Against Property	U	U	U	U
Average number offenses/	incident	1.21				^	
			Arson Bribery	(			
Domestic Incident Victims			Burglary		1		
Offense	Donortod	Cleared	Counterfeiting/Forgery				
	Reported		Destruction/Damage/Vandalism	3	0	0	0
Murder	0	0	Embezzlement	(		-	
Aggravated Assault	1	1	Extortion/Blackmail	(			
Simple Assault	3	2	False Pretenses Credit Card/ATM Fraud	(			
Intimidation	2	1	Impersonation				
Stalking	0	0	Welfare Fraud	(	0	0	0
Rape	0	0	Wire Fraud	(	0	0	0
Sodomy	0	0	Identity Theft	(			
Sexual Assault w/Object	0	0	Hacking/Computer Invasion  Motor Vehicle Theft	(			
Fondling	0	0	Robbery	(			
Incest	0	0	Stolen Property Offenses		1	0	
Statutory Rape	0	0	Pocket-picking	(	0	0	0
Kidnapping/Abduction	0	0	Purse-snatching	(	0	0	0
Total	6	4	Shoplifting	(	1		
			Theft From Building Theft From Coin Machine	= = = = = = = = = = = = = = = = = = = =			
Group B Arrests			Theft From Motor Vehicle			_	_
Offense	Adult	Juvenile	Theft of Motor Vehicle Parts				
Bad Checks	0	0	All Other Larceny	į	5 1	2	. 0
Curfew/Loitering/Vagrancy		0	Crimes Against Society				
Disorderly Conduct	0	0	Animal Cruelty	0	0	0	0
DUI	13	0	Drug/Narcotic Violations	2	2	2	2 0
Family-Non Violent	0	0	Drug Equipment Violations	4	4	3	0
Liquor Law Violations	8	1	Betting/Wagering	0		0	
Peeping Tom	0	0	Operating/Promoting Gambling Gambling Equipment Violations	0	0	0	
Trespass	0	0	Sports Tampering	0			
All Other Offenses	3	0	Pornography/Obscene Material	0			
Total Group B	24	1	Prostitution	0	0	0	0
Total Group B	24	1	Prostitution Assisting/Promoting	0	0	0	
			Purchasing Prostitution	0	0	0	
			Weapon Law Violations Total Group A Offenses	34	14	10	-
			Total Gloup A Oliciises	34	14	10	U

## **Dickey County Sheriff's Office - 2017**

2017 Population Estimat	е	1,869		Offer	ses	Arre	ests
Offense Overview			Group A Offenses	Reported	Cleared	Adult	Juvenile
Offense Total		32	Crimes Against Persons				
Number Cleared		1	Murder	0	0	0	0
Percent Cleared		3.13 %	Negligent Manslaughter	0	0	0	0
reiceill Cleared		3.13 %	Kidnapping/Abduction Rape	0 0	0		0
Group A Crimes per 100	,000	1,712.1	Sodomy	0	0	0	0
population			Sexual Assault w/Object	0	0	0	0
Arrest Overview			Fondling	1	0	0	0
Total Arrests		20	Incest Statutory Rape	0 0	0		0
		19		1	0	0	0
Adult Arrests			Simple Assault	0	0	0	0
Juvenile Arrests		1	Intimidation	0	0	0	0
Unknown Age		0	Stalking	10	0	0	0
Arrests per 100,000 popula	ation	1,070.1	Commercial Sex Acts Involuntary Servitude	0 0	0	0	0
71110010 por 100,000 popul	20011	1,010.1	Crimes Against Property	U	0	0	U
Average number offenses/	incident	1.10		,			
Dames de Institut			Arson Bribery		0 0	0	
Domestic Incident Victims			Burglary		0		1
Offense	Reported	Cleared	Counterfeiting/Forgery	(	0	0	0
Murder	0	0	Destruction/Damage/Vandalism	(		-	
Aggravated Assault	0	0	Embezzlement Extortion/Blackmail	(	0 0	0	
Simple Assault	0	0	False Pretenses				
Intimidation	0	0	Credit Card/ATM Fraud				0
Stalking	0	0	Impersonation		1	-	
Rape	0	0	Welfare Fraud	(		0	_
Sodomy	0		Wire Fraud Identity Theft				
Sexual Assault w/Object	0	0					
Fondling	0	0	Motor Vehicle Theft	1	ι ο	O	0
Incest	0	0	Robbery	(	1	0	
Statutory Rape	0	0	Stolen Property Offenses		1	1	_
Kidnapping/Abduction	0	0	Pocket-picking Purse-snatching			0	0
Total	0	0	Shoplifting		1	0	1
Total		, i	Theft From Building	2	2 0	0	0
Group B Arrests			Theft From Coin Machine	(			
Offense	Adult	Juvenile	Theft From Motor Vehicle Theft of Motor Vehicle Parts	(			
Bad Checks	12	0	All Other Larceny		3 0		
		0	Crimes Against Society				
Curfew/Loitering/Vagrancy Disorderly Conduct	0	0	Animal Cruelty	O	0	O	0
DUI	4	0	Drug/Narcotic Violations	1			
Family-Non Violent	0	0	Drug Equipment Violations	C	0	O	0
Liquor Law Violations	1	1	Betting/Wagering	0			
Peeping Tom	0	0	Operating/Promoting Gambling Gambling Equipment Violations	0			
Trespass	0	0	Sports Tampering				1
All Other Offenses	1	0	Pornography/Obscene Material	O			
Total Group B	18	1	Prostitution	O	0	O	_
Total Group B	10	ı	Prostitution Assisting/Promoting	0	1		
			Purchasing Prostitution Weapon Law Violations	0	0		1
			Total Group A Offenses	32		1	-
			Total Group / Girchises	J.		'	J

## **Divide County Sheriff's Office - 2017**

Number Cleared   19	2017 Population Estimat	е	2,414		Offer	ses	Arre	ests
Number   Cleared	Offense Overview			Group A Offenses	Reported	Cleared	Adult	Juvenile
Number Cleared   19	Offense Total		19	Crimes Against Persons				
Percent Cleared	Number Cleared		19					0
Rape					1	-	1	0
Section   Sect						-	1	-
Arrest Overview		,000	787.1	1 -			1	0
Total Arrests	1 -1						1	0
Total Arrests	Arrest Overview					-	1	_
Juvenile Arrests	Total Arrests		54			-	1	0
Unknown Age	Adult Arrests		54	l .				0
Unknown Age	Juvenile Arrests		0	1 .				_
Arrests per 100,000 population	Unknown Age		0				1	0
Average number offenses/incident	· ·					0	1	0
Average number offenses/incident	Arrests per 100,000 popula	ation	2,237.0		0	0	0	0
Arson	Average number offenses	incidont	1.00	Crimes Against Property				
Burglary   Counterfeiting/Forgery   Counterf	Average number offenses/	incident	1.00	Arson	(	0	0	0
Counterfeiting/Forgery				'				
Destruction/Damage/Vandalism	Victims			· ,				
Murder         0         0         Embezzlement         0	Offense	Reported	Cleared					
Simple Assault	Murder	0	0	_				
Intimidation	Aggravated Assault	1	1	Extortion/Blackmail	(	0	0	0
Impersonation	Simple Assault	7	7					
Stalking         0<	Intimidation	0	0	· ·				
Rape         0         0         Wire Fraud         0         <	Stalking	0	0					1
Sexual Assault w/Object	Rape	0	0					
Motor Vehicle Theft	Sodomy	0	0	Identity Theft	(	0	0	0
Robbery   Color   Co	Sexual Assault w/Object	0	0					
Statutory Rape	Fondling	0	0					-
Statutory Rape         0         0         Pocket-picking         0         0         0           Kidnapping/Abduction         8         8         8         8         8         9         Pocket-picking         0	Incest	0	0	•		1		1
Shoplifting	Statutory Rape	0	0		(	0	0	0
Theft From Building	Kidnapping/Abduction	0	0		(	0	0	0
Theft From Coin Machine	Total	8	8			1		1
Group B Arrests         Theft From Motor Vehicle         0         0         0         0           Offense         Adult         Juvenile         Theft of Motor Vehicle Parts         0         0         0         0         0           Bad Checks         0				•				
Bad Checks	Group B Arrests					1	1	_
Crimes Against Society   Conduct   Standard Cruelty   Conduct   Conduct   Standard Cruelty   Conduct   Condu	Offense	Adult	Juvenile	Theft of Motor Vehicle Parts	(	0	0	0
Disorderly Conduct 5 0	Bad Checks	0	0		(	0	0	0
DUI         24         0         Drug/Narcotic Violations         0<	Curfew/Loitering/Vagrancy	0	0	Crimes Against Society				
Family-Non Violent 0 0 0 0 0 0 0 0 0 0 0 0 0 0 0 0 0 0 0	Disorderly Conduct	5	0					
Betting/Wagering	DUI	24	0		1			_
Liquor Law Violations       3       0       Operating/Promoting Gambling       0	Family-Non Violent	0	0		1			
Peeping Tom         0         0         Gambling Equipment Violations         0         0         0         0         0           Trespass         2         0         Sports Tampering         0         0         0         0         0           All Other Offenses         1         0         Pornography/Obscene Material         0         0         0         0         0           Total Group B         35         0         Prostitution Assisting/Promoting         0         0         0         0         0	Liquor Law Violations	3	0					
All Other Offenses 1 0 Pornography/Obscene Material 0 0 0 0 0 0 0 0 0 0 0 0 0 0 0 0 0 0 0	Peeping Tom	0	0	Gambling Equipment Violations	0	0	0	
Total Group B 35 0 Prostitution 0 0 0 0 0 0 0 0 0 0 0 0 0 0 0 0 0 0 0	Trespass	2	0					
Total Group B 35 0 Prostitution Assisting/Promoting 0 0 0	All Other Offenses	1	0				1	
	Total Group B	35	0					
profession profession of the terms of the te				Purchasing Prostitution		0		_
Weapon Law Violations 0 0 0 0				Weapon Law Violations				
Total Group A Offenses 19 19 19 0				Total Group A Offenses	19	19	19	0

## **Dunn County Sheriff's Office - 2017**

2017 Population Estimate 3,147			Offenses		Arre	ests	
Offense Overview			Group A Offenses	Reported	Cleared	Adult	Juvenile
Offense Total		139	Crimes Against Persons				
Number Cleared		89	Murder	0	0	0	0
Percent Cleared		64.03 %	Negligent Manslaughter	0	0	1	0
			Kidnapping/Abduction Rape	0 0	0	0	0 0
Group A Crimes per 100 population	,000	4,416.9	Sodomy Sexual Assault w/Object	0	0	1	0
Arrest Overview			Fondling Incest	0	0		0
Total Arrests		161	Statutory Rape	0	0	0	0
Adult Arrests		160	Aggravated Assault	9	4	2	0
Juvenile Arrests		1	Simple Assault	23	13	11	0
Unknown Age		0	Intimidation Stalking	7 0	5 0	3 0	0 0
G		· ·	Commercial Sex Acts	0	0	1	0
Arrests per 100,000 popula	ation	5,116.0	Involuntary Servitude	0	0	1	0
			Crimes Against Property				
Average number offenses/	incident	1.46	Arson	(	0	0	0
Domestic Incident			Bribery			0	1
Victims			Burglary	3	3 2	2	0
Offense	Reported	Cleared	Counterfeiting/Forgery	(	0	0	0
Murder	0	0	Destruction/Damage/Vandalism		3	1	0
	1	1	Embezzlement	(	1		
Aggravated Assault	13	10	Extortion/Blackmail False Pretenses	(	0 1 0	0	0 0
Simple Assault		10	Credit Card/ATM Fraud		0 0		
Intimidation	4	4	Impersonation		0		0
Stalking	0	0	Welfare Fraud	(	0	0	0
Rape	0	0	Wire Fraud	(		0	0
Sodomy	0	0	Identity Theft	1	0		
Sexual Assault w/Object	0	0	Hacking/Computer Invasion Motor Vehicle Theft		0 0	0	
Fondling	0	0	Robbery				
Incest	0	0	Stolen Property Offenses	1	1 1	0	0
Statutory Rape	0	0	Pocket-picking	(	0	0	0
Kidnapping/Abduction	0	0	Purse-snatching	(	0	0	0
Total	18	15					1
			Theft From Building Theft From Coin Machine		1 1	0	
Group B Arrests			Theft From Motor Vehicle		2 0	_	1
Offense	Adult	Juvenile	Theft of Motor Vehicle Parts		1 0		
Bad Checks	0	0	All Other Larceny	ģ	9 0	0	0
Curfew/Loitering/Vagrancy		0	Crimes Against Society				
Disorderly Conduct	3	0	Animal Cruelty	0	0	0	0
DUI	60	n	Drug/Narcotic Violations	35		30	1
Family-Non Violent	0	0	Drug Equipment Violations	31			
Liquor Law Violations	2	0	Betting/Wagering	0			
Peeping Tom	0	0	Operating/Promoting Gambling Gambling Equipment Violations	0			-
Trespass	2	0	Sports Tampering	0		-	-
All Other Offenses		0	Pornography/Obscene Material	0			
	36		Prostitution	0			
Total Group B	103	0	Prostitution Assisting/Promoting	0			-
			Purchasing Prostitution	0		0	1
			Weapon Law Violations	1 <b>39</b>			
			Total Group A Offenses	139	69	5/	1

## **Eddy County Sheriff's Office – 2017**

2017 Population Estimate	9	2,297		Offer	ses	Arre	ests
Offense Overview			Group A Offenses	Reported	Cleared	Adult	Juvenile
Offense Total		106	Crimes Against Persons				
Number Cleared		41	Murder	0	0		0
Percent Cleared		38.68 %	Negligent Manslaughter	0	0		0
			Kidnapping/Abduction Rape	0 0	0		0
Group A Crimes per 100 population	,000	4,614.7	Sodomy	0	0		0
population			Sexual Assault w/Object	0	0	_	0
Arrest Overview			Fondling	2 0	0		0
Total Arrests		40	Incest Statutory Rape	0	0	_	0
Adult Arrests		39	Aggravated Assault	0	0	0	0
Juvenile Arrests		1	Simple Assault	17	4		0
Unknown Age		0	Intimidation	2	1		0
Olikilowii Age		O	Stalking Commercial Sex Acts	3 0	0		0
Arrests per 100,000 popula	ation	1,741.4		0	0		0
			Crimes Against Property				
Average number offenses/	incident	1.29	Arson		1 0	0	0
Domestic Incident			Bribery		0		
Victims			Burglary		1		. 0
Offense	Reported	Cleared	Counterfeiting/Forgery Destruction/Damage/Vandalism	11	0 0		
Murder	0	0	Embezzlement		0 0		
Aggravated Assault	0	0	Extortion/Blackmail	:	0	0	0
Simple Assault	10	4	False Pretenses		1 1		. 0
Intimidation	0	0	Credit Card/ATM Fraud		0 0		
Stalking	1	0	Impersonation Welfare Fraud		0 0		
Rape	0	0	Wire Fraud		0		
Sodomy	0	0	Identity Theft	;	ı o	0	0
Sexual Assault w/Object	0	0	Hacking/Computer Invasion		0		
Fondling	0	0	Motor Vehicle Theft Robbery		0 0		
Incest	0	0	Stolen Property Offenses		1 1	1	0
Statutory Rape	0	0	Pocket-picking	(	0	O	0
Kidnapping/Abduction	0	0	Purse-snatching		0		1
Total	11	4	Shoplifting		0		1
			Theft From Building Theft From Coin Machine		0 0		
Group B Arrests			Theft From Motor Vehicle		1 0	1	1
Offense	Adult	Juvenile	Theft of Motor Vehicle Parts	(	0	0	0
Bad Checks	0	0	All Other Larceny	13	3 2	0	0
Curfew/Loitering/Vagrancy	0	0	Crimes Against Society				
Disorderly Conduct	2	0	Animal Cruelty	0			
DUI	8	0	Drug/Narcotic Violations Drug Equipment Violations	17			
Family-Non Violent	0	1	Betting/Wagering	20			
Liquor Law Violations	1	0	Operating/Promoting Gambling	C			
Peeping Tom	0	0	Gambling Equipment Violations	C			
Trespass	0	0	Sports Tampering	C		1	
All Other Offenses	2	0	Pornography/Obscene Material Prostitution			1	
Total Group B	13	1	Prostitution Assisting/Promoting				
			Purchasing Prostitution	C			1
			Weapon Law Violations	2	1		
			Total Group A Offenses	106	41	26	0

## **Emmons County Sheriff's Office – 2017**

Offense Total   393   Number Cleared   31.18 %   Number Cleared   Number Cleared   31.18 %   Number Cleared   31.18 %   Number Cleared   31.18 %   Number Cleared   Number	2017 Population Estimate 3,234			Offer	ises	Arrests		
Mumber Cleared   29   Number Cleared   29   Number Cleared   31.18 %   Carcup A Crimes per 100,000   2.875.7   Rape   0   0   0   0   0   0   0   0   0	Offense Overview			Group A Offenses	Reported	Cleared	Adult	Juvenile
Number Cleared   24	Offense Total		93	Crimes Against Persons				
Percent Cleared	Number Cleared		29				0	0
Rape			_	1			,	-
Section   Sect	reiteili Glealeu		31.10 /6					-
Sexual Assault w/Object		,000	2,875.7	·				-
Total Arrests	population				0	0	0	0
Total Arrests   34	Arrest Overview			"			1	
Adult Arrests  Juvenile Arrests  Juvenile Arrests  Junknown Age  O  Arrests per 100,000 population  1,144.1  Average number offenses/incident  Victims  Commercial Sex Acts Involuntary Servitude  O  O  O  O  O  O  O  O  O  O  O  O  O	Total Arrests		37					
Juvenile Arrests								
Unknown Age								
Arrests per 100,000 population	Juvenile Arrests		3	Intimidation	3	2	1	0
Arrests per 100,000 population	Unknown Age		0		-	0	0	
Average number offenses/incident	Arrests per 100 000 popul	ation	1 1// 1					
Arson	Arrests per 100,000 popul	allon	1,144.1		U	0	U	U
Bribery   Bribery   Bribery   Bribery   Burglary   Domestic Incident   Victims   Bribery   Burglary   Domestic Incident   Victims   Bribery   Burglary   Domestic Incident   Domestic In	Average number offenses/	incident/	1.22			,		
Domestic Incident   Victims   September   Cleared   Cl	-							
Offense				'				
Destruction/Damage/Vandalism   22   2   0   0   0   0   0   0   0		Demonstrat	Ole and d	- ·				
Aggravated Assault 1 1 1 Extortion/Blackmail 0 0 0 0 0 0 0 0 0 0 0 0 0 0 0 0 0 0 0					2:	2 2	0	0
Simple Assault		0	0		(			1
Intimidation		1	1	· ·				1
Impersonation	,	_	2					l I
Welfare Fraud		_	0	· ·				1
Sodomy	-	0	0					1
Sexual Assault w/Object   0	Rape	0	0	Wire Fraud	;	2 0	0	0
Motor Vehicle Theft	,	0		•				
Robbery	•	_						1
Statutory Rape	Fondling	0	0					1
Note   Purse   Purse	Incest	0	0	'		1 1	0	0
Total   Tota		_	0	Pocket-picking	(	0 0	0	0
Theft From Building	Kidnapping/Abduction	0	0	U U	(			
Theft From Coin Machine	Total	7	3					1
Group B Arrests         Adult Juvenile         Theft From Motor Vehicle         1         0         0           Bad Checks         1         0         1         0				_				
All Other Larceny   21   4   2   1	Group B Arrests				:	1 0	0	0
Curfew/Loitering/Vagrancy	Offense	Adult	Juvenile	Theft of Motor Vehicle Parts	(	0 0	0	0
Disorderly Conduct 0 0 0 0 0 0 0 0 0 0 0 0 0 0 0 0 0 0 0	Bad Checks	1	0		2:	1 4	2	1
DUI         4         0           Family-Non Violent         1         0           Liquor Law Violations         5         1           Peeping Tom         0         0           Trespass         0         0           All Other Offenses         9         0           Total Group B         20         1           Drug/Narcotic Violations         7         6         3         0           Drug Equipment Violations         5         4         3         0           Betting/Wagering         0         0         0         0         0           Operating/Promoting Gambling         0         0         0         0         0         0         0           Gambling Equipment Violations         0	Curfew/Loitering/Vagrancy	0	0					
Drug Equipment Violations   5   4   3   0	Disorderly Conduct	0	0					
Family-Non Violent         1         0         Betting/Wagering         0	DUI	4	0					
Liquor Law Violations       5       1         Peeping Tom       0       0         Trespass       0       0         All Other Offenses       9       0         Total Group B       20       1         Permissing Promoting Gambling Equipment Violations       0       0       0       0         Sports Tampering Pornography/Obscene Material Promoting Promoting Promoting Promoting Prostitution Promoting Pro	Family-Non Violent	1	0					
Peeping Tom         0 <th< td=""><td>Liquor Law Violations</td><td>5</td><td>1</td><td></td><td></td><td></td><td></td><td></td></th<>	Liquor Law Violations	5	1					
Pornography/Obscene Material   0   0   0   0   0	Peeping Tom	0	0				0	0
All Other Orienses         3         0           Total Group B         20         1           Prostitution Assisting/Promoting Purchasing Prostitution         0         0         0         0           Purchasing Prostitution         0         0         0         0           Weapon Law Violations         2         2         1         0	Trespass	0	0				-	
Total Group B         20         1           Purchasing Prostitution         0         0         0         0           Weapon Law Violations         2         2         1         0	All Other Offenses	9	0				-	1
Purchasing Prostitution 0 0 0 0 0 Weapon Law Violations 2 2 1 0	Total Group B	20	1				_	
Weapon Law Violations 2 2 1 0								1
Total Group A Offenses 93 29 14 2							1	
				Total Group A Offenses	93	29	14	2

## Foster County Sheriff's Office – 2017

2017 Population Estimate 1,178			Offenses		Arrests		
Offense Overview			Group A Offenses	Reported	Cleared	Adult	Juvenile
Offense Total		36	Crimes Against Persons				
Number Cleared		12	Murder	0	0	0	0
			Negligent Manslaughter	0	0	0	0
Percent Cleared		33.33 %	Kidnapping/Abduction	0	0	0	0
Group A Crimes per 100	,000	3,056.0	Rape Sodomy	0 0	0	0 0	0 0
population			Sexual Assault w/Object	0	0	0	0
Arrest Overview			Fondling	1	0	0	0
			Incest	0	0	0	0
Total Arrests			Statutory Rape	0	0	0	0
Adult Arrests		16	Aggravated Assault Simple Assault	0	0	0	0
Juvenile Arrests		0	Intimidation	2 3	1 2	1 1	0
Unknown Age		0	Stalking	0	0	0	0
			Commercial Sex Acts	0	0	0	0
Arrests per 100,000 popul	ation	1,358.2	Involuntary Servitude	0	0	0	0
Avorago numbor effences	(incident	1.29	Crimes Against Property				
Average number offenses	iriciaent	1.29	Arson	- 1	. 0	0	0
Domestic Incident			Bribery	(	0	0	0
Victims			Burglary	4		0	
Offense	Reported	Cleared	Counterfeiting/Forgery Destruction/Damage/Vandalism	(		0	-
Murder	0	0	Embezzlement			0	
Aggravated Assault	0	0	Extortion/Blackmail		1	0	Ĭ
Simple Assault	1	1	False Pretenses	2	2 1	1	0
Intimidation	0	0	Credit Card/ATM Fraud	(		0	
Stalking	0	0	Impersonation	(		0	
Rape	0	0	Welfare Fraud Wire Fraud	(		0	Ĭ
Sodomy	0	0	Identity Theft			0	
Sexual Assault w/Object	0	0		(	0	0	0
Fondling	1	0	Motor Vehicle Theft	(	1	0	-
Incest	0	0	Robbery	(	1	0	
Statutory Rape	0	0	Stolen Property Offenses Pocket-picking		0 0	0	
Kidnapping/Abduction	0	0	Purse-snatching			0	0
Total	2	1	Shoplifting			0	0
Total	_	•	Theft From Building	í	0	0	0
Group B Arrests			Theft From Coin Machine		0		
Offense	Adult	Juvenile	Theft From Motor Vehicle				
			Theft of Motor Vehicle Parts All Other Larceny	3	0 0		
Bad Checks	0	0	Crimes Against Society				
Curfew/Loitering/Vagrancy		0			_		
Disorderly Conduct	0	0	Animal Cruelty Drug/Narcotic Violations	3		0	
DUI	7	0	Drug Equipment Violations	4	4	2	
Family-Non Violent	0	0	Betting/Wagering	0	0	0	0
Liquor Law Violations	2	0	Operating/Promoting Gambling	0	0	0	
Peeping Tom	0	0	Gambling Equipment Violations	0		0	
Trespass	0	0	Sports Tampering Pornography/Obscene Material	0	0	0	
All Other Offenses	0	0	Prostitution	0	0	0	0
Total Group B	9	0	Prostitution Assisting/Promoting	0	0	0	
			Purchasing Prostitution	0	0	0	0
			Weapon Law Violations	1	0	0	-
			Total Group A Offenses	36	12	7	0

## **Golden Valley County Sheriff's Office – 2017**

2017 Population Estimate 1,797			Offenses		Arrests		
Offense Overview			Group A Offenses	Reported	Cleared	Adult	Juvenile
Offense Total		5	Crimes Against Persons				
Number Cleared		4	Murder	0	0	0	0
Percent Cleared		80.00 %	Negligent Manslaughter	0	0		0
1 CICCIII OICAICU			Kidnapping/Abduction Rape	0 1	0 1	0 1	0
Group A Crimes per 100 population	,000	278.2	Sodomy Sexual Assault w/Object	0	0	_	0
Arrest Overview			Fondling Incest	0	0		0
Total Arrests		5	Statutory Rape	1	1	1	0
Adult Arrests		5	Aggravated Assault	1	1	1	0
Juvenile Arrests		0	Simple Assault	2	1	1	0
Unknown Age		0	Intimidation Stalking	0 0	0	0	0
		·	Commercial Sex Acts	0	0		0
Arrests per 100,000 popula	ation	278.2	Involuntary Servitude	0	0	0	0
			Crimes Against Property				
Average number offenses/	incident	1.00	Arson		0 0	0	0
Domestic Incident			Bribery		0 0		
Victims			Burglary		0	0	0
Offense	Reported	Cleared	Counterfeiting/Forgery		0		
Murder	. 0	0	Destruction/Damage/Vandalism		0		
Aggravated Assault	1	1	Embezzlement Extortion/Blackmail		0 0	0	
Simple Assault	1	1	False Pretenses			_	1
Intimidation	0	0	Credit Card/ATM Fraud		0		
Stalking	0	0	Impersonation		0	0	0
ŭ	•	,	Welfare Fraud	(	0	-	
Rape	0	0	Wire Fraud		0	0	1
Sodomy	0	0	Identity Theft Hacking/Computer Invasion		0 0		
Sexual Assault w/Object	0	0	Motor Vehicle Theft				
Fondling	0	0	Robbery		0 0	-	
Incest	0	0	Stolen Property Offenses		0	0	0
Statutory Rape	0	0	Pocket-picking	(	0	0	0
Kidnapping/Abduction	0	0	Purse-snatching		0	0	
Total	2	2	Shoplifting Theft From Building		0 0		
			Theft From Coin Machine				
Group B Arrests			Theft From Motor Vehicle		0	0	
Offense	Adult	Juvenile	Theft of Motor Vehicle Parts	(	0	0	0
Bad Checks	0	0	All Other Larceny	(	0	0	0
Curfew/Loitering/Vagrancy	0	0	Crimes Against Society				
Disorderly Conduct	0	0	Animal Cruelty	(	0	0	0
DUI	0	0	Drug/Narcotic Violations	(			
Family-Non Violent	0	0	Drug Equipment Violations				
Liquor Law Violations	1	0	Betting/Wagering Operating/Promoting Gambling				
Peeping Tom	0	0	Gambling Equipment Violations				1
Trespass	0	0	Sports Tampering			_	
All Other Offenses	0	0	Pornography/Obscene Material	C	0	0	0
Total Group B	1	0	Prostitution	C			0
Total Group B	'	U	Prostitution Assisting/Promoting				1
			Purchasing Prostitution			0	
			Weapon Law Violations Total Group A Offenses	5			
			Total Gloup A Oliciises	· ·	1	4	

## **Grand Forks County Sheriff's Office – 2017**

2017 Population Estimate		9,615		Offer	ises	Arrests	
Offense Overview			Group A Offenses	Reported	Cleared	Adult	Juvenile
Offense Total		451	Crimes Against Persons				
Number Cleared		224	Murder	0	0	0	0
Percent Cleared		49.67 %	Negligent Manslaughter	0	0	0	0
			Kidnapping/Abduction Rape	1 0	1	0	0
Group A Crimes per 100 population	,000	4,690.6	Sodomy Sexual Assault w/Object	0	0	1	0
Arrest Overview			Fondling Incest	6 0	2	2	0 0
Total Arrests		336	Statutory Rape	0	0	0	0
Adult Arrests		313	Aggravated Assault	7	3	3	0
Juvenile Arrests		23	Simple Assault Intimidation	58 19	34		1 0
Unknown Age		0	Stalking	19 16	11 0	7 0	0
- I I I I I I I I I I I I I I I I I I I			Commercial Sex Acts	0	0	1	0
Arrests per 100,000 popula	ation	3,494.5	Involuntary Servitude	0	0	0	0
			Crimes Against Property				
Average number offenses/	incident	1.32	Arson		2 0	0	0
Domestic Incident			Bribery			0	
Victims			Burglary	34	1 9	5	0
Offense	Reported	Cleared	Counterfeiting/Forgery	2			
Murder	0	0	Destruction/Damage/Vandalism	53		2	
Aggravated Assault	4	2	Embezzlement Extortion/Blackmail		1	0	0
Simple Assault	27	20	False Pretenses	- 2		3	
Intimidation		20	Credit Card/ATM Fraud	10			
	5	3	Impersonation	1	1 1	0	0
Stalking	5	0	Welfare Fraud	(	0	0	0
Rape	0	0	Wire Fraud	1	1 0	0	0
Sodomy	0	0	Identity Theft		0		
Sexual Assault w/Object	0	0	Hacking/Computer Invasion Motor Vehicle Theft	2	1 0 3 5	0	0
Fondling	3	2	Robbery	2		1	0
Incest	0	0	Stolen Property Offenses	10	10	4	0
Statutory Rape	0	0	Pocket-picking	(	0	0	0
Kidnapping/Abduction	0	0	Purse-snatching	(		0	0
Total	44	27	Shoplifting	(			1
			Theft From Building Theft From Coin Machine	20	) 2 L 0		0
Group B Arrests			Theft From Motor Vehicle	-	1 .	1	1
Offense	Adult	Juvenile	Theft of Motor Vehicle Parts	2	2 0	0	0
Bad Checks	0	0	All Other Larceny	51	l 12	8	0
Curfew/Loitering/Vagrancy	. О	0	Crimes Against Society				
Disorderly Conduct	8	0	Animal Cruelty	2		O	0
DUI	63	0	Drug/Narcotic Violations	57			
Family-Non Violent	0	5	Drug Equipment Violations	60			
Liquor Law Violations	20		Betting/Wagering Operating/Promoting Gambling	0 0			
Peeping Tom	0	0	Gambling Equipment Violations	0			
Trespass	8	0	Sports Tampering	0	1	-	-
All Other Offenses	75	_	Pornography/Obscene Material	2	1	1	0
Total Group B	174		Prostitution	0			
Total Group B	1/4	12	Prostitution Assisting/Promoting	0			
			Purchasing Prostitution	0		0	1
			Weapon Law Violations Total Group A Offenses	7 <b>451</b>		139	0 <b>11</b>
			Total Gloup A Oliciises	701	224	133	''

## **Grant County Sheriff's Office – 2017**

2017 Population Estimate 2,318			Offenses		Arre	ests	
Offense Overview			Group A Offenses	Reported	Cleared	Adult	Juvenile
Offense Total		27	Crimes Against Persons				
Number Cleared		12	Murder	0	0	0	0
Percent Cleared		44.44 %	Negligent Manslaughter	0	0	1	0
			Kidnapping/Abduction Rape	0 0	0	0	0
Group A Crimes per 100 population	,000	1,164.8	Sodomy Sexual Assault w/Object	0	0	1	0
Arrest Overview			Fondling Incest	2	1 0	1 0	0
Total Arrests		13	Statutory Rape	1	1	1	0
Adult Arrests		13	Aggravated Assault	2	2	2	0
Juvenile Arrests		0	Simple Assault	3	2	2	0
Unknown Age		0	Intimidation Stalking	0 0	0	0	0 0
Officiowit Ago		· ·	Commercial Sex Acts	0	0	1	0
Arrests per 100,000 popula	ation	560.8	Involuntary Servitude	0	0	1	0
			Crimes Against Property				
Average number offenses/	incident	1.00	Arson		1 1	1	0
Domestic Incident			Bribery		0	_	
Victims			Burglary		3 1	2	0
Offense	Reported	Cleared	Counterfeiting/Forgery	(	0	0	0
Murder	0	0	Destruction/Damage/Vandalism		5 1	0	1
	0		Embezzlement		0	0	1
Aggravated Assault	3	2 2	Extortion/Blackmail False Pretenses		0 1 0	_	0
Simple Assault	_	2	Credit Card/ATM Fraud		2 1	1	
Intimidation	0	0	Impersonation		0		
Stalking	0	0	Welfare Fraud	(	0	0	0
Rape	0	0	Wire Fraud	(	0	0	0
Sodomy	0	0	Identity Theft		0		1
Sexual Assault w/Object	0	0	Hacking/Computer Invasion  Motor Vehicle Theft		0 0		1
Fondling	1	0	Robbery				1
Incest	0	0	Stolen Property Offenses	(	0	0	0
Statutory Rape	1	1	Pocket-picking	(	0	0	0
Kidnapping/Abduction	0	0	Purse-snatching	(	0	0	0
Total	7	5	Shoplifting		0		
			Theft From Building Theft From Coin Machine		0 0		
Group B Arrests			Theft From Motor Vehicle		0 0		1
Offense	Adult	Juvenile	Theft of Motor Vehicle Parts		0		l I
Bad Checks	0	0	All Other Larceny	!	5 0	0	0
Curfew/Loitering/Vagrancy	. 0	0	Crimes Against Society				
Disorderly Conduct	0	0	Animal Cruelty	C	0	0	0
DUI	0	0	Drug/Narcotic Violations	2	2	2	0
Family-Non Violent	1	0	Drug Equipment Violations	O		0	
Liquor Law Violations	0	0	Betting/Wagering	0			
Peeping Tom	0	0	Operating/Promoting Gambling Gambling Equipment Violations	0		0	1
Trespass	0	0	Sports Tampering			-	1
All Other Offenses		0	Pornography/Obscene Material	0		0	1
	0		Prostitution	O		0	0
Total Group B	1	0	Prostitution Assisting/Promoting	C		0	0
			Purchasing Prostitution	0		0	
			Weapon Law Violations	27			
			Total Group A Offenses	27	12	12	0

# <u>Griggs County Sheriff's Office – 2017</u>

2017 Population Estimat	е	2,202		Offer	ses	Arre	ests
Offense Overview			Group A Offenses	Reported	Cleared	Adult	Juvenile
Offense Total		17	Crimes Against Persons				
Number Cleared		10	Murder	0	0	0	0
Percent Cleared		58.82 %	Negligent Manslaughter	0	0	0	0
Percent Cleared		30.02 %	Kidnapping/Abduction	1	1	0 0	0
Group A Crimes per 100 population	,000	772.0	Rape Sodomy	1 0	0	0	0
Arrest Overview			Sexual Assault w/Object Fondling	0 0	0	0 0	0 0
Total America		40	Incest	0	0	0	0
Total Arrests			Statutory Rape Aggravated Assault	0 0	0	0 0	0
Adult Arrests		16	Simple Assault	4	3	3	0
Juvenile Arrests		0	Intimidation	0	0	0	0
Unknown Age		0	Stalking	0	0	0	0
			Commercial Sex Acts	0	0	0	0
Arrests per 100,000 popul	ation	726.6	Involuntary Servitude	0	0	0	0
Average number offenses	/incident	1.21	Crimes Against Property				
Average number offenses	incident	1.21	Arson	(	0	0	0
Domestic Incident			Bribery	(	0	0	0
Victims			Burglary		L 0	0	
Offense	Reported	Cleared	Counterfeiting/Forgery	(		0	-
Murder	0	0	Destruction/Damage/Vandalism Embezzlement			0	
Aggravated Assault	0	0	Extortion/Blackmail			0	
Simple Assault	4	3	False Pretenses			0	0
Intimidation	0	0	Credit Card/ATM Fraud	1	ι ο	0	0
Stalking	0	0	Impersonation	(		0	
Rape	1	0	Welfare Fraud		0	0	
Sodomy	0	0	Wire Fraud Identity Theft	(		0	
Sexual Assault w/Object	0	0	Hacking/Computer Invasion			0	
Fondling	0	0	Motor Vehicle Theft		3 2	2	
	0	0	Robbery		0	0	0
Incest	_		Stolen Property Offenses	(	0	0	0
Statutory Rape	0	0	Pocket-picking			0	
Kidnapping/Abduction	1	1	Purse-snatching	(	1	0	0
Total	6	4	Shoplifting Theft From Building	(	0 0	0	0
			Theft From Coin Machine				0
Group B Arrests			Theft From Motor Vehicle	1		0	
Offense	Adult	Juvenile	Theft of Motor Vehicle Parts	(	0	0	0
Bad Checks	0	0	All Other Larceny		l 1	0	0
Curfew/Loitering/Vagrancy	, 0	0	Crimes Against Society				
Disorderly Conduct	0	0	Animal Cruelty	2	1	1	0
DUI	7	0	Drug/Narcotic Violations	1	1	1	
Family-Non Violent	0	0	Drug Equipment Violations	1	1	0	
Liquor Law Violations	1	0	Betting/Wagering Operating/Promoting Gambling	0		0	
Peeping Tom	0	0	Gambling Equipment Violations	0		0	
Trespass	0	0	Sports Tampering	0		0	
All Other Offenses	1	0	Pornography/Obscene Material	0	0	0	0
Total Group B	9	0	Prostitution	0	0	0	0
Total Group B	9	U	Prostitution Assisting/Promoting	0		0	
			Purchasing Prostitution	0		0	_
			Weapon Law Violations Total Group A Offenses	17		<b>7</b>	
			Total Group A Offenses	17	10	′	U

## <u>Hettinger County Sheriff's Office – 2017</u>

2017 Population Estimat	е	2,592		Offen	ses	Arre	ests
Offense Overview			Group A Offenses	Reported	Cleared	Adult	Juvenile
Offense Total		84	Crimes Against Persons				
Number Cleared		26	Murder	0	0	0	0
Percent Cleared		30.95 %	Negligent Manslaughter	0	0	0 0	0 0
			Kidnapping/Abduction Rape	0	0	0	0
Group A Crimes per 100 population	,000	3,240.7	Sodomy	0	0	0	0
population			Sexual Assault w/Object	0	0	0	0
Arrest Overview			Fondling	4 0	0	0	0
Total Arrests		24	Incest Statutory Rape	0	0	0 0	0 0
Adult Arrests		23	Aggravated Assault	4	2	2	0
Juvenile Arrests		1	Simple Assault	7	4	3	0
		•	Intimidation	7	2	2	0
Unknown Age		0	Stalking	2	0	0	0
Arrests per 100,000 popul	ation	925.9	Commercial Sex Acts Involuntary Servitude	0	0	0 0	0 0
, , , , ,			Crimes Against Property	, and the second			J
Average number offenses	incident/	1.22	Arson		0	0	0
Demonstrative desirations			Bribery		0 0	0	
Domestic Incident Victims			Burglary	3		1	
Offense	Reported	Cleared	Counterfeiting/Forgery	(	0	0	0
Murder	0	0	Destruction/Damage/Vandalism	24		1	-
Aggravated Assault	2	1	Embezzlement Extortion/Blackmail		0 0	0	
Simple Assault	5	4	False Pretenses		0 0	0	
Intimidation	2	1	Credit Card/ATM Fraud		2 0	0	
Stalking	4	0	Impersonation	(	0	0	0
-	0	Ĭ	Welfare Fraud	(	0	0	
Rape	Ĭ	0	Wire Fraud		0	0	
Sodomy	0	0	Identity Theft Hacking/Computer Invasion	`	0 0	0	
Sexual Assault w/Object	0	0	Motor Vehicle Theft	ì		0	
Fondling	2 0	0	Robbery	(	0	0	0
Incest	_	Ĭ	Stolen Property Offenses	(	0	0	
Statutory Rape	0	0	Pocket-picking	(	0	0	
Kidnapping/Abduction	0	0	Purse-snatching Shoplifting		0 0	0	
Total	12	6	Theft From Building		5 0	0	0
Craum B Arrento			Theft From Coin Machine		0	0	0
Group B Arrests			Theft From Motor Vehicle	:	1 0	0	0
Offense	Adult	Juvenile	Theft of Motor Vehicle Parts		0	0	
Bad Checks	0	0	All Other Larceny Crimes Against Society		7 2	2	0
Curfew/Loitering/Vagrancy	0	0					
Disorderly Conduct	2	0	Animal Cruelty	1	1	0	
DUI	3	0	Drug/Narcotic Violations Drug Equipment Violations	8		4	
Family-Non Violent	0	0	Betting/Wagering	0		0	
Liquor Law Violations	0	0	Operating/Promoting Gambling	0		0	0
Peeping Tom	0	0	Gambling Equipment Violations	0		0	
Trespass	0	0	Sports Tampering	0		0	
All Other Offenses	2	1	Pornography/Obscene Material Prostitution	0		0	1
Total Group B	7	1	Prostitution Assisting/Promoting	0		0	
			Purchasing Prostitution	0		0	
			Weapon Law Violations	2	2	1	_
			Total Group A Offenses	84	26	16	0

## <u>Kidder County Sheriff's Office – 2017</u>

2017 Population Estimate	9	1,645		Offer	ses	Arre	ests
Offense Overview			Group A Offenses	Reported	Cleared	Adult	Juvenile
Offense Total		19	Crimes Against Persons				
Number Cleared		6	Murder	0	0	0	0
Percent Cleared		31.58 %	Negligent Manslaughter	0	0	0	0
reiceill Glealeu			Kidnapping/Abduction Rape	0	0	0	0
Group A Crimes per 100 population	,000	1,155.0	Sodomy	0	0	0	0
population			Sexual Assault w/Object	0	0	0	0
Arrest Overview			Fondling 	0	0	0	0
Total Arrests		9	Incest Statutory Rape	0	0	0 0	0
Adult Arrests		9	Aggravated Assault	0	0	0	0
Juvenile Arrests		0	Simple Assault	0	0	0	0
			Intimidation	2	1	0	0
Unknown Age		0	Stalking Commercial Sex Acts	0	0	0	0
Arrests per 100,000 popula	ation	547.1	Involuntary Servitude	0	0	0 0	0
			Crimes Against Property	J	<u> </u>	J	
Average number offenses/	incident	1.12	Arson		0	O	0
Domestic Incident			Bribery		0		
Victims			Burglary		0	O	0
Offense	Reported	Cleared	Counterfeiting/Forgery	(		0	
Murder	0	0	Destruction/Damage/Vandalism Embezzlement	:		0	
Aggravated Assault	0		Extortion/Blackmail		0 0		
Simple Assault	0		False Pretenses		0	0	
Intimidation	1	1	Credit Card/ATM Fraud	(		O	_
Stalking	0	0	Impersonation			0	
Rape	0	0	Welfare Fraud Wire Fraud	(	0 0	0	1
Sodomy	0	0	Identity Theft			0	
Sexual Assault w/Object	0	0	Hacking/Computer Invasion	(	0	O	0
Fondling	0	0	Motor Vehicle Theft			2	0
Incest	0	0	Robbery Stolen Property Offenses		0	0	0
Statutory Rape	0	0	Pocket-picking			0	
Kidnapping/Abduction	0	0	Purse-snatching	(	0	O	0
Total	1	1	Shoplifting	(	1	0	1
			Theft From Building Theft From Coin Machine		0 0	0	
Group B Arrests			Theft From Motor Vehicle		0	0	
Offense	Adult	Juvenile	Theft of Motor Vehicle Parts	(	0	O	0
Bad Checks	0	0	All Other Larceny		0	0	0
Curfew/Loitering/Vagrancy	0	0	Crimes Against Society				
Disorderly Conduct	0	0	Animal Cruelty	C		0	
DUI	0	0	Drug/Narcotic Violations	1		1	. 0
Family-Non Violent	0	0	Drug Equipment Violations Betting/Wagering	1	1 0	0	. 0
Liquor Law Violations	0	0	Operating/Promoting Gambling			0	
Peeping Tom	0	0	Gambling Equipment Violations	С		O	
Trespass	2	0	Sports Tampering	C		0	0
All Other Offenses	2	0	Pornography/Obscene Material Prostitution		1	0	1
Total Group B	4	0	Prostitution Assisting/Promoting			0	
			Purchasing Prostitution	C	0	O	0
			Weapon Law Violations	0		0	
			Total Group A Offenses	19	6	5	0

## <u>LaMoure County Sheriff's Office – 2017</u>

2017 Population Estimate	е	2,756		Offer	ises	Arre	ests
Offense Overview			Group A Offenses	Reported	Cleared	Adult	Juvenile
Offense Total		29	Crimes Against Persons				
Number Cleared		10	Murder	0	0	0	0
Percent Cleared		34.48 %	Negligent Manslaughter	0	0	1	0
			Kidnapping/Abduction Rape	0 0	0	0	0
Group A Crimes per 100 population	,000	1,052.2	Sodomy Sexual Assault w/Object	0	0	1	0
Arrest Overview			Fondling Incest	2	0		0 0
Total Arrests		13	Statutory Rape	1	0	0	0
Adult Arrests		13	Aggravated Assault	2	2	2	0
Juvenile Arrests		0	Simple Assault	7	3	1	0
Unknown Age		0	Intimidation Stalking	2 0	0	0	0 0
G		· ·	Commercial Sex Acts	0	0	1	0
Arrests per 100,000 popula	ation	471.7	Involuntary Servitude	0	0	1	0
			Crimes Against Property				
Average number offenses/	incident	1.21	Arson		0	0	0
Domestic Incident			Bribery				1
Victims			Burglary	:	2 0	0	0
Offense	Reported	Cleared	Counterfeiting/Forgery	(	0	0	0
Murder	0	0	Destruction/Damage/Vandalism		0		1
	0		Embezzlement	(		0	1
Aggravated Assault	4	2 2	Extortion/Blackmail False Pretenses	(	0 0	_	1
Simple Assault	4	2	Credit Card/ATM Fraud		0 0		1
Intimidation	1	0	Impersonation		0		
Stalking	0	0	Welfare Fraud	(	0	0	0
Rape	0	0	Wire Fraud	(	1	0	1
Sodomy	0	0	Identity Theft		2 2	1	
Sexual Assault w/Object	0	0	Hacking/Computer Invasion  Motor Vehicle Theft		0 0		
Fondling	0	0	Robbery				-
Incest	0	0	Stolen Property Offenses	3	3	3	0
Statutory Rape	1	0	Pocket-picking	(	0	0	0
Kidnapping/Abduction	0	0	Purse-snatching	(	0	0	1
Total	8	4	Shoplifting		1		
			Theft From Building Theft From Coin Machine		0 0		
Group B Arrests			Theft From Motor Vehicle		0 0		
Offense	Adult	Juvenile	Theft of Motor Vehicle Parts		1 0		
Bad Checks	0	0	All Other Larceny	:	1 0	0	0
Curfew/Loitering/Vagrancy	0	0	Crimes Against Society				
Disorderly Conduct	0	0	Animal Cruelty	0	0	0	0
DUI	3	n	Drug/Narcotic Violations	O	0	0	0
Family-Non Violent	0	0	Drug Equipment Violations	0		0	
Liquor Law Violations	3	0	Betting/Wagering	0		0	1
Peeping Tom	0	0	Operating/Promoting Gambling Gambling Equipment Violations	0		0	1
Trespass	0	0	Sports Tampering				1
All Other Offenses	0	0	Pornography/Obscene Material	1		0	
			Prostitution	C	0	0	0
Total Group B	6	U	Prostitution Assisting/Promoting	O		0	
			Purchasing Prostitution	0		0	1
			Weapon Law Violations	29			
			Total Group A Offenses	29	10	<b>'</b>	0

## **Logan County Sheriff's Office – 2017**

2017 Population Estimate	•	1,100		Offer	ses	Arre	ests
Offense Overview			Group A Offenses	Reported	Cleared	Adult	Juvenile
Offense Total		40	Crimes Against Persons				
Number Cleared		17	Murder	0	0	0	0
Percent Cleared		42.50 %	Negligent Manslaughter	0	0	0	0
i ercent Oleared			Kidnapping/Abduction Rape	0 0	0	0 0	0 0
Group A Crimes per 100 population	,000	3,636.4	Sodomy	0	0	0	0
population			Sexual Assault w/Object	0	0	0	0
Arrest Overview			Fondling	0	0	0	0
Total Arrests		32	Incest Statutory Rape	0 0	0	0 0	0 0
Adult Arrests		30		1	0	0	0
			Simple Assault	3	1	1	0
Juvenile Arrests		2	Intimidation	4	0	0	0
Unknown Age		0	Stalking	2	0	0	0
Arrests per 100,000 popula	ation	2,909.1	Commercial Sex Acts	0 0	0	0 0	0
Airests per 100,000 popul	111011	2,303.1	Involuntary Servitude Crimes Against Property	U	0	U	U
Average number offenses/	incident	1.33				0	
			Arson Bribery	(	0 0	0	1
Domestic Incident Victims			Burglary			0	
Offense	Reported	Cleared	Counterfeiting/Forgery	(	0	0	0
	·		Destruction/Damage/Vandalism	(	1 -	1	1
Murder	0	0	Embezzlement	(		0	1
Aggravated Assault	1	0 1	Extortion/Blackmail False Pretenses	(		0 1	
Simple Assault	2	·	Credit Card/ATM Fraud			0	1
Intimidation	0	0	Impersonation	(		0	0
Stalking	0	0	Welfare Fraud	(	0	0	0
Rape	0	0	Wire Fraud		0	0	1
Sodomy	0		Identity Theft Hacking/Computer Invasion	(		0	1
Sexual Assault w/Object	0	0 0	Motor Vehicle Theft			0	
Fondling	0	Ĭ	Robbery			0	-
Incest	0	0	Stolen Property Offenses		1	1	0
Statutory Rape	0	0	Pocket-picking	(		0	
Kidnapping/Abduction	0	0	Purse-snatching Shoplifting	(	0	0	0
Total	3	1	Theft From Building		2 0	0	1
Craum B Arrecto			Theft From Coin Machine		0		
Group B Arrests			Theft From Motor Vehicle	(	0	0	0
Offense	Adult	Juvenile	Theft of Motor Vehicle Parts	(		0	
Bad Checks	0	0	All Other Larceny Crimes Against Society	2	2 1	2	0
Curfew/Loitering/Vagrancy		0			_	_	_
Disorderly Conduct	6	0	Animal Cruelty Drug/Narcotic Violations	0		0	
DUI	3	0	Drug Equipment Violations	6	4	3	0
Family-Non Violent	2	0	Betting/Wagering	0	0	0	
Liquor Law Violations	0	0	Operating/Promoting Gambling	0	0	0	0
Peeping Tom	0	0	Gambling Equipment Violations	0		0	
Trespass	0	0	Sports Tampering	0	0	0	
All Other Offenses	5	1	Pornography/Obscene Material Prostitution	0	0	0	_
Total Group B	16	1	Prostitution Assisting/Promoting	0	0	0	_
			Purchasing Prostitution	0	0	0	0
			Weapon Law Violations	2	2	2	
			Total Group A Offenses	40	17	14	1

## McHenry County Sheriff's Office - 2017

2017 Population Estimate	•	5,918		Offer	ises	Arre	ests
Offense Overview			Group A Offenses	Reported	Cleared	Adult	Juvenile
Offense Total		180	Crimes Against Persons				
Number Cleared		36	Murder	0	0	0	0
Percent Cleared		20.00 %	Negligent Manslaughter	0	0	1	0
			Kidnapping/Abduction Rape	0 0	0	0	0
Group A Crimes per 100 population	,000	3,041.6	Sodomy Sexual Assault w/Object	0	0	1	0
Arrest Overview			Fondling Incest	0	0		0
Total Arrests		51	Statutory Rape	0	0	0	0
Adult Arrests		48	Aggravated Assault	1	0	1	0
Juvenile Arrests		3	Simple Assault	16	5	5	0
Unknown Age		0	Intimidation Stalking	0 2	0	0	0 0
Chillio Will 7 lgo		Ŭ	Commercial Sex Acts	0	0	1	0
Arrests per 100,000 popula	ation	861.8	Involuntary Servitude	0	0	1	0
			Crimes Against Property				
Average number offenses/	incident	1.14	Arson		0 0	0	0
Domestic Incident			Bribery	(	0	0	0
Victims			Burglary	23	3 4	4	0
Offense	Reported	Cleared	Counterfeiting/Forgery		5 1	0	1
Murder	0	0	Destruction/Damage/Vandalism Embezzlement	18	3 1	1 0	0
Aggravated Assault	0	0	Extortion/Blackmail			0	0
Simple Assault	8	5	False Pretenses		3 2	_	
Intimidation	0	0	Credit Card/ATM Fraud	(	0	0	0
Stalking	1	0	Impersonation		1		0
Rape	0	0	Welfare Fraud		0		0
Sodomy	0	0	Wire Fraud Identity Theft		2 0 1 0	0	0
Sexual Assault w/Object	0	0	Hacking/Computer Invasion		1 0		
Fondling	0	0	Motor Vehicle Theft	13			0
Incest	0	0	Robbery	(	0	0	0
Statutory Rape	0	0	Stolen Property Offenses	13		3	0
Kidnapping/Abduction	0	0	Pocket-picking Purse-snatching	(		0	0 0
Total	9	5	Shoplifting		0 0		
Total	9	3	Theft From Building		0		1
Group B Arrests			Theft From Coin Machine	(	0	0	0
	A alask	1	Theft From Motor Vehicle	3			
Offense	Adult	Juvenile	Theft of Motor Vehicle Parts All Other Larceny	1			
Bad Checks	0	0	Crimes Against Society	47	7 0	0	U
Curfew/Loitering/Vagrancy		0					
Disorderly Conduct	1	0	Animal Cruelty Drug/Narcotic Violations	9			
DUI	15	0	Drug Equipment Violations	16		6	
Family-Non Violent	0	0	Betting/Wagering	0			
Liquor Law Violations	1	1	Operating/Promoting Gambling	0	0	0	0
Peeping Tom	0	0	Gambling Equipment Violations	0		-	-
Trespass	0	0	Sports Tampering	0			
All Other Offenses	3	1	Pornography/Obscene Material Prostitution	0			
Total Group B	20	2	Prostitution Assisting/Promoting	0			
			Purchasing Prostitution	0		0	1
			Weapon Law Violations	4		3	
			Total Group A Offenses	180	36	28	1

## McIntosh County Sheriff's Office – 2017

2017 Population Estimate	)	1,626		Offen	ses	Arre	ests
Offense Overview			Group A Offenses	Reported	Cleared	Adult	Juvenile
Offense Total		9	Crimes Against Persons				
Number Cleared		3	Murder	0	0	0	0
Percent Cleared		33.33 %	Negligent Manslaughter	0	0	0	0
			Kidnapping/Abduction Rape	0 0	0	0	0
Group A Crimes per 100 population	,000	553.5	Sodomy	0	0	1	0
population			Sexual Assault w/Object	0	0	-	0
Arrest Overview			Fondling	0	0	0	0
Total Arrests		20	Incest Statutory Rape	0 0	0	1 0	0
Adult Arrests		19	Aggravated Assault	0	0	1	0
Juvenile Arrests		1	Simple Assault	0	0	-	0
Unknown Age		0	Intimidation	0	0	0	0
Olikilowii Age		U	Stalking Commercial Sex Acts	0 0	0	0	0
Arrests per 100,000 popula	ation	1,230.0	Involuntary Servitude	0	0	1	0
			Crimes Against Property				
Average number offenses/	ncident	1.50	Arson	(	0	0	0
Domestic Incident			Bribery	(	0	0	0
Victims			Burglary	3			
Offense	Reported	Cleared	Counterfeiting/Forgery Destruction/Damage/Vandalism	1			
Murder	0	0	Embezzlement				_
Aggravated Assault	0	0	Extortion/Blackmail	(	0	0	0
Simple Assault	0	0	False Pretenses	(			
Intimidation	0	0	Credit Card/ATM Fraud	(			_
Stalking	0	0	Impersonation Welfare Fraud	(			_
Rape	0	0	Wire Fraud	1	1		_
Sodomy	0	0	Identity Theft	(	0	0	0
Sexual Assault w/Object	0	0	Hacking/Computer Invasion	(			
Fondling	0	0	Motor Vehicle Theft Robbery	(			
Incest	0	0	Stolen Property Offenses		1		
Statutory Rape	0	0	Pocket-picking	(	0	0	0
Kidnapping/Abduction	0	0	Purse-snatching	(	T T	0	
Total	0	0	Shoplifting Theft From Building	(	1		
			Theft From Coin Machine				
Group B Arrests			Theft From Motor Vehicle	(	0	0	0
Offense	Adult	Juvenile	Theft of Motor Vehicle Parts	(			
Bad Checks	0	0	All Other Larceny	1	. 0	0	0
Curfew/Loitering/Vagrancy	0	0	Crimes Against Society				
Disorderly Conduct	0	0	Animal Cruelty	0		0	
DUI	6	0	Drug/Narcotic Violations Drug Equipment Violations	0	0		0
Family-Non Violent	0	0	Betting/Wagering	0			
Liquor Law Violations	8	1	Operating/Promoting Gambling	0	0	0	0
Peeping Tom	0	0	Gambling Equipment Violations	0			
Trespass	0	0	Sports Tampering Pornography/Obscene Material	0	1		
All Other Offenses	0	0	Prostitution		1		
Total Group B	14	1	Prostitution Assisting/Promoting	0			
			Purchasing Prostitution	0		0	_
			Weapon Law Violations	9			
			Total Group A Offenses	9	3	э	0

## McKenzie County Sheriff's Office - 2017

2017 Population Estimat	е	5,644		Offer	ises	Arre	ests
Offense Overview			Group A Offenses	Reported	Cleared	Adult	Juvenile
Offense Total		495	Crimes Against Persons				
Number Cleared		238	Murder	1	1	0	0
Percent Cleared		48.08 %	Negligent Manslaughter	0	0	0	0
i ercent Oleareu			Kidnapping/Abduction Rape	4 1	4	3 0	0 0
Group A Crimes per 100 population	,000	8,770.4	Sodomy	1	0	0	0
population			Sexual Assault w/Object	0	0	0	0
Arrest Overview			Fondling Incest	4 0	2	0 0	0 0
Total Arrests		412	Statutory Rape	0	0	0	0
Adult Arrests		406	Aggravated Assault	16	10	6	1
Juvenile Arrests		6	Simple Assault	64	41	33	1
Unknown Age		0	Intimidation	19 2	11 0	4 0	1 0
Offiction Age		O	Stalking Commercial Sex Acts	0	0	0	0
Arrests per 100,000 popul	ation	7,299.8.7	Involuntary Servitude	0	0	0	0
			Crimes Against Property				
Average number offenses	/incident	1.23	Arson		1 0	0	0
Domestic Incident			Bribery		0	0	
Victims			Burglary	2:	1 3	3	0
Offense	Reported	Cleared	Counterfeiting/Forgery		3 1	1	0
Murder	. 0	0	Destruction/Damage/Vandalism	4		5	0
Aggravated Assault	9	6	Embezzlement Extortion/Blackmail		0 0	0	
Simple Assault	45		False Pretenses	10		1	0
Intimidation	4	2	Credit Card/ATM Fraud		1 1	1	0
Stalking	1	0	Impersonation		3 2	2	0
Rape	0	0	Welfare Fraud		0	0	
Sodomy	0	0	Wire Fraud		0	0	
Sexual Assault w/Object	0	0	Identity Theft Hacking/Computer Invasion		0 0	0	0
Fondling	2	2	Motor Vehicle Theft	20		1	0
Incest	0	0	Robbery	(	0	0	0
	Ĭ	ĭ	Stolen Property Offenses	:	3 2	1	0
Statutory Rape Kidnapping/Abduction	0	0	Pocket-picking		0	0	0
	4	4	Purse-snatching Shoplifting		0 0	0	0
Total	65	47	Theft From Building		7 0	0	
Cuarra D. Arranda			Theft From Coin Machine	(	0	0	
Group B Arrests			Theft From Motor Vehicle	1:	1 0	0	0
Offense	Adult	Juvenile	Theft of Motor Vehicle Parts		1 0	0	
Bad Checks	0	0	All Other Larceny	78	3 7	4	0
Curfew/Loitering/Vagrancy	, O	0	Crimes Against Society				
Disorderly Conduct	15	0	Animal Cruelty	0			
DUI	164	1	Drug/Narcotic Violations Drug Equipment Violations	76 81		68 39	
Family-Non Violent	0	0	Betting/Wagering	0		0	
Liquor Law Violations	16	1	Operating/Promoting Gambling	0		C	
Peeping Tom	1	0	Gambling Equipment Violations	0		C	
Trespass	6	0	Sports Tampering	0		C	
All Other Offenses	28	0	Pornography/Obscene Material Prostitution	1		1 1	. 0
Total Group B	230	2	Prostitution Prostitution Assisting/Promoting	2		0	
			Purchasing Prostitution	0			
			Weapon Law Violations	5		2	0
			Total Group A Offenses	495	238	176	4

## McLean County Sheriff's Office – 2017

2017 Population Estimate		9,621		Offer	ses	Arre	ests
Offense Overview			Group A Offenses	Reported	Cleared	Adult	Juvenile
Offense Total		454	Crimes Against Persons				
Number Cleared		246	Murder	0	0		0
Percent Cleared		54.19 %	Negligent Manslaughter	0	0	_	0
			Kidnapping/Abduction Rape	0 1	0	0	0
Group A Crimes per 100,0 population	000	4,718.8	Sodomy	0	0		0
			Sexual Assault w/Object	1	0		0
Arrest Overview			Fondling Incest	7 0	0	0 0	0
Total Arrests		316		0	0		0
Adult Arrests		286	Aggravated Assault	4	3		0
Juvenile Arrests		30	Simple Assault Intimidation	28 5	13 2		3
Unknown Age		0	Stalking	14	1	0	1
· ·			Commercial Sex Acts	0	0		0
Arrests per 100,000 populat	ion	3,284.5	Involuntary Servitude	0	0	0	0
Average number offenses/ir	ocidont	1.28	Crimes Against Property				
Average number offenses/if	iciu <del>e</del> nt	1.∠8	Arson			0	0
Domestic Incident			Bribery		0		_
Victims			Burglary	18			1
Offense F	Reported	Cleared	Counterfeiting/Forgery Destruction/Damage/Vandalism	46	1 1 5 5		0
Murder	0	0	Embezzlement		0		
Aggravated Assault	3	2	Extortion/Blackmail	(	0	0	0
Simple Assault	16	11	False Pretenses		7 4	1	_
Intimidation	2	2	Credit Card/ATM Fraud Impersonation		5 0 L 0		
Stalking	2	0	Welfare Fraud		0 0		
Rape	1	0	Wire Fraud	3	3 0	0	0
Sodomy	0	0	Identity Theft		1 0		
Sexual Assault w/Object	0	0	Hacking/Computer Invasion		0		
Fondling	1	0	Motor Vehicle Theft Robbery	1:	0 0		0
Incest	0	0	Stolen Property Offenses		6		
Statutory Rape	0	0	Pocket-picking	(	0	0	0
Kidnapping/Abduction	0	0	Purse-snatching		0		0
Total	25	15	Shoplifting		2 2		1
_			Theft From Building Theft From Coin Machine	12	0 0		
Group B Arrests			Theft From Motor Vehicle		2 0		
Offense	Adult	Juvenile	Theft of Motor Vehicle Parts		ı o	0	0
Bad Checks	0	0	All Other Larceny	59	9	6	3
Curfew/Loitering/Vagrancy	0	0	Crimes Against Society				
Disorderly Conduct	15	1	Animal Cruelty	0			
DUI	54	0	Drug/Narcotic Violations	90			
Family-Non Violent	6	1	Drug Equipment Violations Betting/Wagering	110			
Liquor Law Violations	18	11	Operating/Promoting Gambling	0			
Peeping Tom	0	0	Gambling Equipment Violations	0			
Trespass	1	0	Sports Tampering	0			
All Other Offenses	27	1	Pornography/Obscene Material Prostitution	0			0
Total Group B	121	14	Prostitution Prostitution Assisting/Promoting	0			
			Purchasing Prostitution	0	0		_
			Weapon Law Violations	11	10		0
			Total Group A Offenses	454	246	165	16

#### <u>Mercer County Sheriff's Office – 2017</u>

2017 Population Estimat	e	2,686		Offer	ises	Arre	ests
Offense Overview			Group A Offenses	Reported	Cleared	Adult	Juvenile
Offense Total		134	Crimes Against Persons				
Number Cleared		63	Murder	0	0	0	0
Percent Cleared		47.01 %	Negligent Manslaughter	0	0	1	0
			Kidnapping/Abduction Rape	0 0	0	0	0
Group A Crimes per 100 population	,000	4,988.8	Sodomy Sexual Assault w/Object	0	0	1	0
Arrest Overview			Fondling Incest	2	0		0
Total Arrests		136	Statutory Rape	0	0	0	0
Adult Arrests		132	Aggravated Assault	4	4	4	0
Juvenile Arrests		4	Simple Assault	11	4	3	0
Unknown Age		0	Intimidation Stalking	1 5	0	0	0 0
o		· ·	Commercial Sex Acts	0	0	0	0
Arrests per 100,000 popula	ation	5,063.3	Involuntary Servitude	0	0	1	0
			Crimes Against Property				
Average number offenses/	incident	1.30	Arson		0 0	0	0
Domestic Incident			Bribery		0 0	0	
Victims			Burglary	4	1 1	3	0
Offense	Reported	Cleared	Counterfeiting/Forgery		5 2	0	0
Murder	0	0	Destruction/Damage/Vandalism	12			0
	1	1	Embezzlement		0	0	0
Aggravated Assault		3	Extortion/Blackmail False Pretenses	(	0 2 1	1	0
Simple Assault	5	3	Credit Card/ATM Fraud		0 0		
Intimidation	0	0	Impersonation		0		0
Stalking	1	0	Welfare Fraud	(	0	0	0
Rape	0	0	Wire Fraud	(	1	0	0
Sodomy	0	0	Identity Theft	1	0		1
Sexual Assault w/Object	0	0	Hacking/Computer Invasion Motor Vehicle Theft		0 0	0	0
Fondling	1	0	Robbery		1 0		0
Incest	0	0	Stolen Property Offenses	:	1 1	1	0
Statutory Rape	0	0	Pocket-picking	(	0	0	0
Kidnapping/Abduction	0	0	Purse-snatching	(	0	0	0
Total	8	4	Shoplifting		0		
			Theft From Building Theft From Coin Machine		0 0		
Group B Arrests			Theft From Motor Vehicle		5 0	_	1
Offense	Adult	Juvenile	Theft of Motor Vehicle Parts		0		
Bad Checks	19	0	All Other Larceny	19	5	3	0
Curfew/Loitering/Vagrancy		0	Crimes Against Society				
Disorderly Conduct	0	0	Animal Cruelty	1	0	0	0
DUI	18	n	Drug/Narcotic Violations	21			
Family-Non Violent	1	n	Drug Equipment Violations	26			
Liquor Law Violations	40	1	Betting/Wagering	0			
Peeping Tom	0	0	Operating/Promoting Gambling Gambling Equipment Violations	0			
Trespass	0	0	Sports Tampering	0		-	1 1
All Other Offenses	3	0	Pornography/Obscene Material	0			
		4	Prostitution	0	0	0	0
Total Group B	81	1	Prostitution Assisting/Promoting	0			
			Purchasing Prostitution	0		-	
			Weapon Law Violations	134			
			Total Group A Offenses	134	03	อา	3

#### <u>Morton County Sheriff's Office – 2017</u>

Sodomy	2017 Population Estimat	е	8,261		Offer	ises	Arre	ests
Murder   Clared   115   Number Cleared   125   Number Cleared   28.75   Number Cleared   28.75   Number Cleared   28.75   Negligent Manslaughter   0	Offense Overview			Group A Offenses	Reported	Cleared	Adult	Juvenile
Number Cleared	Offense Total		393	Crimes Against Persons				
Percent Cleared	Number Cleared		113				-	_
Group A Crimes per 100,000			_	1			_	
Sodomy   O   O   O   O   O   O   O   O   O	i ercent oleared		20.75 /6		_			
Arrest Overview  Total Arrests		,000	4,757.3	•				
Total Arrests	population			Sexual Assault w/Object	0	0	0	0
Total Arrests   343   Agarvated Assault   4   1   1   0   0   0   0   0   0   0   0	Arrest Overview							_
Adult Arrests	Total Arrests		357					
Juvenile Arrests								
Unknown Age				==				
Arrests per 100,000 population				Intimidation	11	2	0	0
Arrests per 100,000 population	Unknown Age		0					
Average number offenses/incident	Arrests per 100 000 popul	ation	4 321 5					
Arron     3   0   0   0   0	Airests per 100,000 popul	ation	4,021.0		U	U	U	U
Domestic Incident Victims   Siribery   Sir	Average number offenses/	incident	1.19					
Surglary   23								
Offense				'				-
Destruction		Danamad	Classad	<u> </u>				
Aggravated Assault 2 1 1   Simple Assault 8   4   False Pretenses 8   3   3   3   0   0   0   0   0   0   0					6!	5 5	O	0
Simple Assault		_	0		(			-
Intimidation			1	· ·				
Impersonation	,	_	4					
Stalking		5	1	· ·				-
Sodomy	-	7	0		(	0	0	0
Sexual Assault w/Object         0         0         Hacking/Computer Invasion         1         0         0         0           Fondling         4         1         Motor Vehicle Theft         14         1         0         0           Incest         0         0         0         0         0         0         0           Statutory Rape         0	Rape	5	1	Wire Fraud	4	4 0	0	0
Motor Vehicle Theft	,	0	0	•				
Robbery   Stolen Property Offenses   9   6   7   0   0   0   0   0   0   0   0   0	-	0	0					
Statutory Rape	Fondling	4	1					-
Note	Incest	0	0	*				
Shoplifting   0   0   0   0   0   0   0   0   0	Statutory Rape	0	0	Pocket-picking	(	0	O	0
Theft From Building	Kidnapping/Abduction	1	1		(			
Theft From Coin Machine	Total	32	9				Ĭ	1
Group B Arrests         Adult Juvenile         Theft From Motor Vehicle         8         0         0         0           Bad Checks         0				_				
All Other Larceny   57   1   1   0	Group B Arrests							
Crimes Against Society   Conduct   3	Offense	Adult	Juvenile	Theft of Motor Vehicle Parts	(	0	0	0
Disorderly Conduct 3 2 DUI 35 0 Drug/Narcotic Violations 45 42 39 0 Drug/Narcotic Violations 37 33 9 0 Drug Equipment Violations 37 0 0 0 0 0 Drug/Narcotic Violations 37 33 9 0 Drug Equipment Violations 37 0 0 0 0 0 Drug/Narcotic Violations 37 33 9 0 Drug Equipment Violations 0 0 0 0 0 Drug/Narcotic Violations 37 33 9 0 Drug/Narcotic Violations 37 3 33 9 Drug/Narcotic Violations 37 33 9 Drug/Narcotic Violations 37 3 3 3 9 Drug/Narcotic Violations 37 3	Bad Checks	0	0		57	7 1	1	0
DUI         35         0           Family-Non Violent         0         2           Liquor Law Violations         61         6           Peeping Tom         0         0           Trespass         85         0           All Other Offenses         91         1           Total Group B         275         11           Drug/Narcotic Violations         45         42         39         0           Drug Equipment Violations         37         33         9         0           Operating/Promoting Gambling         0         0         0         0           Operating/Promoting Gambling         0         0         0         0           Sports Tampering         0         0         0         0           Pornography/Obscene Material         3         0         0         0           Prostitution         0         0         0         0           Porstitution Assisting/Promoting         0         0         0           Purchasing Prostitution         0         0         0           Weapon Law Violations         7         6         3         0	Curfew/Loitering/Vagrancy	0	0	Crimes Against Society				
Drug Equipment Violations   37   33   9   0	Disorderly Conduct	3	2					
Earnily-Non Violent	DUI	35	0	_				
Liquor Law Violations       61       6         Peeping Tom       0       0         Trespass       85       0         All Other Offenses       91       1         Total Group B       275       11         Permission of the properties of the propertie	Family-Non Violent	0	2					
Peeping Tom         0 <th< td=""><td>Liquor Law Violations</td><td>61</td><td>6</td><td></td><td></td><td></td><td></td><td></td></th<>	Liquor Law Violations	61	6					
Trespass         85         0         Sports Tampering         0         0         0         0         0           All Other Offenses         91         1         Pornography/Obscene Material         3         0         0         0         0           Prostitution         0         0         0         0         0         0         0           Prostitution Assisting/Promoting         0         0         0         0         0         0           Purchasing Prostitution         0         0         0         0         0           Weapon Law Violations         7         6         3         0	Peeping Tom	0	0					
Prostitution   0   0   0   0   0   0   0   0   0	Trespass	85	0	Sports Tampering	0	0	C	0
Total Group B         275         11         Prostitution Assisting/Promoting         0         0         0         0           Purchasing Prostitution         0         0         0         0         0           Weapon Law Violations         7         6         3         0	All Other Offenses	91	1			1		
Prostitution Assisting/Promoting 0 0 0 0 0 0 0 0 0 0 0 0 0 0 0 0 0 0 0	Total Group B	275	11					
Weapon Law Violations 7 6 3 0								
							3	
					393	113	68	3

# <u>Mountrail County Sheriff's Office – 2017</u>

2017 Population Estimat	е	4,866		Offen	ses	Arre	ests
Offense Overview			Group A Offenses	Reported	Cleared	Adult	Juvenile
Offense Total		172	Crimes Against Persons				
Number Cleared		65	Murder	0	0	0	0
Percent Cleared		37.79 %	Negligent Manslaughter	0	0	0	0
			Kidnapping/Abduction Rape	3 0	2	1 0	0 0
Group A Crimes per 100 population	,000	3,534.7	Sodomy	0	0	0	0
Arrest Overview			Sexual Assault w/Object Fondling	0 1	0	0 0	0 0
Total Arrests		108	Incest Statutory Rape	0 0	0	0 0	0 0
Adult Arrests			Aggravated Assault	5	2	2	0
			Simple Assault	26	10	10	0
Juvenile Arrests		4	Intimidation	9	3	1	0
Unknown Age		0	Stalking	1	0	0	0
Arrests per 100 000 pepul	ation	2,219.5	Commercial Sex Acts	0	0	0	0
Arrests per 100,000 popula	alion	2,219.5	Involuntary Servitude	0	0	0	0
Average number offenses/	incident	1.23	Crimes Against Property				
			Arson	(		0	
Domestic Incident			Bribery	(		0	
Victims			Burglary Counterfeiting/Forgery	3		1 0	
Offense	Reported	Cleared	Destruction/Damage/Vandalism	18		1	1
Murder	0	0	Embezzlement	(		0	1
Aggravated Assault	0	0	Extortion/Blackmail	(		0	
Simple Assault	15	9	False Pretenses	4	1 0	0	0
Intimidation	3	3	Credit Card/ATM Fraud	(	0	0	0
Stalking	0	0	Impersonation	į		0	1
Rape	0	0	Welfare Fraud	(		0	1
Sodomy	0	0	Wire Fraud Identity Theft			0	1
Sexual Assault w/Object	0	0	Hacking/Computer Invasion			0	1
Fondling	0	0	Motor Vehicle Theft			1	0
<u> </u>	Ĭ	Ĭ	Robbery	(	0	0	0
Incest	0	0	Stolen Property Offenses	(	3 2	1	0
Statutory Rape	0	0	Pocket-picking	(	0	0	0
Kidnapping/Abduction	2	2	Purse-snatching	(	0	0	
Total	20	14	Shoplifting	(	0	0	0
			Theft From Building Theft From Coin Machine	4	0 0	0	0
Group B Arrests			Theft From Motor Vehicle		1 1	1	0
Offense	Adult	Juvenile	Theft of Motor Vehicle Parts			0	1
Bad Checks	0	0	All Other Larceny	33	3 2	2	0
Curfew/Loitering/Vagrancy		0	Crimes Against Society				
Disorderly Conduct	3	0	Animal Cruelty	0	0	0	0
DUI	28	0	Drug/Narcotic Violations	17	16	16	
Family-Non Violent	0	0	Drug Equipment Violations	20	19	10	0
•		_	Betting/Wagering	0		0	
Liquor Law Violations	3	2	Operating/Promoting Gambling	0		0	
Peeping Tom	0	0	Gambling Equipment Violations	0		0	
Trespass	1	0	Sports Tampering Pornography/Obscene Material	0		0	
All Other Offenses	19	2	Prostitution	0		0	
Total Group B	54	4	Prostitution Assisting/Promoting	0		0	
			Purchasing Prostitution	0		0	0
			Weapon Law Violations	4	4	3	0
			Total Group A Offenses	172	65	50	0

#### Nelson County Sheriff's Office – 2017

2017 Population Estimate	9	2,863		Offen	ses	Arre	ests
Offense Overview			Group A Offenses	Reported	Cleared	Adult	Juvenile
Offense Total		71	Crimes Against Persons				
Number Cleared		18	Murder	0	0	0	0
Percent Cleared		25.35 %	Negligent Manslaughter	0	0	0	0
			Kidnapping/Abduction Rape	0 1	0	0 1	0
Group A Crimes per 100 population	,000	2,479.9	Sodomy	0	0	0	0
population			Sexual Assault w/Object	0	0	0	0
Arrest Overview			Fondling Incest	2 0	0	0 0	0
Total Arrests		28	Statutory Rape	0	0	0	0
Adult Arrests		26	Aggravated Assault	0	0	0	0
Juvenile Arrests		2	Simple Assault	9	3	3	0
Unknown Age		0	Intimidation Stalking	5 3	3	1 0	0
3.			Commercial Sex Acts	0	0	0	0
Arrests per 100,000 popula	ation	978.0	Involuntary Servitude	0	0	0	0
Average number offenses/	incidant	1.20	Crimes Against Property				
Average number onenses/	ii icidei Il	1.20	Arson	(	0	0	0
Domestic Incident			Bribery	(	1	0	
Victims			Burglary Counterfeiting/Forgery			0	
Offense	Reported	Cleared	Destruction/Damage/Vandalism	12		1	
Murder	0	0	Embezzlement	2		0	0
Aggravated Assault	0	0	Extortion/Blackmail	(	0	0	_
Simple Assault	8	3	False Pretenses	3		1	
Intimidation	3	3	Credit Card/ATM Fraud Impersonation			0	_
Stalking	1	0	Welfare Fraud	- (		0	_
Rape	1	1	Wire Fraud	(	0	0	0
Sodomy	0	0	Identity Theft	1		0	
Sexual Assault w/Object	0	0	Hacking/Computer Invasion  Motor Vehicle Theft			0	
Fondling	1	0	Robbery	- (		0	
Incest	0	0	Stolen Property Offenses	3	0	0	0
Statutory Rape	0	0	Pocket-picking	(	0	0	0
Kidnapping/Abduction	0	0	Purse-snatching	(		0	
Total	14	7	Shoplifting Theft From Building		0 0	0	
O D. A			Theft From Coin Machine	(		0	
Group B Arrests			Theft From Motor Vehicle	(	0	0	0
Offense	Adult	Juvenile	Theft of Motor Vehicle Parts	(			
Bad Checks	0	0	All Other Larceny	11	1	0	0
Curfew/Loitering/Vagrancy		0	Crimes Against Society				
Disorderly Conduct	0	1	Animal Cruelty Drug/Narcotic Violations	0		0	
DUI	4	0	Drug Equipment Violations	6		2	
Family-Non Violent	0	1	Betting/Wagering	0		0	
Liquor Law Violations	9	0	Operating/Promoting Gambling	0	0	0	
Peeping Tom	0	0	Gambling Equipment Violations	0	0	0	
Trespass	0	0	Sports Tampering Pornography/Obscene Material	0	0	0	
All Other Offenses	3	0	Prostitution	0	0	0	0
Total Group B	16	2	Prostitution Assisting/Promoting	0	0	0	0
			Purchasing Prostitution	0	0	0	
			Weapon Law Violations	71	1 18	10	-
			Total Group A Offenses	/1	18	10	0

## Oliver County Sheriff's Office – 2017

2017 Population Estimate	9	1,831		Offer	ises	Arre	ests
Offense Overview			Group A Offenses	Reported	Cleared	Adult	Juvenile
Offense Total		24	Crimes Against Persons				
Number Cleared		8	Murder	0	0	0	0
Percent Cleared		33.33 %	Negligent Manslaughter	0	0	1	0
i ercent Oleareu		33.33 /6	Kidnapping/Abduction Rape	0	0	0	0
Group A Crimes per 100 population	,000	1,310.8	Sodomy Sexual Assault w/Object	0	0	1	0
Arrest Overview			Fondling Incest	0	0		0 0
Total Arrests		11	Statutory Rape	0	0	0	0
Adult Arrests		11	Aggravated Assault	1	0		0
Juvenile Arrests		0	Simple Assault Intimidation	2 0	2	2 0	0
Unknown Age		0	Stalking	0	0	0	0
g			Commercial Sex Acts	0	0	1	0
Arrests per 100,000 popula	ation	600.8	Involuntary Servitude	0	0	0	0
			Crimes Against Property				
Average number offenses/	incident	1.14	Arson		0	0	0
Domestic Incident			Bribery		0		1
Victims			Burglary	4	1 0	0	0
Offense	Reported	Cleared	Counterfeiting/Forgery	(	0	0	0
Murder	0	0	Destruction/Damage/Vandalism		1 0		1
Aggravated Assault	0	0	Embezzlement Extortion/Blackmail		0 0	0	1
Simple Assault	2	2	False Pretenses		0 0	_	1
Intimidation	0	0	Credit Card/ATM Fraud		0		1
	_	0	- Impersonation	(	0	0	0
Stalking	0	0	Welfare Fraud	(	0	0	0
Rape	0	0	Wire Fraud		0	0	1
Sodomy	0	0	Identity Theft		0		1
Sexual Assault w/Object	0	0	Hacking/Computer Invasion  Motor Vehicle Theft		0 1 1	0	0
Fondling	0	0	Robbery		0 0		1
Incest	0	0	Stolen Property Offenses	(	0	0	0
Statutory Rape	0	0	Pocket-picking	(	0	0	0
Kidnapping/Abduction	0	0	Purse-snatching	(	0	0	1
Total	2	2	Shoplifting		0	0	
			Theft From Building Theft From Coin Machine		1 1	0	0
Group B Arrests			Theft From Motor Vehicle		0 0	_	
Offense	Adult	Juvenile	Theft of Motor Vehicle Parts		0		
Bad Checks	0	0	All Other Larceny	4	1 0	0	0
Curfew/Loitering/Vagrancy	0	0	Crimes Against Society				
Disorderly Conduct	0	0	Animal Cruelty	C	0	0	0
DUI	2	0	Drug/Narcotic Violations	5	2	2	0
Family-Non Violent	0	0	Drug Equipment Violations	5	2		
Liquor Law Violations	0	0	Betting/Wagering	C			
Peeping Tom	0	0	Operating/Promoting Gambling Gambling Equipment Violations				1
Trespass	0	0	Sports Tampering				1
All Other Offenses		0	Pornography/Obscene Material				
	0		Prostitution	d			0
Total Group B	2	0	Prostitution Assisting/Promoting	C	0	0	0
			Purchasing Prostitution	C		0	1
			Weapon Law Violations	24			
			Total Group A Offenses	24	8	9	0

## Pembina County Sheriff's Office – 2017

2017 Population Estimat	е	5,616		Offer	ses	Arre	ests
Offense Overview			Group A Offenses	Reported	Cleared	Adult	Juvenile
Offense Total		183	Crimes Against Persons				
Number Cleared		71	Murder	0	0	0	0
Percent Cleared		38.80 %	Negligent Manslaughter	0	0	0	0
			Kidnapping/Abduction Rape	0 1	0	1	0
Group A Crimes per 100 population	,000	3,258.5	Sodomy	0	0	0	0
population			Sexual Assault w/Object	0	0	0	0
Arrest Overview			Fondling	5	2	1	1
Total Arrests		130	Incest Statutory Rape	0 0	0	1	0 0
Adult Arrests		115	Aggravated Assault	4	0	0	0
			Simple Assault	16	7	5	1
Juvenile Arrests		15	Intimidation	6	4	3	0
Unknown Age		0	Stalking	1	0	0	0
Arrests per 100,000 popula	ation	2,314.8	Commercial Sex Acts Involuntary Servitude	0 0	0	0	0
7 11 100 to por 100,000 popul	2001	2,011.0	Crimes Against Property	U	U	U	U
Average number offenses/	incident	1.35				0	
			Arson Bribery			0	
Domestic Incident Victims			Burglary	14			
Offense	Reported	Cleared	Counterfeiting/Forgery	(	0	0	0
Murder	0		Destruction/Damage/Vandalism	1:		1	
	1	0	Embezzlement	(			
Aggravated Assault Simple Assault	9	0 6	Extortion/Blackmail False Pretenses				
· ·	9	0	Credit Card/ATM Fraud	, i			
Intimidation	1	0	Impersonation		0	0	0
Stalking	0		Welfare Fraud	(	1	0	1
Rape	0	0	Wire Fraud				
Sodomy Sexual Assault w/Object	0	0	Identity Theft Hacking/Computer Invasion				
Fondling	2	1	Motor Vehicle Theft	16		0	
Incest	0	0	Robbery	(	0	0	0
	0	Ĭ	Stolen Property Offenses	4		0	
Statutory Rape Kidnapping/Abduction	0	0	Pocket-picking	(			
		0 <b>7</b>	Purse-snatching Shoplifting		1	0	1
Total	13	,	Theft From Building		1 -		_
Group B Arrests			Theft From Coin Machine	(	0	0	0
	A alcald	Lancaca Mar	Theft From Motor Vehicle	1			
Offense	Adult	Juvenile	Theft of Motor Vehicle Parts All Other Larceny	20			
Bad Checks	0	0	Crimes Against Society	20	) <sub> </sub> 3		
Curfew/Loitering/Vagrancy		0		^	^		
Disorderly Conduct	2	1	Animal Cruelty Drug/Narcotic Violations	29			
DUI	40	0	Drug Equipment Violations	34			
Family-Non Violent	0	0	Betting/Wagering	0	0	0	0
Liquor Law Violations	11	10	Operating/Promoting Gambling	0			
Peeping Tom	0	0	Gambling Equipment Violations Sports Tampering	0			
Trespass	1	0	Pornography/Obscene Material	2	0 2		. 0
All Other Offenses	14	0	Prostitution	0			
Total Group B	68	11	Prostitution Assisting/Promoting	0	0	0	0
			Purchasing Prostitution	0	0		
			Weapon Law Violations	102	5	47	_
			Total Group A Offenses	183	71	4/	4

## <u>Pierce County Sheriff's Office – 2017</u>

2017 Population Estimat	е	1,345		Offer	ses	Arre	ests
Offense Overview			Group A Offenses	Reported	Cleared	Adult	Juvenile
Offense Total		72	Crimes Against Persons				
Number Cleared		23	Murder	0	0	0	0
Percent Cleared		31.94 %	Negligent Manslaughter	0	0	0	0
reiceill Cleared		31.94 %	Kidnapping/Abduction Rape	0 0	0		0
Group A Crimes per 100	,000	5,353.2	Sodomy	0	0	0	0
population			Sexual Assault w/Object	0	0	0	0
Arrest Overview			Fondling	0	0	0	0
Total Arrests		51	Incest Statutory Rang	0	0		0
		51	Statutory Rape Aggravated Assault	3 0	0	0	0
Adult Arrests		-	Simple Assault	6	5	4	0
Juvenile Arrests		0	Intimidation	2	1	1	0
Unknown Age		0	Stalking	0	0	0	0
Arrests per 100,000 popula	ation	3,791.8	Commercial Sex Acts	0	0		0
Airesis per 100,000 popul	ation	3,731.0	Involuntary Servitude Crimes Against Property	0	0	0	0
Average number offenses/	incident	1.14			J		
			Arson Bribery				
Domestic Incident Victims			Burglary	1:			
Offense	Reported	Cleared	Counterfeiting/Forgery		0	O	0
Murder	0		Destruction/Damage/Vandalism	15			0
	0	0	Embezzlement	(		_	
Aggravated Assault Simple Assault	6	0 5	Extortion/Blackmail False Pretenses				
Intimidation	0	0	Credit Card/ATM Fraud	, i			
	0	0	Impersonation	(	0	0	0
Stalking	0		Welfare Fraud	(	1	0	_
Rape	0	0	Wire Fraud	:			
Sodomy Sexual Assault w/Object	0		Identity Theft Hacking/Computer Invasion				
Fondling	0	0	Motor Vehicle Theft				
Incest	0	0	Robbery	(	0	0	0
Statutory Rape	1		Stolen Property Offenses	:			
Kidnapping/Abduction	0	0 0	Pocket-picking			0	
	7	5	Purse-snatching Shoplifting		0 0	0	0
Total	,	э	Theft From Building		1	1	_
Group B Arrests			Theft From Coin Machine	(	0	0	0
	عاد داد	lum remille	Theft From Motor Vehicle				
Offense	Adult	Juvenile	Theft of Motor Vehicle Parts All Other Larceny	(	0 0		
Bad Checks	0	0	Crimes Against Society	,	, 0		U
Curfew/Loitering/Vagrancy		0			^	C	
Disorderly Conduct	3	0	Animal Cruelty Drug/Narcotic Violations	0		4	
DUI	17	0	Drug Equipment Violations	6	5	2	
Family-Non Violent	0	0	Betting/Wagering	0	0	C	
Liquor Law Violations	6	0	Operating/Promoting Gambling	0	0	C	
Peeping Tom	0	0	Gambling Equipment Violations Sports Tampering	0	0	C	
Trespass	0	0	Pornography/Obscene Material	0	0	o d	
All Other Offenses	9	0	Prostitution	0	0	d	
Total Group B	35	0	Prostitution Assisting/Promoting	0	0	C	
			Purchasing Prostitution	0		0	
			Weapon Law Violations Total Group A Offenses	<b>72</b>	2 <b>23</b>	16	0 <b>0</b>
			Total Gloup A Offerises	12	23	10	1

#### Ramsey County Sheriff's Office – 2017

2017 Population Estimat	е	3,941		Offer	ises	Arre	ests
Offense Overview			Group A Offenses	Reported	Cleared	Adult	Juvenile
Offense Total		94	Crimes Against Persons				
Number Cleared		31	Murder	0	0	0	0
Percent Cleared		32.98 %	Negligent Manslaughter	0 1	0	0	0
			Kidnapping/Abduction Rape	1	0		0
Group A Crimes per 100 population	,000	2,385.2	Sodomy	0	0	0	0
population			Sexual Assault w/Object	0	0	0	0
Arrest Overview			Fondling	1	0	0	0
Total Arrests		55	Incest Statutory Rape	0 0	0		0
Adult Arrests		55	Aggravated Assault	3	0	0	0
Juvenile Arrests		0	Simple Assault	8	5	5	0
		· ·	Intimidation	6	4	2	0
Unknown Age		0	Stalking Commercial Sex Acts	0 0	0		0
Arrests per 100,000 popul	ation	1,395.6	Involuntary Servitude	0	0		
			Crimes Against Property				
Average number offenses	incident	1.29	Arson	(	0 0	O	0
Domestic Incident			Bribery		0 0		
Victims			Burglary	į	5 1	1	. 0
Offense	Reported	Cleared	Counterfeiting/Forgery		2 0	0	-
Murder	. 0	0	Destruction/Damage/Vandalism Embezzlement		7 1 0 0	0	
Aggravated Assault	3	0	Extortion/Blackmail			0	
Simple Assault	4	4	False Pretenses		1 1	1	
Intimidation	3	3	Credit Card/ATM Fraud	(	0	O	0
Stalking	0	0	Impersonation	1	1 0	0	
Rape	1	0	Welfare Fraud Wire Fraud		0 0	0	
Sodomy	0	0	Identity Theft		0 0	0	
Sexual Assault w/Object	0	0	Hacking/Computer Invasion		0	0	
Fondling	0	0	Motor Vehicle Theft	1:		0	_
Incest	0	0	Robbery		0	0	
Statutory Rape	0	0	Stolen Property Offenses Pocket-picking		1 1	1 0	
Kidnapping/Abduction	0	0	Purse-snatching		0 0	0	
Total	11	7	Shoplifting	(	0	0	0
			Theft From Building		3 0	0	
Group B Arrests			Theft From Coin Machine Theft From Motor Vehicle		0		
Offense	Adult	Juvenile	Theft of Motor Vehicle Parts		0 1 0	0	
Bad Checks	0	0	All Other Larceny	20		0	
Curfew/Loitering/Vagrancy		0	Crimes Against Society				
Disorderly Conduct	0	0	Animal Cruelty	0	0	C	0
DUI	15	0	Drug/Narcotic Violations	10	9	10	0
Family-Non Violent	0	0	Drug Equipment Violations	9		4	
Liquor Law Violations	11	0	Betting/Wagering	0		C	
Peeping Tom	0	0	Operating/Promoting Gambling Gambling Equipment Violations	0		C	
Trespass	0	0	Sports Tampering	0			
All Other Offenses	5	0	Pornography/Obscene Material	0	0	c	
Total Group B	31	0	Prostitution (2)	0		C	1
	J.	٦	Prostitution Assisting/Promoting Purchasing Prostitution	0		C	1
			Weapon Law Violations	1		0	
			Total Group A Offenses	94		24	

#### Ransom County Sheriff's Office – 2017

2017 Population Estimat	е	3,149		Offer	ises	Arre	ests
Offense Overview			Group A Offenses	Reported	Cleared	Adult	Juvenile
Offense Total		83	Crimes Against Persons				
Number Cleared		29	Murder	0	0	0	0
Percent Cleared		34.94 %	Negligent Manslaughter	0	0	0	0
			Kidnapping/Abduction Rape	1 1	1	0 2	0 0
Group A Crimes per 100 population	,000	2,635.8	Sodomy Sexual Assault w/Object	0	0		0
Arrest Overview			Fondling Incest	2	1 0	1 0	0 0
Total Arrests		35	Statutory Rape	0	0	0	0
Adult Arrests		33	Aggravated Assault	0	0		0
Juvenile Arrests		2	Simple Assault	5	3	1	0
Unknown Age		0	Intimidation Stalking	4 0	4	4 0	0 0
o		· ·	Commercial Sex Acts	0	0	1	0
Arrests per 100,000 popula	ation	1,111.5	Involuntary Servitude	0	0	1	0
			Crimes Against Property				
Average number offenses/	incident	1.34	Arson		0 0	0	0
Domestic Incident			Bribery		0 0	0	1
Victims			Burglary	13	3 2	0	0
Offense	Reported	Cleared	Counterfeiting/Forgery	(	0	0	0
Murder	0	0	Destruction/Damage/Vandalism	20		1	1
	0		Embezzlement		0		1
Aggravated Assault	3	0 3	Extortion/Blackmail False Pretenses		0 0	0	1
Simple Assault	3	3	Credit Card/ATM Fraud		0 0		1
Intimidation	2	2	Impersonation		0		
Stalking	0	0	Welfare Fraud	(	0	0	0
Rape	0	0	Wire Fraud	:	1 0	0	1
Sodomy	0	0	Identity Theft		0		
Sexual Assault w/Object	0	0	Hacking/Computer Invasion Motor Vehicle Theft		0 2	0	0
Fondling	0	0	Robbery		0 0		-
Incest	0	0	Stolen Property Offenses	(	0	0	0
Statutory Rape	0	0	Pocket-picking	(	0	0	0
Kidnapping/Abduction	1	1	Purse-snatching	(	0	0	1
Total	6	6	Shoplifting		2 0		1
			Theft From Building Theft From Coin Machine		0 0		
Group B Arrests			Theft From Motor Vehicle		4 0		
Offense	Adult	Juvenile	Theft of Motor Vehicle Parts		0		
Bad Checks	0	0	All Other Larceny		4 0	0	0
Curfew/Loitering/Vagrancy	. 0	0	Crimes Against Society				
Disorderly Conduct	3	0	Animal Cruelty	C	0	0	0
DUI	5	n	Drug/Narcotic Violations	6		7	0
Family-Non Violent	0	0	Drug Equipment Violations	8			
Liquor Law Violations	2	2	Betting/Wagering	0		0	
Peeping Tom	0	0	Operating/Promoting Gambling Gambling Equipment Violations	0		0	
Trespass	1	0	Sports Tampering			-	
All Other Offenses		0	Pornography/Obscene Material	0		0	
	1		Prostitution	O		0	0
Total Group B	12	2	Prostitution Assisting/Promoting	O		0	
			Purchasing Prostitution	0		0	
			Weapon Law Violations	83			
			Total Group A Offenses	83	29	21	0

## Renville County Sheriff's Office – 2017

2017 Population Estimate	•	2,251		Offer	ises	Arre	ests
Offense Overview			Group A Offenses	Reported	Cleared	Adult	Juvenile
Offense Total		23	Crimes Against Persons				
Number Cleared		8	Murder	0	0		0
Percent Cleared		34.78 %	Negligent Manslaughter	0	0	0	0
i ciccii Olcarca			Kidnapping/Abduction Rape	0 1	0		0
Group A Crimes per 100	,000	1,021.8	Sodomy	0	0	0	0
population			Sexual Assault w/Object	0	0	0	0
Arrest Overview			Fondling	0	0	0	0
Total Arrests		18	Incest Statutory Rape	0 1	0		0 0
Adult Arrests		16	Aggravated Assault	0	0	0	0
		_	Simple Assault	5	4	2	0
Juvenile Arrests		2	Intimidation	0	0	0	0
Unknown Age		0	Stalking	0	0		0
Arrests per 100,000 popula	ation	799.6	Commercial Sex Acts Involuntary Servitude	0	0		0
7 tiresto per 100,000 popule	2011	700.0	Crimes Against Property	U	U	U	U
Average number offenses/	incident	1.10			1		
			Arson Bribery		0 0		
Domestic Incident Victims			Burglary		2 0		
Offense	Reported	Cleared	Counterfeiting/Forgery		0	0	0
	•		Destruction/Damage/Vandalism	1	0		
Murder	0	0	Embezzlement		0	0	
Aggravated Assault	0	0	Extortion/Blackmail False Pretenses		0 0		
Simple Assault	4	3	Credit Card/ATM Fraud				
Intimidation	0	0	Impersonation		0 0	-	
Stalking	0	0	Welfare Fraud	(	0	0	0
Rape	0	0	Wire Fraud		0		
Sodomy	0	0	Identity Theft		0 0		
Sexual Assault w/Object	0	0	Hacking/Computer Invasion  Motor Vehicle Theft		0 0		
Fondling	0	0	Robbery		0 0	0	
Incest	0	0	Stolen Property Offenses	(	0	0	0
Statutory Rape	0	0	Pocket-picking	(	0	0	
Kidnapping/Abduction	0	0	Purse-snatching		0	0	
Total	4	3	Shoplifting Theft From Building		0	-	1
O			Theft From Coin Machine		0 0		
Group B Arrests			Theft From Motor Vehicle	(	0	O	0
Offense	Adult	Juvenile	Theft of Motor Vehicle Parts		0		
Bad Checks	0	0	All Other Larceny		5 0	0	0
Curfew/Loitering/Vagrancy	0	0	Crimes Against Society				
Disorderly Conduct	1	0	Animal Cruelty	C			
DUI	6	0	Drug/Narcotic Violations Drug Equipment Violations	1 3	1	1 2	
Family-Non Violent	0	1	Betting/Wagering				
Liquor Law Violations	1	0	Operating/Promoting Gambling	C			
Peeping Tom	0	0	Gambling Equipment Violations	С	1		
Trespass	0	0	Sports Tampering	C			
All Other Offenses	3	0	Pornography/Obscene Material Prostitution			0	1
Total Group B	11	1	Prostitution Prostitution Assisting/Promoting			_	1
			Purchasing Prostitution	C			
			Weapon Law Violations	С			_
			Total Group A Offenses	23	8	5	1

## Richland County Sheriff's Office – 2017

2017 Population Estimat	е	8,122		Offen	ses	Arre	ests
Offense Overview			Group A Offenses	Reported	Cleared	Adult	Juvenile
Offense Total		292	Crimes Against Persons				
Number Cleared		115	Murder	0	0	0	0
Percent Cleared		39.38 %	Negligent Manslaughter	0	0	1	0
			Kidnapping/Abduction Rape	0 0	0	0	0
Group A Crimes per 100 population	,000	3,595.2	Sodomy Sexual Assault w/Object	0	0	1	0
Arrest Overview			Fondling Incest	4 0	0		0
Total Arrests		310	Statutory Rape	0	0	0	0
Adult Arrests		285	Aggravated Assault	4	3	2	1
Juvenile Arrests		25	Simple Assault	67	37	7	5
Unknown Age		0	Intimidation Stalking	2 2	0	0	0
o		· ·	Commercial Sex Acts	0	0	1	0
Arrests per 100,000 popula	ation	3,816.8	Involuntary Servitude	0	0	1	0
			Crimes Against Property				
Average number offenses/	incident	1.15	Arson	(	0	0	0
Domestic Incident			Bribery			0	
Victims			Burglary	31	5 5	1	2
Offense	Reported	Cleared	Counterfeiting/Forgery	1	L 0	0	0
Murder	0	0	Destruction/Damage/Vandalism	36		1	
	0	1	Embezzlement	(	1	1 0	0
Aggravated Assault	40	23	Extortion/Blackmail False Pretenses	(	1	3	
Simple Assault	40		Credit Card/ATM Fraud				
Intimidation	2	0	Impersonation	(			
Stalking	0	0	Welfare Fraud	(	0	0	0
Rape	0	0	Wire Fraud	(	0	0	1
Sodomy	0	0	Identity Theft	(		2	0
Sexual Assault w/Object	0	0	Hacking/Computer Invasion Motor Vehicle Theft	8	0 2	0	0
Fondling	1	0	Robbery				1
Incest	0	0	Stolen Property Offenses	3	1	3	0
Statutory Rape	0	0	Pocket-picking	(	0	0	0
Kidnapping/Abduction	0	0	Purse-snatching	(		0	
Total	45	24	Shoplifting	(			
			Theft From Building Theft From Coin Machine	11			
Group B Arrests			Theft From Motor Vehicle	14	1	_	
Offense	Adult	Juvenile	Theft of Motor Vehicle Parts	-			
Bad Checks	4	0	All Other Larceny	50	13	2	0
Curfew/Loitering/Vagrancy	. 0	0	Crimes Against Society				
Disorderly Conduct	6	1	Animal Cruelty	1	0	0	0
DUI	24	0	Drug/Narcotic Violations	24	23	20	2
Family-Non Violent	6	6	Drug Equipment Violations	15			
Liquor Law Violations	20	3	Betting/Wagering	0	0		
Peeping Tom	0	0	Operating/Promoting Gambling Gambling Equipment Violations	0 0	0		1
Trespass	0	0	Sports Tampering	0			
All Other Offenses	176	0	Pornography/Obscene Material	0	0		
		1 <b>0</b>	Prostitution	0	0	0	0
Total Group B	236	10	Prostitution Assisting/Promoting	0	0		
			Purchasing Prostitution	0	0	0	
			Weapon Law Violations	2 <b>92</b>			
			Total Group A Offenses	292	115	49	15

#### Rolette County Sheriff's Office – 2017

2017 Population Estimate	9	13,086		Offer	ses	Arre	ests
Offense Overview			Group A Offenses	Reported	Cleared	Adult	Juvenile
Offense Total		156	Crimes Against Persons				
Number Cleared		63	Murder	1	1	0	0
Percent Cleared		40.38 %	Negligent Manslaughter	0	0		0
			Kidnapping/Abduction Rape	0 1	0	0	0 0
Group A Crimes per 100 population	,000	1,192.1	Sodomy	0	0	0	0
Ad Od			Sexual Assault w/Object Fondling	0 2	0	0 0	0 0
Arrest Overview			Incest	0	0	0	0
Total Arrests		102	Statutory Rape	1	0	0	0
Adult Arrests		95	Aggravated Assault Simple Assault	5 20	4 10	2 9	2
Juvenile Arrests		7	Intimidation	20 7	4	2	0
Unknown Age		0	Stalking	1	0	0	0
			Commercial Sex Acts	0	0	0	0
Arrests per 100,000 popula	ation	779.5	Involuntary Servitude	0	0	0	0
Average number offenses/	incident	1.11	Crimes Against Property				
			Arson	:		0	
Domestic Incident			Bribery		0		
Victims			Burglary Counterfeiting/Forgery	22		4	_
Offense	Reported	Cleared	Destruction/Damage/Vandalism		9 2		1
Murder	0	0	Embezzlement	(			0
Aggravated Assault	2	2	Extortion/Blackmail	(	0		
Simple Assault	12	3	False Pretenses		1 0		
Intimidation	3	1	Credit Card/ATM Fraud Impersonation		0 0		1
Stalking	0	0	Welfare Fraud		0 0		
Rape	1	0	Wire Fraud		0		
Sodomy	0	0	Identity Theft	(	0	0	0
Sexual Assault w/Object	0	0	Hacking/Computer Invasion	(	0		
Fondling	2	0	Motor Vehicle Theft		7 0	0	
Incest	0	0	Robbery Stolen Property Offenses		1 1 5 2	1	0
Statutory Rape	0	0	Pocket-picking		0		
Kidnapping/Abduction	0	0	Purse-snatching	(	0	0	0
Total	20	6	Shoplifting	<b>.</b>	3 2	2	0
			Theft From Building	12			
Group B Arrests			Theft From Coin Machine Theft From Motor Vehicle		1 0 1 1		_
Offense	Adult	Juvenile	Theft of Motor Vehicle Parts				
Bad Checks	0	0	All Other Larceny	2!			
Curfew/Loitering/Vagrancy		0	Crimes Against Society				
Disorderly Conduct	7	0	Animal Cruelty	0	0	0	0
DUI	20	0	Drug/Narcotic Violations	10			
Family-Non Violent	3	0	Drug Equipment Violations	16			
Liquor Law Violations	2	2	Betting/Wagering	0			
Peeping Tom	0	0	Operating/Promoting Gambling Gambling Equipment Violations	0			
Trespass	0	0	Sports Tampering	0			
All Other Offenses	16	1	Pornography/Obscene Material	0			
	48	3	Prostitution	0	0	0	0
Total Group B	48	3	Prostitution Assisting/Promoting	0			
			Purchasing Prostitution	0		0	
			Weapon Law Violations Total Group A Offenses	1 <b>56</b>	_		
			Total Gloup A Ollelises	130	03	47	4

#### **Sargent County Sheriff's Office – 2017**

2017 Population Estimat	e	3,811		Offer	ises	Arre	ests
Offense Overview			Group A Offenses	Reported	Cleared	Adult	Juvenile
Offense Total		51	Crimes Against Persons				
Number Cleared		32	Murder	0	0	0	0
Percent Cleared		62.75 %	Negligent Manslaughter	0	0	0	0
Percent Cleared		02.75 %	Kidnapping/Abduction	0	0		0
Group A Crimes per 100	,000	1,338.2	Rape Sodomy	0	0	0	0
population			Sexual Assault w/Object	0	0	0	0
Arrest Overview			Fondling	0	0	0	0
Total Arrests		41	Incest Statute as Bone	0	0		0
		41	Statutory Rape Aggravated Assault	0	0	0 2	0 0
Adult Arrests			Simple Assault	4	3	2	0
Juvenile Arrests		0	Intimidation	2	2	2	0
Unknown Age		0	Stalking	2	0	0	0
Arrests per 100,000 popul	ation	1,075.8	Commercial Sex Acts	0	0		0
Arrests per 100,000 popul	allon	1,073.0	Involuntary Servitude	0	0	0	0
Average number offenses	incident/	1.34	Crimes Against Property				
-			Arson		0 0		
Domestic Incident Victims			Bribery Burglary		0 4 0		0
	Demonstrat	Oleaned	Counterfeiting/Forgery		1 1	1	0
Offense	Reported	Cleared	Destruction/Damage/Vandalism		0 0	0	0
Murder	0	0	Embezzlement	(	0 0	0	
Aggravated Assault	0	0	Extortion/Blackmail		0 0		
Simple Assault	2	2	False Pretenses		0 0		0
Intimidation	2	2	Credit Card/ATM Fraud Impersonation		0 0		0
Stalking	0	0	Welfare Fraud		0 0	0	0
Rape	0	0	Wire Fraud		0 0	0	0
Sodomy	0	0	Identity Theft		0 0		
Sexual Assault w/Object	0	0	Hacking/Computer Invasion		0 0	0	0
Fondling	0	0	Motor Vehicle Theft Robbery		2 1 0 0	0	0
Incest	0	0	Stolen Property Offenses		2 1	0	
Statutory Rape	0	0	Pocket-picking	(	0 0	0	0
Kidnapping/Abduction	0	0	Purse-snatching		0 0	0	0
Total	4	4	Shoplifting Theft From Building		0		0
			Theft From Coin Machine		0 0		
Group B Arrests			Theft From Motor Vehicle		0 0		1
Offense	Adult	Juvenile	Theft of Motor Vehicle Parts		0 0	0	0
Bad Checks	0	0	All Other Larceny		6 2	2	0
Curfew/Loitering/Vagrancy	0	0	Crimes Against Society				
Disorderly Conduct	0	0	Animal Cruelty	C			
DUI	8	0	Drug/Narcotic Violations	13	1		
Family-Non Violent	0	0	Drug Equipment Violations Betting/Wagering	11	1	2	
Liquor Law Violations	3	0	Operating/Promoting Gambling			0	
Peeping Tom	0	0	Gambling Equipment Violations				1
Trespass	2	0	Sports Tampering	c	0	0	-
All Other Offenses	3	0	Pornography/Obscene Material	C	1		
Total Group B	16	0	Prostitution Assisting (Promoting	C	1	0	
			Prostitution Assisting/Promoting Purchasing Prostitution		1		
			Weapon Law Violations	2		1	0
			Total Group A Offenses	51		25	0

## **Sheridan County Sheriff's Office – 2017**

Offense Total	2017 Population Estimat	9	1,292		Offer	ises	Arre	ests
Mumber Cleared	Offense Overview			Group A Offenses	Reported	Cleared	Adult	Juvenile
Number Cleared	Offense Total		44	Crimes Against Persons				
Percent Cleared   31.82	Number Cleared		14					0
Caroup A Crimes per 100,000   3,405.6   Raper   0   0   0   0   0   0   0   0   0				l .			1	
Second   S	Percent Cleared						_	
Fondling		,000	3,405.6	Sodomy	0	0	0	0
Total Arrests	Arrest Overview			Fondling	0	0	0	0
Simple Assault   Simple Assault   Trimitridation   Stalking   1	Total Arrests		28		-		1	
Unknown Age	Adult Arrests		27	Aggravated Assault	1		0	0
Arrests per 100,000 population	Juvenile Arrests		1	T	7		-	_
Arrests per 100,000 population	Unknown Age		0		_		1	
Arrests per 100,000 population	Offiction Age		O				1	
Average number offenses/incident	Arrests per 100,000 popula	ation	2,167.2				1	
Average number offenses/incident								
Domestic Incident Victims   Reported   Cleared   Clear	Average number offenses/	incident	1.22			n 0	0	0
Burglary   2   0   0   0   0	Demonstrational dent							1
Offense				'				1
Murder		Reported	Cleared	Counterfeiting/Forgery	:	1 0	0	0
Aggravated Assault					(			1
Simple Assault								1
Credit Card/ATM Fraud		_	-	•			_	1
Impersonation	,	5	3					1
Welfare Fraud		1	0	· ·				1
Sodomy	Ĭ	0	0			0	0	0
Sexual Assault w/Object         0	Rape	0	0	Wire Fraud	(	0	0	0
Motor Vehicle Theft	Sodomy	0	0	1	(	0	0	0
Robbery   Robbery Robbery   Robbery   Robbery Robbery   Robbery Robbery	Sexual Assault w/Object	0	0					1
Stolen Property Offenses	Fondling	0	0					1
Statutory Rape         0	Incest	0	0	1 · · · · · · · · · · · · · · · · · · ·	'			1
Kidnapping/Abduction         2         2         Purse-snatching         0         0         0         0           Total         8         5           Group B Arrests           Offense         Adult Juvenile           Bad Checks         0	Statutory Rape	0	0	•			_	1
Theft From Building	Kidnapping/Abduction	2	2			0	0	0
Theft From Coin Machine	Total	8	5	Shoplifting	(	0	0	0
Theft From Motor Vehicle				_				
Offense         Adult         Juvenile         Theft of Motor Vehicle Parts         0 </td <td>Group B Arrests</td> <td></td> <td></td> <td></td> <td></td> <td>1</td> <td></td> <td></td>	Group B Arrests					1		
Bad Checks	Offense	Adult	Juvenile					
Curfew/Loitering/Vagrancy								
Disorderly Conduct 0 0 0 0 0 0 0 0 0 0 0 0 0 0 0 0 0 0 0			-					
DUI         10         0         Drug/Narcotic Violations         3         1         1         0           Family-Non Violent         0         1         Drug Equipment Violations         5         3         3         1         1         0           Liquor Law Violations         1         0         Drug Equipment Violations         5         3         3         3         0           Peeping Tom         0         0         Operating/Promoting Gambling         0         0         0         0         0           Trespass         0         0         Gambling Equipment Violations         0         0         0         0         0         0           All Other Offenses         5         0         Dronography/Obscene Material         0	1		_			^	0	
Drug Equipment Violations   1	1		0	•				
Earnily-Non Violent			0					
Peeping Tom         0 <td< td=""><td>-</td><td>0</td><td>1</td><td></td><td>O</td><td>0</td><td></td><td></td></td<>	-	0	1		O	0		
Trespass         0<	· ·	1					-	
All Other Offenses   5   0			-				-	
Total Group B  16  1  Prostitution Prostitution Assisting/Promoting Purchasing Prostitution  0 0 0 0 0 0 0 0 0 0 0 0 0 0 0 0 0 0	Trespass		_					
Total Group B 16 1 Prostitution Assisting/Promoting 0 0 0 0 0 0 0 0 0 0 0 0 0 0 0 0 0 0 0	All Other Offenses		0					
Purchasing Prostitution 0 0 0 0	Total Group B	16	1					
Weapon Law Violations 3 2 3 0							0	0
				· · · · ·				
Total Group A Offenses 44 14 11 0				Total Group A Offenses	44	14	11	0

## Sioux County Sheriff's Office – 2017

2017 Population Estimat	е	4,416		Offer	ises	Arre	ests
Offense Overview			Group A Offenses	Reported	Cleared	Adult	Juvenile
Offense Total		14	Crimes Against Persons				
Number Cleared		12	Murder	0	0	0	0
Percent Cleared		85.71 %	Negligent Manslaughter	0	0	1	0
			Kidnapping/Abduction Rape	0 0	0	0	0
Group A Crimes per 100 population	,000	317.0	Sodomy Sexual Assault w/Object	0	0	1	0
Arrest Overview			Fondling Incest	0	0		0
Total Arrests		18	Statutory Rape	0	0	0	0
Adult Arrests		18	Aggravated Assault	0	0	0	0
Juvenile Arrests		0	Simple Assault	0	0	0	0
Unknown Age		0	Intimidation Stalking	0 0	0	0	0 0
Omanown 7 ago		Ŭ	Commercial Sex Acts	0	0	0	0
Arrests per 100,000 popula	ation	407.6	Involuntary Servitude	0	0	1	0
			Crimes Against Property				
Average number offenses/	incident	1.40	Arson		0 0	0	0
Domestic Incident			Bribery		0 0		1
Victims			Burglary		1 0	0	0
Offense	Reported	Cleared	Counterfeiting/Forgery	(	0		
Murder	0	0	Destruction/Damage/Vandalism		1 0		1
Aggravated Assault	0	0	Embezzlement Extortion/Blackmail		0 0	0	1
Simple Assault	0	0	False Pretenses			_	1
Intimidation	0	0	Credit Card/ATM Fraud		0 0		1
	•	Ĭ	Impersonation		0	0	0
Stalking	0	0	Welfare Fraud	(	0	0	0
Rape	0	0	Wire Fraud		0	0	1
Sodomy	0	0	Identity Theft		0		1
Sexual Assault w/Object	0	0	Hacking/Computer Invasion Motor Vehicle Theft			0	
Fondling	0	0	Robbery				1
Incest	0	0	Stolen Property Offenses		0	0	0
Statutory Rape	0	0	Pocket-picking	(	0	0	0
Kidnapping/Abduction	0	0	Purse-snatching		0	0	1
Total	0	0	Shoplifting		0		1
•			Theft From Building Theft From Coin Machine				
Group B Arrests			Theft From Motor Vehicle		0 0		
Offense	Adult	Juvenile	Theft of Motor Vehicle Parts		0		
Bad Checks	0	0	All Other Larceny	(	0 0	0	0
Curfew/Loitering/Vagrancy	0	0	Crimes Against Society				
Disorderly Conduct	3	0	Animal Cruelty	C	0	0	0
DUI	2	0	Drug/Narcotic Violations	6			
Family-Non Violent	1	0	Drug Equipment Violations	5		2	
Liquor Law Violations	0	0	Betting/Wagering Operating/Promoting Gambling	0		0	
Peeping Tom	0	0	Gambling Equipment Violations			0	
Trespass	0	0	Sports Tampering			-	
All Other Offenses	2	0	Pornography/Obscene Material	O		0	
Total Group B	8		Prostitution	O	0	0	0
Total Group B	8	U	Prostitution Assisting/Promoting	0		0	
			Purchasing Prostitution	0		0	
			Weapon Law Violations Total Group A Offenses	14		1 10	
			Total Group A Offenses	14	12	10	ı u

## Slope County Sheriff's Office – 2017

Number Cleared	2017 Population Estimate	9	750		Offer	ses	Arre	ests
Murder Cleared	Offense Overview			Group A Offenses	Reported	Cleared	Adult	Juvenile
Number Cleared	Offense Total		4	Crimes Against Persons				
Percent Cleared	Number Cleared		0			0		0
Rape			_			-	1	0
Sample   S						_	1	0
Arrest Overview		,000	533.3	1 · · · · · · · · · · · · · · · · · · ·			1	0
Total Arrests	population						1	0
Total Arrests	Arrest Overview				1	_	1	0
Adult Arrests	Total Arrests		2			_	1	0
Unknown Age	Adult Arrests		2		0	0	0	0
Unknown Age	Juvenile Arrests		0				1	0
Arrests per 100,000 population   266.7			_		1	-	1	0
Arrests per 100,000 population	Olikhowii Age		U			-	1	0
Average number offenses/incident	Arrests per 100,000 popula	ation	266.7			_	1	0
Arron								
Domestic Incident Victims   Sribery   Sribery   Surglary   O	Average number offenses/	incident	1.00			0	0	0
Victims         Burglary         0         0         0         0           Offense         Reported         Cleared         Counterfeiting/Forgery         0         0         0         0           Murder         0	Domestic Incident							
Definition   Destruction   D	Victims			ŭ ,				
Murder	Offense	Reported	Cleared					
Aggravated Assault         0         0         Extortion/Blackmail         0	Murder	0	0	<u> </u>				_
Credit Card/ATM Fraud	Aggravated Assault	0	0					_
Impersonation	Simple Assault	0	0	False Pretenses	(	0	0	0
Stalking	Intimidation	0	0	•				_
Rape	Stalking	0	0	· ·				_
Sodomy	Rape	0	0					_
Motor Vehicle Theft	Sodomy	0	0		(	0	0	0
Robbery   Stolen Property Offenses   O   O   O   O   O   O   O   O   O	Sexual Assault w/Object	0	0					
Stolen Property Offenses   0   0   0   0   0   0   0   0   0	Fondling	0	0					_
Statutory Rape         0	Incest	0	0	•		1		
Note   Comparison   Compariso	Statutory Rape	0	0	1		1	1	_
Theft From Building	Kidnapping/Abduction	0	0		(	0	0	0
Theft From Coin Machine	Total	0	0		1	1		
Group B Arrests         Adult Offense         Adult Juvenile         Theft From Motor Vehicle         0 <td></td> <td></td> <td></td> <td></td> <td></td> <td></td> <td></td> <td></td>								
Offense         Adult         Juvenile         Theft of Motor Vehicle Parts         0         0         0           Bad Checks         0	Group B Arrests						1	_
Curfew/Loitering/Vagrancy	Offense	Adult	Juvenile					
Disorderly Conduct 0 0 0 0 0 0 0 0 0 0 0 0 0 0 0 0 0 0 0	Bad Checks	0	0		(	0	0	0
DUI         0	Curfew/Loitering/Vagrancy	0	0	Crimes Against Society				
DUI         0	Disorderly Conduct		0		C	0	0	0
Betting/Wagering	DUI	0	0	1				
Liquor Law Violations       0	Family-Non Violent	0	0	1				
Peeping Tom         0 <th< td=""><td>Liquor Law Violations</td><td>0</td><td>0</td><td></td><td>1</td><td></td><td></td><td></td></th<>	Liquor Law Violations	0	0		1			
All Other Offenses 2 0  Total Group B 2 0  Pornography/Obscene Material 0 0 0 0 0 0 0 0 0 0 0 0 0 0 0 0 0 0 0	Peeping Tom	0	0	1	1			
Prostitution   0   0   0   0   0	Trespass	0	0	Sports Tampering	1			
Total Group B         2         0         Prostitution Assisting/Promoting         0         0         0         0           Purchasing Prostitution         0         0         0         0         0           Weapon Law Violations         0         0         0         0	All Other Offenses	2	0	1	1			
Purchasing Prostitution 0 0 0 0 0 0 0 0 0 0 0 0 0 0 0 0 0 0 0	Total Group B	2	0		Ĭ	Ĭ	1	_
Weapon Law Violations 0 0 0 0				1	1			1
Total Group A Offenses 4 0 0				Weapon Law Violations	O	0	0	0
				Total Group A Offenses	4	0	0	0

## **Stark County Sheriff's Office – 2017**

2017 Population Estimat	e	6,280		Offer	ses	Arre	ests
Offense Overview			Group A Offenses	Reported	Cleared	Adult	Juvenile
Offense Total		135	Crimes Against Persons				
Number Cleared		54	Murder	0	0		0
Percent Cleared		40.00 %	Negligent Manslaughter	0	0	1	0
reiteill Glealeu		40.00 /6	Kidnapping/Abduction	0 1	0	1	0
Group A Crimes per 100	,000	2,149.7	Rape Sodomy	0	0	0	0
population			Sexual Assault w/Object	0	0	0	0
Arrest Overview			Fondling	1	0	0	0
Total Arrests		100	Incest	0	0	1	0
			Statutory Rape Aggravated Assault	0 3	0	0 2	0
Adult Arrests		122	Simple Assault	17	9		0
Juvenile Arrests		4	Intimidation	0	0		0
Unknown Age		0	Stalking	0	0	0	0
Arrests per 100 000 penul	otion	2,006.4	Commercial Sex Acts	0	0	0	0
Arrests per 100,000 popul	ation	2,006.4	Involuntary Servitude	0	0	0	0
Average number offenses	incident	1.39	Crimes Against Property				
_			Arson		0		
Domestic Incident			Bribery Burglary	10	0 0		1
Victims	<b>D</b>	01 1	Counterfeiting/Forgery		0 0		1
Offense	Reported	Cleared	Destruction/Damage/Vandalism	14			
Murder	0	0	Embezzlement	(	0	0	0
Aggravated Assault	1	1	Extortion/Blackmail		0		
Simple Assault	12	7	False Pretenses		2 0 2 0		
Intimidation	0	0	Credit Card/ATM Fraud Impersonation		0 0		
Stalking	0	0	Welfare Fraud		0		
Rape	0	0	Wire Fraud	(	0	0	0
Sodomy	0	0	Identity Theft		2 0		
Sexual Assault w/Object	0	0	Hacking/Computer Invasion		0		
Fondling	1	0	Motor Vehicle Theft Robbery		0 0		
Incest	0	0	Stolen Property Offenses		3 2		
Statutory Rape	0	0	Pocket-picking	(	0	0	0
Kidnapping/Abduction	0	0	Purse-snatching	(	0	0	0
Total	14	8	Shoplifting		0		_
			Theft From Building Theft From Coin Machine		0 0		
Group B Arrests			Theft From Motor Vehicle	10		1	_
Offense	Adult	Juvenile	Theft of Motor Vehicle Parts		1 2		
Bad Checks	0	0	All Other Larceny	1	2 1	0	0
Curfew/Loitering/Vagrancy		0	Crimes Against Society				
Disorderly Conduct	2	0	Animal Cruelty	C	0	0	0
DUI	44	0	Drug/Narcotic Violations	20			
Family-Non Violent	0	0	Drug Equipment Violations	22			
Liquor Law Violations	3	2	Betting/Wagering Operating/Promoting Gambling	C			
Peeping Tom	0	0	Gambling Equipment Violations				
Trespass	2	0	Sports Tampering	C			
All Other Offenses	43	0	Pornography/Obscene Material	C	0	0	0
Total Group B	94		Prostitution (2)	C			
	34	_	Prostitution Assisting/Promoting				_
			Purchasing Prostitution Weapon Law Violations	7	0 4		
			Total Group A Offenses	135			
					1	Ι	I

#### **Steele County Sheriff's Office – 2017**

2017 Population Estimat	е	1,913		Offer	ses	Arre	ests
Offense Overview			Group A Offenses	Reported	Cleared	Adult	Juvenile
Offense Total		19	Crimes Against Persons				
Number Cleared		10	Murder	0	0	0	0
Percent Cleared		52.63 %	Negligent Manslaughter	0	0	0	0
reiceill Cleared		32.03 %	Kidnapping/Abduction Rape	0 0	0		0
Group A Crimes per 100	,000	993.2	Sodomy	0	0	0	0
population			Sexual Assault w/Object	0	0	0	0
Arrest Overview			Fondling	0	0	0	0
Total Arrests		27	Incest Statutory Bana	0	0		0
			Statutory Rape Aggravated Assault	0 0	0	0	0
Adult Arrests			Simple Assault	2	2	2	0
Juvenile Arrests		0	Intimidation	0	0	0	0
Unknown Age		0	Stalking	0	0	0	0
Arrests per 100,000 popula	ation	1 411 4	Commercial Sex Acts Involuntary Servitude	0	0		0
Arrests per 100,000 popul	ation	1,411.4		0	0	0	0
Average number offenses/	incident	1.46	Crimes Against Property				
			Arson Bribery	(		0	_
Domestic Incident Victims			Burglary				_
Offense	Reported	Cleared	Counterfeiting/Forgery	(	0	0	0
Murder	0	0	Destruction/Damage/Vandalism	(		-	_
	0		Embezzlement	(	1	-	
Aggravated Assault Simple Assault	2	0 2	Extortion/Blackmail False Pretenses				
Intimidation	0	0	Credit Card/ATM Fraud				
	0	0	Impersonation	(	0	0	0
Stalking	0		Welfare Fraud	(	1	0	_
Rape	0	0	Wire Fraud	1			_
Sodomy Sexual Assault w/Object	0		Identity Theft Hacking/Computer Invasion				
Fondling	0	0	Motor Vehicle Theft				
Incest	0	0	Robbery	(	0	0	0
Statutory Rape	0	0	Stolen Property Offenses	(			
Kidnapping/Abduction	0	0	Pocket-picking			0	
Total	2	2	Purse-snatching Shoplifting		1	0	1
Total	2		Theft From Building		1	1	1
Group B Arrests			Theft From Coin Machine	(	0	0	0
	A duit	luncopilo	Theft From Motor Vehicle	(			
Offense	Adult	Juvenile	Theft of Motor Vehicle Parts All Other Larceny				
Bad Checks	0	0	Crimes Against Society				
Curfew/Loitering/Vagrancy		0	Animal Cruelty	0	0	O	0
Disorderly Conduct	0	0	Drug/Narcotic Violations	6			
DUI Family Nan Violant	9	0	Drug Equipment Violations	4	3	1	0
Family-Non Violent	0	0	Betting/Wagering	0	0	O	
Liquor Law Violations	11	0	Operating/Promoting Gambling	0		0	
Peeping Tom	0	0	Gambling Equipment Violations Sports Tampering	0	0	0	_
Trespass	1	0	Pornography/Obscene Material	0	0	0	
All Other Offenses	0	0	Prostitution	0	0	0	
Total Group B	21	0	Prostitution Assisting/Promoting	0	0	O	_
			Purchasing Prostitution	0			_
			Weapon Law Violations Total Group A Offenses	19	0 <b>10</b>	6	
			Total Gloup A Offerises	19	10	•	1

## **Stutsman County Sheriff's Office – 2017**

2017 Population Estimat	9	5,182		Offer	ises	Arre	ests
Offense Overview			Group A Offenses	Reported	Cleared	Adult	Juvenile
Offense Total		161	Crimes Against Persons				
Number Cleared		97	Murder	0	0	0	0
Percent Cleared		60.25 %	Negligent Manslaughter	0	0	0	0
i ercent Oleareu			Kidnapping/Abduction Rape	1 0	1	0	0 0
Group A Crimes per 100 population	,000	3,106.9	Sodomy	1	0	0	0
population			Sexual Assault w/Object	0	0	0	0
Arrest Overview			Fondling	0	0	0	0
Total Arrests		135	Incest Statutory Rape	0	0	0 1	0 0
Adult Arrests		125	Aggravated Assault	3	3	2	0
			Simple Assault	19	13	11	1
Juvenile Arrests		10	Intimidation	6	4	2	0
Unknown Age		0	Stalking	0	0	0	0
Arrests per 100,000 popula	ation	2,605.2	Commercial Sex Acts Involuntary Servitude	0	0	0	0 0
Arrests per 100,000 popul	2011	2,000.2	Crimes Against Property	U	U	U	U
Average number offenses/	incident	1.23					
			Arson Bribery		0 0	0	
Domestic Incident Victims			Burglary	1		3	
Offense	Reported	Cleared	Counterfeiting/Forgery		3 2	1	0
			Destruction/Damage/Vandalism	1		4	_
Murder	0	0	Embezzlement		0	0	
Aggravated Assault	1	1	Extortion/Blackmail False Pretenses		0 3 2	0	
Simple Assault	6	5	Credit Card/ATM Fraud		4 0		
Intimidation	1	1	Impersonation		2 0	1	
Stalking	0	0	Welfare Fraud		0	O	0
Rape	0	0	Wire Fraud		0	0	
Sodomy	1	0	Identity Theft		0 0	0	
Sexual Assault w/Object	0	0	Hacking/Computer Invasion  Motor Vehicle Theft		0 7 2	0	
Fondling	0	0	Robbery		0	0	
Incest	0	0	Stolen Property Offenses		0	0	0
Statutory Rape	0	0	Pocket-picking	(	0	0	
Kidnapping/Abduction	0	0	Purse-snatching		0	0	
Total	9	7	Shoplifting Theft From Building		0 0	0	
O D. A(-			Theft From Coin Machine		0	0	
Group B Arrests			Theft From Motor Vehicle		0	O	0
Offense	Adult	Juvenile	Theft of Motor Vehicle Parts		1 0	0	
Bad Checks	1	0	All Other Larceny	1	3	2	0
Curfew/Loitering/Vagrancy	0	0	Crimes Against Society				
Disorderly Conduct	8	0	Animal Cruelty	25			
DUI	12	0	Drug/Narcotic Violations Drug Equipment Violations	25 22		24 10	
Family-Non Violent	1	0	Betting/Wagering			0	
Liquor Law Violations	5	0	Operating/Promoting Gambling	d	0	C	
Peeping Tom	0	0	Gambling Equipment Violations	C		C	
Trespass	1	0	Sports Tampering			0	
All Other Offenses	31	6	Pornography/Obscene Material Prostitution	1		C	
Total Group B	59	6	Prostitution Assisting/Promoting				
			Purchasing Prostitution	d		d	
			Weapon Law Violations	7	7	5	0
			Total Group A Offenses	161	97	66	4

## **Towner County Sheriff's Office – 2017**

2017 Population Estimate	•	2,213		Offer	ses	Arre	ests
Offense Overview			Group A Offenses	Reported	Cleared	Adult	Juvenile
Offense Total		18	Crimes Against Persons				
Number Cleared		6	Murder	0	0	0	0
		_	Negligent Manslaughter	0	0	1	0
Percent Cleared		33.33 %	Kidnapping/Abduction	0	0	1	0
Group A Crimes per 100	,000	813.4	Rape Sodomy	0	0	1	0
population			Sexual Assault w/Object	0	0	1	0
Arrest Overview			Fondling	0	0	1	0
Total Arrests		6	Incest	0	0	0	0
Adult Arrests		6	Statutory Rape Aggravated Assault	0 1	0	1	0
		_	Simple Assault	0	0		0
Juvenile Arrests		0	Intimidation	0	0	0	0
Unknown Age		0	Stalking	0	0	0	0
Arrests per 100,000 popula	ation	271.1	Commercial Sex Acts Involuntary Servitude	0	0	1	0
71110010 por 100,000 populo		27	Crimes Against Property	U	U	U	
Average number offenses/	incident	1.29					^
			Arson Bribery	(			_
Domestic Incident Victims			Burglary				_
Offense	Reported	Cleared	Counterfeiting/Forgery	(	0	0	0
Murder	0	0	Destruction/Damage/Vandalism	(			
Aggravated Assault	0	0	Embezzlement Extortion/Blackmail	(	1		
Simple Assault	0	0	False Pretenses		1		1
Intimidation	0	0	Credit Card/ATM Fraud				_
Stalking	0	0	Impersonation	(			_
Rape	0	0	Welfare Fraud	(			_
Sodomy	0	0	Wire Fraud Identity Theft	(			_
Sexual Assault w/Object	0	0	Hacking/Computer Invasion				
Fondling	0	0	Motor Vehicle Theft	4	1	1	. 0
Incest	0	0	Robbery	(	1		
Statutory Rape	0	0	Stolen Property Offenses Pocket-picking	1	1 -		1
Kidnapping/Abduction	0	0	Purse-snatching				
Total	0	0	Shoplifting				
			Theft From Building	3		0	0
Group B Arrests			Theft From Coin Machine	(	1	1	1
Offense	Adult	Juvenile	Theft From Motor Vehicle Theft of Motor Vehicle Parts	= = = = = = = = = = = = = = = = = = = =			
Bad Checks	0	0	All Other Larceny				
Curfew/Loitering/Vagrancy		0	Crimes Against Society				
Disorderly Conduct	0	0	Animal Cruelty	1	0	0	0
DUI	0	0	Drug/Narcotic Violations	0			
Family-Non Violent	0	0	Drug Equipment Violations	1	1		
Liquor Law Violations	0	0	Betting/Wagering	0			
Peeping Tom	0	0	Operating/Promoting Gambling Gambling Equipment Violations	0			
Trespass	0	0	Sports Tampering		_		
All Other Offenses	2	0	Pornography/Obscene Material	d			
Total Group B	2	0	Prostitution	O			1
-Otal Group B		J	Prostitution Assisting/Promoting	0			
			Purchasing Prostitution Weapon Law Violations	0	-		
			Total Group A Offenses	18			

# **Traill County Sheriff's Office – 2017**

2017 Population Estimat	e	6,240		Offer	ises	Arre	ests
Offense Overview			Group A Offenses	Reported	Cleared	Adult	Juvenile
Offense Total		172	Crimes Against Persons				
Number Cleared		66	Murder	0	0	0	0
Percent Cleared		38.37 %	Negligent Manslaughter	0	0	1	0
1 Cicciii Olcarca			Kidnapping/Abduction Rape	0 3	0	0	0
Group A Crimes per 100 population	,000	2,756.4	Sodomy Sexual Assault w/Object	0 1	0	1	0
Arrest Overview			Fondling Incest	3	0		0
Total Arrests		110	Statutory Rape	0	0	0	0
Adult Arrests		104	Aggravated Assault	1	1	1	0
Juvenile Arrests		6	Simple Assault	14	9	7	0
Unknown Age		0	Intimidation Stalking	5 3	2 0	2 0	0
o		· ·	Commercial Sex Acts	0	0	1	0
Arrests per 100,000 popula	ation	1,762.8	Involuntary Servitude	0	0	0	0
			Crimes Against Property				
Average number offenses/	incident	1.22	Arson		0 0	0	0
Domestic Incident			Bribery		0 0		
Victims			Burglary	18	8 0	0	0
Offense	Reported	Cleared	Counterfeiting/Forgery		3 0		
Murder	. 0	0	Destruction/Damage/Vandalism	15			0
Aggravated Assault	1	1	Embezzlement Extortion/Blackmail		0 0	0	0
Simple Assault	10	7	False Pretenses		1 0	_	
Intimidation	1	1	Credit Card/ATM Fraud	:	2 0	0	0
Stalking	. 1		Impersonation	(	0	0	0
Rape	1	0	Welfare Fraud	(	0		0
Sodomy	0	0	Wire Fraud Identity Theft		1 0	0	0
Sexual Assault w/Object	1	0	Hacking/Computer Invasion		0 0		1
Fondling	2	0	Motor Vehicle Theft		8 3	2	0
Incest	0	0	Robbery	(	0	0	0
	•		Stolen Property Offenses	:	1 0	0	0
Statutory Rape	0	0	Pocket-picking		0	0	
Kidnapping/Abduction	0	0	Purse-snatching Shoplifting		0 2 0	0	0
Total	17	9	Theft From Building	1:			
Cuarra D. Auranta			Theft From Coin Machine		1 0		
Group B Arrests			Theft From Motor Vehicle		5 1	0	0
Offense	Adult	Juvenile	Theft of Motor Vehicle Parts		1 0		
Bad Checks	0	0	All Other Larceny	1:	1 0	0	0
Curfew/Loitering/Vagrancy	0	0	Crimes Against Society				
Disorderly Conduct	0	0	Animal Cruelty	0			
DUI	41	0	Drug/Narcotic Violations	30			
Family-Non Violent	1	1	Drug Equipment Violations Betting/Wagering	28			
Liquor Law Violations	18	2	Operating/Promoting Gambling	0			
Peeping Tom	0	0	Gambling Equipment Violations	0			1
Trespass	0	0	Sports Tampering	0			
All Other Offenses	2	1	Pornography/Obscene Material	0			
Total Group B	62	4	Prostitution	0			
			Prostitution Assisting/Promoting Purchasing Prostitution	0			
			Weapon Law Violations	3		-	
			Total Group A Offenses	172			2
					<u> </u>		

## Walsh County Sheriff's Office – 2017

2017 Population Estimat	e	6,371		Offer	ses	Arre	ests
Offense Overview			Group A Offenses	Reported	Cleared	Adult	Juvenile
Offense Total		230	Crimes Against Persons				
Number Cleared		77	Murder	0	0		0
Percent Cleared		33.48 %	Negligent Manslaughter	0	0	_	0
			Kidnapping/Abduction Rape	2 5	2	2 2	0 0
Group A Crimes per 100 population	,000	3,610.1	Sodomy	0	0	0	0
			Sexual Assault w/Object Fondling	0 1	0		0 0
Arrest Overview			Incest	0	0	0	0
Total Arrests		180	Statutory Rape	1	0	0	0
Adult Arrests		146	Aggravated Assault	8	6		0
Juvenile Arrests		34	Simple Assault Intimidation	23 16	6 4		2 0
Unknown Age		0	Stalking	1	0	0	0
A		0.005.0	Commercial Sex Acts	0	0		0
Arrests per 100,000 popula	ation	2,825.3	Involuntary Servitude	0	0	0	0
Average number offenses/	incident	1.23	Crimes Against Property				
		_	Arson				
Domestic Incident			Bribery Burglary	22			1
Victims			Counterfeiting/Forgery		0 0		1
Offense	Reported	Cleared	Destruction/Damage/Vandalism	2:			2
Murder	0	0	Embezzlement		1 1		0
Aggravated Assault	2	2	Extortion/Blackmail		0		
Simple Assault	4	2	False Pretenses Credit Card/ATM Fraud		3 0 3 0		
Intimidation	5	3	Impersonation		5 0		
Stalking	0	0	Welfare Fraud		0	0	0
Rape	2	2	Wire Fraud	(	0	0	0
Sodomy	0	0	· · · · · · · · · · · · · · · · · · ·		0		
Sexual Assault w/Object	0	0	Hacking/Computer Invasion  Motor Vehicle Theft		9 0		
Fondling	0	0	Robbery		0 0		
Incest	0	0	Stolen Property Offenses		1 1	1	0
Statutory Rape	0	0	Pocket-picking	(	0	0	0
Kidnapping/Abduction	2	2	Purse-snatching		0		0
Total	15	11	Shoplifting Theft From Building		0		
		•	Theft From Coin Machine		1 1		
Group B Arrests			Theft From Motor Vehicle		1 0		1
Offense	Adult	Juvenile	Theft of Motor Vehicle Parts		1 0	0	0
Bad Checks	0	0	All Other Larceny	48	3 5	2	0
Curfew/Loitering/Vagrancy	0	0	Crimes Against Society				
Disorderly Conduct	3	12	Animal Cruelty	0			
DUI	58	0	Drug/Narcotic Violations	22			
Family-Non Violent	3	0	Drug Equipment Violations Betting/Wagering	26			
Liquor Law Violations	24	10		0			
Peeping Tom	0	0	Gambling Equipment Violations	0			
Trespass	2	0	Sports Tampering	0			
All Other Offenses	9	2	Pornography/Obscene Material	0			
Total Group B	99	24	Prostitution Prostitution Assisting/Promoting	0			0
			Purchasing Prostitution	0			
			Weapon Law Violations	3			
			Total Group A Offenses	230	77	47	10

## **Ward County Sheriff's Office – 2017**

2017 Population Estimate	•	15,604		Offer	ses	Arre	ests
Offense Overview			Group A Offenses	Reported	Cleared	Adult	Juvenile
Offense Total		544	Crimes Against Persons				
Number Cleared		236	Murder	0	0	0	0
Percent Cleared		43.38 %	Negligent Manslaughter	0	0	0	0
			Kidnapping/Abduction Rape	0 11	0	0 0	0
Group A Crimes per 100 population	,000	3,486.3	Sodomy	0	0	0	0
population			Sexual Assault w/Object	0	0	0	0
Arrest Overview			Fondling	8	3	2	0
Total Arrests		350	Incest Statutory Rape	0 2	0	0 1	0 0
Adult Arrests		289	Aggravated Assault	25	18	14	0
Juvenile Arrests		61	Simple Assault	78	45	22	9
Unknown Age		0	Intimidation	10	2	1	0
Olikilowii Age		O	Stalking Commercial Sex Acts	0 0	0	0 0	0
Arrests per 100,000 popula	ation	2,243.0	Involuntary Servitude	1	0	0	0
		_	Crimes Against Property				
Average number offenses/	incident	1.31	Arson	1	. 0	0	0
Domestic Incident			Bribery	(		0	
Victims			Burglary	58		6	
Offense	Reported	Cleared	Counterfeiting/Forgery Destruction/Damage/Vandalism	44		0	
Murder	0	0	Embezzlement	1		0	
Aggravated Assault	14	13		(		0	0
Simple Assault	38	17	False Pretenses	6		1	0
Intimidation	1	0	Credit Card/ATM Fraud	3		0	
Stalking	0	0	Impersonation Welfare Fraud	3		1 0	
Rape	5	1	Wire Fraud			0	
Sodomy	0	0	Identity Theft	(	0	0	0
Sexual Assault w/Object	0	0	Hacking/Computer Invasion	(		0	
Fondling	2	1	Motor Vehicle Theft Robbery	48		4	_
Incest	0	0	Stolen Property Offenses	12		9	
Statutory Rape	1	0	Pocket-picking	(		0	0
Kidnapping/Abduction	0	0	Purse-snatching	(	0	0	0
Total	61	32	Shoplifting	4	·]	2	
			Theft From Building Theft From Coin Machine	(		0	
Group B Arrests			Theft From Motor Vehicle	15	1	1	0
Offense	Adult	Juvenile	Theft of Motor Vehicle Parts	(		0	0
Bad Checks	0	0	All Other Larceny	60	3	1	1
Curfew/Loitering/Vagrancy	0	0	Crimes Against Society				
Disorderly Conduct	3	9	Animal Cruelty	1		0	
DUI	74	0	Drug/Narcotic Violations	61	56		
Family-Non Violent	4	0	Drug Equipment Violations Betting/Wagering	57			
Liquor Law Violations	23	12	Operating/Promoting Gambling	1	0	0	
Peeping Tom	0	0	Gambling Equipment Violations	0		0	
Trespass	8	0	Sports Tampering	0		0	_
All Other Offenses	39	15	Pornography/Obscene Material Prostitution	5 0	1 0	1	0
Total Group B	151	36	Prostitution Prostitution Assisting/Promoting	0		n	0
			Purchasing Prostitution	0		0	
			Weapon Law Violations	18		5	
			Total Group A Offenses	544	236	138	25

#### **Wells County Sheriff's Office – 2017**

2017 Population Estimate	•	1,785		Offen	ses	Arre	ests
Offense Overview			Group A Offenses	Reported	Cleared	Adult	Juvenile
Offense Total		29	Crimes Against Persons				
Number Cleared		2	Murder	0	0	0	0
Percent Cleared		6.90 %	Negligent Manslaughter	0	0	0	0
i ercent cleared			Kidnapping/Abduction Rape	0 0	0		0 0
Group A Crimes per 100 population	,000	1,624.6	Sodomy	0	0	0	0
population			Sexual Assault w/Object	0	0	0	0
Arrest Overview			Fondling	2	0	0	0
Total Arrests		6	Incest	0 1	0		0 0
Adult Arrests			Statutory Rape Aggravated Assault	0	0	0	0
		3	Simple Assault	1	0	0	0
Juvenile Arrests		1	Intimidation	1	0	0	0
Unknown Age		0	Stalking	1	0	0	0
Arrests per 100,000 popula	ation	336.1	Commercial Sex Acts Involuntary Servitude	0	0	0	0
Allosto per 100,000 popul	2011	000.1	Crimes Against Property	U	U	U	U
Average number offenses/	incident	1.32					
			Arson Bribery	(		0	
Domestic Incident Victims			Burglary				1
Offense	Reported	Cleared	Counterfeiting/Forgery	(	0	O	0
Murder	0		Destruction/Damage/Vandalism	2		1	
		0	Embezzlement	(		-	
Aggravated Assault	0	0	Extortion/Blackmail False Pretenses	(			
Simple Assault	0	_	Credit Card/ATM Fraud				
Intimidation	0	0	Impersonation	(	0	0	0
Stalking	0	0	Welfare Fraud	(	0	0	0
Rape	0	0	Wire Fraud	(			
Sodomy	0		Identity Theft Hacking/Computer Invasion	(			
Sexual Assault w/Object	0	0 0	Motor Vehicle Theft				
Fondling	1	_	Robbery	(		-	
Incest	0	0	Stolen Property Offenses	(	0	0	0
Statutory Rape	0	0	Pocket-picking	(			
Kidnapping/Abduction	0	0	Purse-snatching Shoplifting		T T	0	
Total	1	0	Theft From Building	1	1	1	1
Craum B Arrento			Theft From Coin Machine		0		
Group B Arrests			Theft From Motor Vehicle	(	0	0	0
Offense	Adult	Juvenile	Theft of Motor Vehicle Parts	(			
Bad Checks	0	0	All Other Larceny Crimes Against Society	2	2 0	0	0
Curfew/Loitering/Vagrancy		0					_
Disorderly Conduct	0	1	Animal Cruelty Drug/Narcotic Violations	0			
DUI	3	0	Drug Equipment Violations	5			
Family-Non Violent	0	0	Betting/Wagering	0			
Liquor Law Violations	0	0	Operating/Promoting Gambling	0	0	O	0
Peeping Tom	0	0	Gambling Equipment Violations	0			
Trespass	0	0	Sports Tampering	0			
All Other Offenses	0	0	Pornography/Obscene Material Prostitution	0	0	0	
Total Group B	3	1	Prostitution Assisting/Promoting	0			
			Purchasing Prostitution	0	0	O	0
			Weapon Law Violations	0			
			Total Group A Offenses	29	2	2	2 0

#### <u>Williams County Sheriff's Office – 2017</u>

2017 Population Estimate	•	4,777		Offen	ses	Arre	ests
Offense Overview			Group A Offenses	Reported	Cleared	Adult	Juvenile
Offense Total		535	Crimes Against Persons				
Number Cleared		221	Murder	0	0		0
Percent Cleared		41.31 %	Negligent Manslaughter	0	0	_	0
			Kidnapping/Abduction Rape	1 4	0	0 1	0
Group A Crimes per 100 population	,000	11,199.5	Sodomy	0	0	0	0
Arrest Overview			Sexual Assault w/Object Fondling	0 6	0		0 0
			Incest	0	0	0	0
Total Arrests			Statutory Rape Aggravated Assault	0 10	0 5		0 0
Adult Arrests		257	Simple Assault	35	25		0
Juvenile Arrests		21	Intimidation	16	4		0
Unknown Age		0	Stalking	0	0	0	0
Arrests per 100 000 penul	ation	E 010 C	Commercial Sex Acts	0	0		0
Arrests per 100,000 popula	atiOH	5,819.6	Involuntary Servitude	0	0	0	0
Average number offenses/	incident	1.29	Crimes Against Property				
			Arson	1			
Domestic Incident			Bribery Burglary	41			
Victims	_	<u> </u>	Counterfeiting/Forgery	2			
Offense	Reported	Cleared	Destruction/Damage/Vandalism	70			1
Murder	0	0	Embezzlement	(	0	0	0
Aggravated Assault	6	4	Extortion/Blackmail	(		0	
Simple Assault	27	22	False Pretenses	6			0
Intimidation	1	0	Credit Card/ATM Fraud Impersonation	12			0 0
Stalking	0	0	Welfare Fraud				
Rape	0	0	Wire Fraud				
Sodomy	0	0	Identity Theft	(	0	0	0
Sexual Assault w/Object	0	0	Hacking/Computer Invasion	(			1
Fondling	0	0	Motor Vehicle Theft	24			
Incest	0	0	Robbery Stolen Property Offenses	(			0
Statutory Rape	0	0	Pocket-picking				1
Kidnapping/Abduction	0	0	Purse-snatching	(	0	0	0
Total	34	26		(	0	0	0
			Theft From Building	3			
Group B Arrests			Theft From Coin Machine Theft From Motor Vehicle	12			1
Offense	Adult	Juvenile	Theft of Motor Vehicle Parts	12			
Bad Checks	0	0	All Other Larceny	109			
Curfew/Loitering/Vagrancy		0	Crimes Against Society				
Disorderly Conduct	3	5	Animal Cruelty	3	2	0	0
DUI	62	0	Drug/Narcotic Violations	84			
Family-Non Violent	0	0	Drug Equipment Violations	66	60	17	1
Liquor Law Violations	22	4	Betting/Wagering	0	0		
Peeping Tom	0	0	Operating/Promoting Gambling	0 0	0		
Trespass	1	0	Gambling Equipment Violations Sports Tampering	0	0		
All Other Offenses	24	-	Pornography/Obscene Material	3	0		
	24	3	Prostitution	0	0		
Total Group B	112	12	Prostitution Assisting/Promoting	0	0		1
			Purchasing Prostitution	0	0		1
			Weapon Law Violations Total Group A Offenses	535	12 <b>221</b>		9
			Total Group A Offenses	535	221	143	9

#### <u>Arnegard Police Department – 2017</u>

2017 Population Estimate	9	161		Offen	ses	Arre	ests
Offense Overview			Group A Offenses	Reported	Cleared	Adult	Juvenile
Offense Total		11	Crimes Against Persons				
Number Cleared		7	Murder	0	0	0	0
Percent Cleared		-	Negligent Manslaughter	0	0	_	0
Percent Cleared		63.64 %	Kidnapping/Abduction	0 0	0	_	0
Group A Crimes per 100 population	,000	6,832.3	Rape Sodomy	0	0		0
			Sexual Assault w/Object	0 0	0		0
Arrest Overview			Fondling Incest	0	0		0
Total Arrests		16	otatator, mape	0	0		0
Adult Arrests		16	Aggravated Assault Simple Assault	0	0		0
Juvenile Arrests		0	Intimidation	1 0	0		0
Unknown Age		0	Stalking	0	0	0	0
A 1 400 000		0.007.0	Commercial Sex Acts	0	0	_	0
Arrests per 100,000 popula	ation	9,937.9	Involuntary Servitude	0	0	0	0
Average number offenses/	incident	1.10	Crimes Against Property				
_			Arson	(			
Domestic Incident			Bribery Burglary	(	0 0		
Victims	<b>D</b> ( )	01 1	Counterfeiting/Forgery				
Offense	Reported	Cleared	Destruction/Damage/Vandalism		0		
Murder	0	0	Embezzlement	(	1		_
Aggravated Assault	0	0	Extortion/Blackmail	(			_
Simple Assault	0	0	False Pretenses Credit Card/ATM Fraud	4	2 2		
Intimidation	0	0	Impersonation		1 1		
Stalking	0	0	Welfare Fraud	(			_
Rape	0	0	Wire Fraud	(	0	0	0
Sodomy	0	0	Identity Theft		0		
Sexual Assault w/Object	0	0	Hacking/Computer Invasion  Motor Vehicle Theft	(			
Fondling	0	0	Robbery	(			_
Incest	0	0	Stolen Property Offenses		1		
Statutory Rape	0	0	Pocket-picking	(	0	O	0
Kidnapping/Abduction	0	0	Purse-snatching	(			
Total	0	0	Shoplifting	(			
			Theft From Building Theft From Coin Machine	(	0 0		
Group B Arrests			Theft From Motor Vehicle			1	_
Offense	Adult	Juvenile	Theft of Motor Vehicle Parts		0		
Bad Checks	0	0	All Other Larceny	1	L 0	0	0
Curfew/Loitering/Vagrancy	0	0	Crimes Against Society				
Disorderly Conduct	0	0	Animal Cruelty	0			
DUI	2	0	Drug/Narcotic Violations	3			
Family-Non Violent	0	0	Drug Equipment Violations		1		
Liquor Law Violations	3	0	Betting/Wagering Operating/Promoting Gambling	0			
Peeping Tom	0	0	Gambling Equipment Violations	0			
Trespass	0	0	Sports Tampering	0	0	0	
All Other Offenses	5	0	Pornography/Obscene Material	0			
Total Group B	10	0	Prostitution	0			1
		-	Prostitution Assisting/Promoting Purchasing Prostitution	0			
			Weapon Law Violations	0			-
			Total Group A Offenses	11			

# **Belfield Police Department – 2017**

2017 Population Estimate	•	1,055		Offen	ses	Arre	ests
Offense Overview			Group A Offenses	Reported	Cleared	Adult	Juvenile
Offense Total		52	Crimes Against Persons				
Number Cleared		32	Murder	0	0		0
Percent Cleared		61.54 %	Negligent Manslaughter	0	0	1	0
			Kidnapping/Abduction Rape	0 0	0	1	0
Group A Crimes per 100 population	,000	4,928.9	Sodomy	0	0	0	0
Arrest Overview			Sexual Assault w/Object Fondling	0 0	0	1	0 0
			Incest	0	0	0	0
Total Arrests		49	Statutory Rape Aggravated Assault	0 2	0	1	0 0
Adult Arrests		48	Simple Assault	9	7	5	1
Juvenile Arrests		1	Intimidation	1	1	1	0
Unknown Age		0	Stalking	0	0	0	0
Arresta par 100 000 papula	ntion	16115	Commercial Sex Acts	0	0	1	0
Arrests per 100,000 popula	atiOH	4,644.5	Involuntary Servitude	0	0	0	0
Average number offenses/	incident	1.18	Crimes Against Property				
			Arson	(			
Domestic Incident Victims			Bribery Burglary	(			1
	Danamad	Classad	Counterfeiting/Forgery				1
Offense	Reported	Cleared	Destruction/Damage/Vandalism	7			
Murder	0	0	Embezzlement	(	1		-
Aggravated Assault	2	2	Extortion/Blackmail	(	1		
Simple Assault	7	5	False Pretenses Credit Card/ATM Fraud	1			
Intimidation	1	1	Impersonation				
Stalking	0	0	Welfare Fraud	(			
Rape	0	0	Wire Fraud	(	0	0	0
Sodomy	0	0	Identity Theft	(			
Sexual Assault w/Object	0	0	Hacking/Computer Invasion	(			
Fondling	0	0	Motor Vehicle Theft Robbery	1			-
Incest	0	0	Stolen Property Offenses				
Statutory Rape	0	0	Pocket-picking	(	0	0	0
Kidnapping/Abduction	0	0	Purse-snatching	(	0	0	0
Total	10	8	Shoplifting	(	1		1
1111			Theft From Building Theft From Coin Machine	3			
Group B Arrests			Theft From Motor Vehicle	(		1	_
Offense	Adult	Juvenile	Theft of Motor Vehicle Parts				
Bad Checks	0	0	All Other Larceny	2			
Curfew/Loitering/Vagrancy		0	Crimes Against Society				
Disorderly Conduct	2	0	Animal Cruelty	0	0	0	0
DUI	13	0	Drug/Narcotic Violations	13	11	14	0
Family-Non Violent	0	0	Drug Equipment Violations	9			
Liquor Law Violations	0	0	Betting/Wagering	0	0		
Peeping Tom	0	0	Operating/Promoting Gambling Gambling Equipment Violations	0	0		
Trespass	0	0	Sports Tampering	0			
All Other Offenses	5	0	Pornography/Obscene Material	0			
		0	Prostitution	0	0	0	0
Total Group B	20	0	Prostitution Assisting/Promoting	0	0		_
			Purchasing Prostitution	0	0	0	
			Weapon Law Violations	52	3 <b>32</b>		
			Total Group A Offenses	52	32	28	1

# **Berthold Police Department – 2017**

2017 Population Estimat	е	502		Offer	ises	Arre	ests
Offense Overview			Group A Offenses	Reported	Cleared	Adult	Juvenile
Offense Total		89	Crimes Against Persons				
Number Cleared		74	Murder	0	0	0	0
Percent Cleared		83.15 %	Negligent Manslaughter	0	0	0	0
reiteill Glealeu		03.13 /6	Kidnapping/Abduction	0	0		0
Group A Crimes per 100 population	,000	17,729.1	Rape Sodomy	0	0	0	0
population			Sexual Assault w/Object	0	0	0	0
Arrest Overview			Fondling	1	0	0	0
Total Arrests		71	Incest Statutory Rape	0	0		0 0
Adult Arrests		70	Aggravated Assault	0	0	0	0
			Simple Assault	1	1	1	0
Juvenile Arrests		1	Intimidation	0	0	0	0
Unknown Age		0	Stalking	0	0	1	0
Arrests per 100,000 popul	ation	14,143.4	Commercial Sex Acts Involuntary Servitude	0	0		0 0
71110010 por 100,000 popul	allon	14,140.4	Crimes Against Property	U	U	U	U
Average number offenses	/incident	1.53			2		
			Arson Bribery		0 0		
Domestic Incident Victims			Burglary		2 0		1
Offense	Reported	Cleared	Counterfeiting/Forgery		2 0	0	0
			Destruction/Damage/Vandalism	:	2 0		0
Murder	0	0	Embezzlement		0	0	1
Aggravated Assault	0	0	Extortion/Blackmail False Pretenses		0 0		1
Simple Assault	0	0	Credit Card/ATM Fraud		1 1	1	0
Intimidation	0	0	Impersonation		0 0	0	0
Stalking	0	0	Welfare Fraud	(	0	0	0
Rape	0	0	Wire Fraud		0		1
Sodomy	0	0	Identity Theft		0 0		0
Sexual Assault w/Object	0	0	Hacking/Computer Invasion  Motor Vehicle Theft		2 0		1
Fondling	0	0	Robbery		0 0	0	0
Incest	0	0	Stolen Property Offenses	(	0	0	0
Statutory Rape	0	0	Pocket-picking	(	0	0	0
Kidnapping/Abduction	0	0	Purse-snatching		0 0	0	0
Total	0	0	Shoplifting Theft From Building		0 0		1
One on D. America			Theft From Coin Machine		0		
Group B Arrests			Theft From Motor Vehicle	(	0	0	0
Offense	Adult	Juvenile	Theft of Motor Vehicle Parts		0		
Bad Checks	1	0	All Other Larceny		0	0	0
Curfew/Loitering/Vagrancy	0	0	Crimes Against Society				
Disorderly Conduct	0	0	Animal Cruelty	0			
DUI	3	0	Drug/Narcotic Violations Drug Equipment Violations	32 42			
Family-Non Violent	0	0	Betting/Wagering	42		0	
Liquor Law Violations	0	0	Operating/Promoting Gambling	0		0	
Peeping Tom	0	0	Gambling Equipment Violations	O			
Trespass	0	0	Sports Tampering	0		0	
All Other Offenses	0	0	Pornography/Obscene Material Prostitution	0		0	
Total Group B	4	0	Prostitution Prostitution Assisting/Promoting			0	1
			Purchasing Prostitution	0			1
			Weapon Law Violations	3		2	0
			Total Group A Offenses	89	74	66	1

# <u>Beulah Police Department – 2017</u>

2017 Population Estimat	е	3,420		Offen	ses	Arre	ests
Offense Overview			Group A Offenses	Reported	Cleared	Adult	Juvenile
Offense Total		102	Crimes Against Persons				
Number Cleared		64	Murder	0	0		0
Percent Cleared		62.75 %	Negligent Manslaughter Kidnapping/Abduction	0 0	0		0
			Rape	0	0		0
Group A Crimes per 100 population	,000	2,982.5	Sodomy	0	0		0
Arrest Overview			Sexual Assault w/Object Fondling	0 8	0		0
			Incest	0	0		0
Total Arrests		109		0	0		0
Adult Arrests		92	Aggravated Assault	3 10	2 5	2 5	0
Juvenile Arrests		17	Simple Assault Intimidation	3	0		0
Unknown Age		0	Stalking	0	0		0
			Commercial Sex Acts	0	0	0	0
Arrests per 100,000 popul	ation	3,187.1	Involuntary Servitude	0	0	0	0
Average number offenses	/incident	1.59	Crimes Against Property				
Average number offenses	moidont	1.00	Arson	(			
Domestic Incident			Bribery	(			
Victims			Burglary Counterfeiting/Forgery	1 2			
Offense	Reported	Cleared	Destruction/Damage/Vandalism	2			
Murder	0	0	Embezzlement	(			
Aggravated Assault	3	2	Extortion/Blackmail	(	0	0	0
Simple Assault	6	4		1	. 1		_
Intimidation	0	0	Credit Card/ATM Fraud	1	1	1	
Stalking	0	0	Impersonation Welfare Fraud	(			
Rape	0	0	Wire Fraud	(			
Sodomy	0	0	Identity Theft	(			
Sexual Assault w/Object	0	0	Hacking/Computer Invasion	(	0	0	0
Fondling	8	0	Motor Vehicle Theft	(		1	1
Incest	0	0	Robbery Stalan Branarty Offenses	(		1	0
Statutory Rape	0	0	Stolen Property Offenses Pocket-picking	1			
Kidnapping/Abduction	0	0	Purse-snatching				
Total	17	6	Shoplifting	4	4	4	. 0
			Theft From Building	(	0		0
Group B Arrests			Theft From Coin Machine	(			
Offense	Adult	Juvenile	Theft From Motor Vehicle Theft of Motor Vehicle Parts	(			
Bad Checks	0	0	All Other Larceny	6			
Curfew/Loitering/Vagrancy		0	Crimes Against Society				
	, 0 5	0	Animal Cruelty	0	0	C	0
Disorderly Conduct		0	Drug/Narcotic Violations	25	23	1	
DUI Eamily Non Violent	30	0	Drug Equipment Violations	24	21		
Family-Non Violent	0	10	Betting/Wagering	0	0		
Liquor Law Violations	7	10	Operating/Fromoting dambing	0	0		
Peeping Tom	0	0	Gambling Equipment Violations Sports Tampering	0	0		
Trespass	0	0	Pornography/Obscene Material	2	0	1	
All Other Offenses	4	0	Prostitution	0	0		
Total Group B	46	11	Prostitution Assisting/Promoting	0	0	C	0
			Purchasing Prostitution	0	0	1	_
			Weapon Law Violations	3	2		_
			Total Group A Offenses	102	64	46	6

# **Bismarck Police Department – 2017**

2017 Population Estimat	е	74,397		Offen	ises	Arre	ests
Offense Overview			Group A Offenses	Reported	Cleared	Adult	Juvenile
Offense Total		7,175	Crimes Against Persons				
Number Cleared		3,811	Murder	0	0	0	0
Percent Cleared		53.11 %	Negligent Manslaughter	0	0	0	0
1 CICCIII Olcarca			Kidnapping/Abduction Rape	12 38	10 15	1 5	0
Group A Crimes per 100 population	,000	9,644.2	Sodomy Sexual Assault w/Object	3	0	0	0
Arrest Overview			Fondling Incest	48 0	19 0	6 0	1
Total Arrests		5,181	Statutory Rape	10	5	6	1
Adult Arrests		4,325	Aggravated Assault	178	115	69	9
Juvenile Arrests		856	Simple Assault Intimidation	950 144	642	287	52
Unknown Age		0	Stalking	144 15	89 0	43 0	10 0
			Commercial Sex Acts	0	0	0	0
Arrests per 100,000 popula	ation	6,964.0	Involuntary Servitude	0	0	0	0
			Crimes Against Property				
Average number offenses/	incident	1.24	Arson	5	5 4	3	2
Domestic Incident			Bribery	C		0	0
Victims			Burglary	325	52	21	6
Offense	Reported	Cleared	Counterfeiting/Forgery	210	1	35	
Murder	0	0	Destruction/Damage/Vandalism	597		62	28
Aggravated Assault	86	-	Embezzlement Extortion/Blackmail	45	1	19 0	3 0
Simple Assault	519	383	False Pretenses	217		74	3
Intimidation		19	Credit Card/ATM Fraud	120		7 .	1
	30		Impersonation	36	17	12	2
Stalking	6	0	Welfare Fraud	C	0	0	0
Rape	10	5	Wire Fraud	4	1	0	0
Sodomy	0	0	Identity Theft	103		10	2
Sexual Assault w/Object	1	1	Hacking/Computer Invasion  Motor Vehicle Theft	244		0 26	0 5
Fondling	10	6	Robbery	34	1	12	1
Incest	0	0	Stolen Property Offenses	72	50	42	1
Statutory Rape	2	2	Pocket-picking	C	0	0	0
Kidnapping/Abduction	9	8	Purse-snatching	1	1 -	0	0
Total	673	493	Shoplifting	877	1	571	123
			Theft From Building Theft From Coin Machine	326	1	46 0	6 0
Group B Arrests			Theft From Motor Vehicle	235		22	1
Offense	Adult	Juvenile	Theft of Motor Vehicle Parts	47	1	2	0
Bad Checks	0	0	All Other Larceny	432	86	53	4
Curfew/Loitering/Vagrancy	1	21	Crimes Against Society				
Disorderly Conduct	192	103	Animal Cruelty	11	8	6	0
DUI	662	0	Drug/Narcotic Violations	893			
Family-Non Violent	30	0	Drug Equipment Violations	797	703		
Liquor Law Violations	136	49	Betting/Wagering	0	0	0	
Peeping Tom	1	0	Operating/Promoting Gambling Gambling Equipment Violations	0	0	0	1
Trespass	222	13	Sports Tampering	0	0	-	
All Other Offenses	704	283	Pornography/Obscene Material	33	17	4	
Total Group B		469	Prostitution	0	0	16	
Total Group B	1,948	409	Prostitution Assisting/Promoting	0	0	0	
			Purchasing Prostitution	28	21	0	0
			Weapon Law Violations Total Group A Offenses	72 <b>7,175</b>			
			Total Group A Offerises	1,113	3,011	2,311	307

# <u>Bismarck State College – 2017</u>

2017 Population Estimat	е	N/A		Offer	ises	Arre	ests
Offense Overview			Group A Offenses	Reported	Cleared	Adult	Juvenile
Offense Total		0	Crimes Against Persons				
Number Cleared		0	Murder	0	0	0	0
Percent Cleared		0.00 %	Negligent Manslaughter	0	0	0	0
Percent Cleared		0.00 %	Kidnapping/Abduction	0 0	0	0	0
Group A Crimes per 100	,000	N/A	Rape Sodomy	0	0	0	0
population			Sexual Assault w/Object	0	0	0	0
Arrest Overview			Fondling	0	0	0	0
Total Arrests		0	Incest	0	0	0	0
			Statutory Rape Aggravated Assault	0 0	0	0	0
Adult Arrests		ŭ	Simple Assault	0	0	0	0
Juvenile Arrests		0	Intimidation	0	0	0	0
Unknown Age		0	Stalking	0	0	0	0
Arrests per 100,000 popul	ation	N/A	Commercial Sex Acts	0 0	0	0	0
Arrests per 100,000 popul	ation	IN/A	Involuntary Servitude Crimes Against Property	U	0	0	0
Average number offenses	incident/	0.00					
			Arson Bribery		0 0	0	
Domestic Incident Victims			Burglary				
Offense	Reported	Cleared	Counterfeiting/Forgery	(	0	O	0
Murder	0		Destruction/Damage/Vandalism		0	O	
	0	0	Embezzlement		0	0	1
Aggravated Assault	0	0	Extortion/Blackmail False Pretenses		0 0	0	1
Simple Assault Intimidation	0	0	Credit Card/ATM Fraud		0	0	
Stalking	0	0	Impersonation	(	0	O	0
, and the second	0	-	Welfare Fraud		0	O	1 1
Rape	0	0	Wire Fraud		0	0	1
Sodomy Sexual Assault w/Object	0	0	Identity Theft Hacking/Computer Invasion		0 0	0	
Fondling	0	0	Motor Vehicle Theft		0	0	
Incest	0	0	Robbery	(	0	O	0
Statutory Rape	0	0	Stolen Property Offenses		0	0	1
Kidnapping/Abduction	0	0	Pocket-picking Purse-snatching		0 0	0	0
Total	0	0	Shoplifting			0	
Total	U	Ū	Theft From Building	(	0	0	
Group B Arrests			Theft From Coin Machine	(	0	O	0
Offense	Adult	Juvenile	Theft From Motor Vehicle		0	0	1
			Theft of Motor Vehicle Parts All Other Larceny		0 0	0	
Bad Checks	0	0	Crimes Against Society		, 0		,
Curfew/Loitering/Vagrancy		0	Animal Cruelty	C	0	O	0
Disorderly Conduct	0	0 0	Drug/Narcotic Violations			0	
DUI	0		Drug Equipment Violations	C	0	O	0
Family-Non Violent	0	0	Betting/Wagering	C		0	
Liquor Law Violations	0	0	Operating/Promoting Gambling			0	
Peeping Tom Trespass	0	0 0	Gambling Equipment Violations Sports Tampering			0	0
Trespass All Other Offenses	0	0	Pornography/Obscene Material				0
	0	-	Prostitution	C	0	O	0
Total Group B	U	0	Prostitution Assisting/Promoting	C		0	1
			Purchasing Prostitution			0	
			Weapon Law Violations Total Group A Offenses	0		0	
			Total Gloup A Glicilaca				<u> </u>

#### **Bowman Police Department – 2017**

2017 Population Estimate	•	1,724		Offer	ses	Arre	ests
Offense Overview			Group A Offenses	Reported	Cleared	Adult	Juvenile
Offense Total		54	Crimes Against Persons				
Number Cleared		3	Murder	0	0		0
Percent Cleared		5.56 %	Negligent Manslaughter	0	0	1	0
			Kidnapping/Abduction Rape	0	0	1	0
Group A Crimes per 100 population	,000	3,132.3	Sodomy	0	0	1	0
population			Sexual Assault w/Object	0	0	1	0
Arrest Overview			Fondling Incest	0 1	0	0 0	0
Total Arrests		6	Statutory Rape	0	0	1	0
Adult Arrests		6	Aggravated Assault	1	0	0	0
Juvenile Arrests		0	Simple Assault	9	3		0
Unknown Age		0	Intimidation Stalking	0	0	0	0
3.			Commercial Sex Acts	0	0	1	0
Arrests per 100,000 popula	ation	348.0	Involuntary Servitude	0	0	0	0
Average number offenses/	incident	1.13	Crimes Against Property				
Average number offenses/	iriciaerit	1.13	Arson	(	0	0	0
Domestic Incident			Bribery		0		
Victims			Burglary Counterfeiting/Forgery		1 0 0 0		
Offense	Reported	Cleared	Destruction/Damage/Vandalism	13			
Murder	0	0	Embezzlement		0	0	0
Aggravated Assault	0	0	Extortion/Blackmail		0		_
Simple Assault	8	3	False Pretenses		1 0		
Intimidation	0	0	Credit Card/ATM Fraud Impersonation		0 1 0		_
Stalking	0	0	Welfare Fraud		0		_
Rape	0	0	Wire Fraud	(	0	0	0
Sodomy	0	0	Identity Theft		1 0		
Sexual Assault w/Object	0	0	Hacking/Computer Invasion  Motor Vehicle Theft		0 1 0		
Fondling	0	0	Robbery		0 0		_
Incest	1	0	Stolen Property Offenses	(	0	0	0
Statutory Rape	0	0	Pocket-picking	(	0	0	0
Kidnapping/Abduction	0	0	Purse-snatching		0		
Total	9	3	Shoplifting Theft From Building		1 0 1 0		
O D. A(-			Theft From Coin Machine		0		
Group B Arrests	_		Theft From Motor Vehicle	:	1 0	0	0
Offense	Adult	Juvenile	Theft of Motor Vehicle Parts		0		
Bad Checks	0	0	All Other Larceny		9 0	0	0
Curfew/Loitering/Vagrancy		0	Crimes Against Society				
Disorderly Conduct	2	0	Animal Cruelty Drug/Narcotic Violations	1			
DUI	0	0	Drug Equipment Violations	2			
Family-Non Violent	0	0	Betting/Wagering	0			
Liquor Law Violations	0	0	Operating/Promoting Gambling	C			
Peeping Tom -	0	0	Gambling Equipment Violations	0			_
Trespass	0	0	Sports Tampering Pornography/Obscene Material	0			
All Other Offenses	1	0	Prostitution				
Total Group B	3	0	Prostitution Assisting/Promoting	0	0	0	0
			Purchasing Prostitution	0			
			Weapon Law Violations	54			
			Total Group A Offenses	54	3	3	0

# **Burlington Police Department – 2017**

2017 Population Estimat	е	1,215		Offer	ses	Arre	ests
Offense Overview			Group A Offenses	Reported	Cleared	Adult	Juvenile
Offense Total		29	Crimes Against Persons				
Number Cleared		13	Murder	0	0	0	0
Percent Cleared		44.83 %	Negligent Manslaughter	0	0	0	0
i ercent Gleared			Kidnapping/Abduction Rape	0 1	0	0 0	0
Group A Crimes per 100 population	,000	2,386.8	Sodomy	0	0	0	0
population			Sexual Assault w/Object	0	0	0	0
Arrest Overview			Fondling	0	0	0	0
Total Arrests		46	Incest Statutory Rape	0 0	0	0 0	0
Adult Arrests		41	Aggravated Assault	1	1	1	0
		5	Simple Assault	2	2	1	1
Juvenile Arrests		_	Intimidation	1	0	0	0
Unknown Age		0	Stalking	0	0	0	0
Arrests per 100,000 popula	ation	3,786.0	Commercial Sex Acts Involuntary Servitude	0 0	0	0 0	0
7 2010 po. 100,000 popu		5,. 55.5	Crimes Against Property	U	0	U	U
Average number offenses/	incident	1.26	Arson		0	0	0
B (1.11.)			Bribery		0		
Domestic Incident Victims			Burglary			0	
Offense	Reported	Cleared	Counterfeiting/Forgery	(	0	0	0
Murder	0	0	Destruction/Damage/Vandalism	3	1	0	
Aggravated Assault	0	0	Embezzlement Extortion/Blackmail		0 0	0	
Simple Assault	1	1	False Pretenses			0	
Intimidation	0	0	Credit Card/ATM Fraud	:	0	0	0
Stalking	0	0	Impersonation	(	1	0	
Rape	1	0	Welfare Fraud	(	1	0	_
Sodomy	0		Wire Fraud Identity Theft		0 0	0	
Sexual Assault w/Object	0	0				0	
Fondling	0	0	Motor Vehicle Theft	:	0	0	0
Incest	0	0	Robbery	(		0	
Statutory Rape	0	0	Stolen Property Offenses		0	0	
Kidnapping/Abduction	0	0	Pocket-picking Purse-snatching			0	0
Total	2	1	Shoplifting		0	0	1
		•	Theft From Building	(	0	0	0
Group B Arrests			Theft From Coin Machine		0		
Offense	Adult	Juvenile	Theft From Motor Vehicle Theft of Motor Vehicle Parts				
Bad Checks	O Addit	0	All Other Larceny				
Curfew/Loitering/Vagrancy		0	Crimes Against Society				
Disorderly Conduct	3	0	Animal Cruelty	C	0	0	0
DUI	19	0	Drug/Narcotic Violations	7	6	6	
Family-Non Violent	0	2	Drug Equipment Violations	5	4	0	
Liquor Law Violations	3	2	Betting/Wagering	0	0	0	
Peeping Tom	0	0	Operating/Promoting Gambling Gambling Equipment Violations	0		0	
Trespass	0	0	Sports Tampering	0	0	0	
All Other Offenses	8	0	Pornography/Obscene Material	C	0	0	0
Total Group B	33	4	Prostitution	0	0	0	
Total Group D	33	7	Prostitution Assisting/Promoting	0	0	0	
			Purchasing Prostitution Weapon Law Violations	0	0	0	
			Total Group A Offenses	29	-	8	

#### <u>Carrington Police Department – 2017</u>

Offense   Total   Archive   Total   Archive   Agricultural   Archive   Archive   Agricultural   Archive   Archive   Agricultural   Archive   Agr	2017 Population Estimat	е	2,039		Offer	ises	Arre	ests
Murder   Cleared   6	Offense Overview			Group A Offenses	Reported	Cleared	Adult	Juvenile
Number Cleared	Offense Total		40	Crimes Against Persons				
Percent Cleared	Number Cleared		6					
Rape			_				1	
Second   S							1	
Arrest Overview		,000	1,961.7	Sodomy	0	0	0	0
Total Arrests	Arrest Overview			Fondling	1	0	0	0
Juvenile Arrests	Total Arrests		16		-		1	
Unknown Age	Adult Arrests		16	Aggravated Assault		0	0	0
Unknown Age	Juvenile Arrests		0				-	
Commercial Sex Acts   0   0   0   0   0   0   0   0   0	Unknown Age		0		-		1	
Arrests per 100,000 population   784.7	Oriki owi 7 kgo		Ŭ				1	
Arson	Arrests per 100,000 popula	ation	784.7		-		1	
Arson				Crimes Against Property				
Domestic Incident Victims	Average number offenses/	incident	1.29	Arson		0	0	0
Victims         Reported         Cleared Murder         Reported         Cleared Murder         Question (Simple Assault)	Domostic Incident							
Defense   Reported   Cleared   Destruction/Damage/Vandalism   4				Burglary	:	3 0	0	0
Destruction/Damage/Vandalism	Offense	Reported	Cleared					
Aggravated Assault 0 0 0   Citorion/Blackmail 0 0 0 0 0 0 0 0 0   Simple Assault 0 0 0   False Pretenses 2 1 1 1 0 0   Otalinidation 0 0 0   Credit Card/ATM Fraud 0 0 0 0 0 0 0   Stalking 0 0 0   Wire Fraud 0 0 0 0 0 0 0 0   Sodomy 0 0 0   Udentity Theft 0 0 0 0 0 0 0 0   Sexual Assault w/Object 0 0 0   Hacking/Computer Invasion 0 0 0 0 0 0   Fondling 0 0   Computer Invasion 0 0 0 0 0 0 0 0 0   Incest 0 0 0   Motor Vehicle Theft 1 0 0 0 0 0 0   Statutory Rape 0 0 0 0   Computer Invasion 0 0 0 0 0 0 0   Side the Computer Invasion 0 0 0 0 0 0 0 0 0 0   Statutory Rape 0 0 0 0   Computer Invasion 0 0 0 0 0 0 0 0 0   Side the Computer Invasion 0 0 0 0 0 0 0 0 0 0 0 0   Fondling 0 0 0 0 0 0 0 0 0 0 0 0 0 0 0 0 0 0 0	Murder		0	, , ,				
Simple Assault								
Intimidation		•	-	•			_	
Impersonation	,	•	_	Credit Card/ATM Fraud	(	0	0	0
Rape		•	Ĭ	Impersonation	:	1 0	0	0
Sodomy	Ĭ	•	_					1
Sexual Assault w/Object	· ·	_					_	1
Motor Vehicle Theft	,	•	0	•				1
Incest	•	•	0					1
Statutory Rape	_	•	Ĭ	Robbery	(	0	0	0
Note   Color   Color		•			:		_	1
Shoplifting   4	1 1	_						l I
Theft From Building				1				
Theft From Coin Machine	lotal	0	U				_	1
Offense         Adult         Juvenile         Theft of Motor Vehicle Parts         0         0         0           Bad Checks         0	Cuarra D. Armanta							
Bad Checks					:	2 0	0	0
Crimes Against Society   Conduct   Crimes Against Society	Offense	Adult	Juvenile	1				
Disorderly Conduct 3 0 0 0 0 0 0 0 0 0 0 0 0 0 0 0 0 0 0	Bad Checks	0	0	·		5 1	1	0
DUI         5         0         Drug/Narcotic Violations         2         1         1         0           Family-Non Violent         0 <td>Curfew/Loitering/Vagrancy</td> <td>0</td> <td>0</td> <td></td> <td></td> <td></td> <td></td> <td></td>	Curfew/Loitering/Vagrancy	0	0					
Drug Equipment Violations   2   2   2   2   0	Disorderly Conduct	3	0	•				
Earnily-Non Violent	DUI	5	0	1				
Liquor Law Violations       1       0         Peeping Tom       0       0         Trespass       1       0         All Other Offenses       0       0         Total Group B       10       0         Operating/Promoting Gambling       0       0       0         Sports Tampering       0       0       0       0         Pornography/Obscene Material       0       0       0       0         Prostitution       0       0       0       0         Prostitution Assisting/Promoting       0       0       0       0         Purchasing Prostitution       0       0       0       0         Weapon Law Violations       0       0       0       0	Family-Non Violent	0	0	1				
Peeping Tom         0 <th< td=""><td>Liquor Law Violations</td><td>1</td><td>0</td><td></td><td></td><td></td><td></td><td>l I</td></th<>	Liquor Law Violations	1	0					l I
All Other Offenses 0 0 0 Pronography/Obscene Material 0 0 0 0 0 0 0 0 0 0 0 0 0 0 0 0 0 0 0	Peeping Tom	0	0	Gambling Equipment Violations	C	0	0	0
Prostitution   0   0   0   0   0   0   0   0   0	Trespass	1	0	1				
Total Group B         10         0         Prostitution Assisting/Promoting         0         0         0         0         0           Purchasing Prostitution         0         0         0         0         0         0         0           Weapon Law Violations         0         0         0         0         0         0	All Other Offenses	0	0	1				1
Purchasing Prostitution 0 0 0 0 0 Weapon Law Violations 0 0 0 0	Total Group B	10	0					
Weapon Law Violations 0 0 0 0				1				
Total Group A Offenses 40 6 6 0								
					40	6	6	0

# **Cavalier Police Department – 2017**

2017 Population Estimat	е	1,231		Offer	ises	Arre	ests
Offense Overview			Group A Offenses	Reported	Cleared	Adult	Juvenile
Offense Total		35	Crimes Against Persons				
Number Cleared		7	Murder	0	0	0	0
Percent Cleared		20.00 %	Negligent Manslaughter	0	0	0	0
			Kidnapping/Abduction Rape	0 0	0		0
Group A Crimes per 100 population	,000	2,843.2	Sodomy	0	0	0	0
			Sexual Assault w/Object	0	0	0	0
Arrest Overview			Fondling Incest	1 0	0	0	0
Total Arrests		18	Statutory Rape	0	0	0	0
Adult Arrests		15	Aggravated Assault	1	0	0	0
Juvenile Arrests		3	Simple Assault Intimidation	3	2	2 0	0
Unknown Age		0	Stalking	1	0	0	0
			Commercial Sex Acts	0	0	0	0
Arrests per 100,000 popul	ation	1,462.2	Involuntary Servitude	0	0	0	0
Average number offenses	/incident	1.13	Crimes Against Property				
Average number offenses,	inolacin	1.10	Arson	(	0	0	
Domestic Incident			Bribery		0		
Victims			Burglary Counterfeiting/Forgery		0 0	0	
Offense	Reported	Cleared	Destruction/Damage/Vandalism			0	_
Murder	0	0	Embezzlement	(	0	0	0
Aggravated Assault	0	0	Extortion/Blackmail	(	0	0	
Simple Assault	2	2	False Pretenses		1 1	0	
Intimidation	0	0	Credit Card/ATM Fraud Impersonation		0 0	0	
Stalking	0	0	Welfare Fraud			0	
Rape	0	0	Wire Fraud	(	0	0	
Sodomy	0	0	Identity Theft	(	0	0	0
Sexual Assault w/Object	0	0	Hacking/Computer Invasion	(	0	0	
Fondling	1	0	Motor Vehicle Theft Robbery	2	0 0	0	
Incest	0	0	Stolen Property Offenses			0	
Statutory Rape	0	0	Pocket-picking		0	0	
Kidnapping/Abduction	0	0	Purse-snatching	(	0	O	0
Total	3	2	Shoplifting	3	3 2	1	1 1
			Theft From Building Theft From Coin Machine		0 0	0	
Group B Arrests			Theft From Motor Vehicle		0 0		
Offense	Adult	Juvenile	Theft of Motor Vehicle Parts		0	0	
Bad Checks	0	0	All Other Larceny	8	3 0	0	0
Curfew/Loitering/Vagrancy	, 0	0	Crimes Against Society				
Disorderly Conduct	2	1	Animal Cruelty	C	0	0	0
DUI	5	0	Drug/Narcotic Violations	1			
Family-Non Violent	1	0	Drug Equipment Violations	3		2	
Liquor Law Violations	1	0	Betting/Wagering Operating/Promoting Gambling	0		0	
Peeping Tom	0	0	Gambling Equipment Violations				
Trespass	0	0	Sports Tampering	O		0	
All Other Offenses	1	0	Pornography/Obscene Material	O		O	
Total Group B	10	1	Prostitution	0		0	
	-		Prostitution Assisting/Promoting Purchasing Prostitution	0		0	
			Weapon Law Violations	1		0	
			Total Group A Offenses	35	7	5	

# **Devils Lake Police Department – 2017**

2017 Population Estimat	е	7,344		Offer	ses	Arre	ests
Offense Overview			Group A Offenses	Reported	Cleared	Adult	Juvenile
Offense Total		906	Crimes Against Persons				
Number Cleared		574	Murder	0	0	0	0
Percent Cleared		63.36 %	Negligent Manslaughter	0	0	0	0
			Kidnapping/Abduction Rape	2 4	2	0 0	0 0
Group A Crimes per 100 population	,000	12,336.6	Sodomy	0	0	0	0
population			Sexual Assault w/Object	0	0	0	0
Arrest Overview			Fondling 	22	6	5	1
Total Arrests		921	Incest Statutory Rape	0 2	0	0 1	0 0
Adult Arrests		711	Aggravated Assault	17	13	14	1
Juvenile Arrests		210	Simple Assault	114	95	72	5
		_	Intimidation	13	13	5	5
Unknown Age		0	Stalking	6	0	0	0
Arrests per 100,000 popul	ation	12,540.8	Commercial Sex Acts Involuntary Servitude	0 0	0	0 0	0 0
		,	Crimes Against Property	Ü		U	Ü
Average number offenses	'incident	1.23	Arson		2 0	0	0
Domestic Incident			Bribery				
Victims			Burglary	5:	32	5	12
Offense	Reported	Cleared	Counterfeiting/Forgery	14		1	-
Murder	. 0	0	Destruction/Damage/Vandalism	105		17	
Aggravated Assault	7	6	Embezzlement Extortion/Blackmail	8		5 0	
Simple Assault	75	64		12		7	0
Intimidation	2	2	Credit Card/ATM Fraud	16	6	5	0
Stalking	1	0	Impersonation	(		0	
Rape	0	0	Welfare Fraud Wire Fraud	-		0	-
Sodomy	0		Identity Theft			0	-
Sexual Assault w/Object	0	0	Hacking/Computer Invasion			0	
Fondling	8	2	Motor Vehicle Theft	4:		8	
Incest	0	0	Robbery			2	1
Statutory Rape	0	0	Stolen Property Offenses Pocket-picking	9		5 0	
Kidnapping/Abduction	2	2	Purse-snatching			0	0
Total	95	76	Shoplifting	8:	70	73	21
			Theft From Building	40		9	
Group B Arrests			Theft From Coin Machine Theft From Motor Vehicle	53			1
Offense	Adult	Juvenile	Theft of Motor Vehicle Parts	5:		1 0	1
Bad Checks	2	0	All Other Larceny	89			
Curfew/Loitering/Vagrancy		6	Crimes Against Society				
Disorderly Conduct	45	45	Animal Cruelty	2	0	0	0
DUI	60	1	Drug/Narcotic Violations	92	92	81	. 20
Family-Non Violent	1	37	Drug Equipment Violations	88		41	
Liquor Law Violations	131	29	Betting/Wagering Operating/Promoting Gambling	0 0	0	0	
Peeping Tom	0	0	Gambling Equipment Violations	0			
Trespass	15	0	Sports Tampering	0	0	0	
All Other Offenses	79	4	Pornography/Obscene Material	2	2	1	1
Total Group B	333	122	Prostitution	0	0	0	-
	230	· <b>-</b>	Prostitution Assisting/Promoting Purchasing Prostitution	0 0	0	0	-
			Weapon Law Violations	4	4	0	
			Total Group A Offenses	906	574	378	
							I .

# <u>Dickinson Police Department – 2017</u>

2017 Population Estimat	е	23,967		Offer	ises	Arre	ests
Offense Overview			Group A Offenses	Reported	Cleared	Adult	Juvenile
Offense Total		1,190	Crimes Against Persons				
Number Cleared		542	Murder	0	0	0	0
Percent Cleared		45.55 %	Negligent Manslaughter	0	0	0	0
			Kidnapping/Abduction Rape	0 6	0 4	0 3	0
Group A Crimes per 100 population	,000	4,965.2	Sodomy	0	0	0	0
			Sexual Assault w/Object	0	0	0	0
Arrest Overview			Fondling Incest	11 0	6 0	4 0	4
Total Arrests		1,073	Statutory Rape	1	1	0	1
Adult Arrests			Aggravated Assault	31	20	16	1
Juvenile Arrests		139	Simple Assault	154	119	93	9
Unknown Age		0	Intimidation	30	24	9	3
Olikilowii Age		U	Stalking Commercial Sex Acts	8 0	8	7 0	0
Arrests per 100,000 popul	ation	4,477.0	Involuntary Servitude	0	0	0	0
			Crimes Against Property				
Average number offenses	incident	1.14	Arson	(	0	0	0
Domestic Incident			Bribery	(	0	0	0
Victims			Burglary	47		10	
Offense	Reported	Cleared	Counterfeiting/Forgery Destruction/Damage/Vandalism	13 167		4 21	-
Murder	0	0	Embezzlement		1 3	5	
Aggravated Assault	18	14	Extortion/Blackmail	1	1 1	0	
Simple Assault	105	84	False Pretenses	84		14	
Intimidation	10	9	Credit Card/ATM Fraud Impersonation		1 0 1 0	0	
Stalking	7	7	Welfare Fraud			0	1
Rape	3	3	Wire Fraud		0	0	
Sodomy	0	0	Identity Theft	26	5 9	6	0
Sexual Assault w/Object	0	0	Hacking/Computer Invasion	(		0	
Fondling	5	4	Motor Vehicle Theft Robbery	31	1 12 2 1	4 1	
Incest	0	0	Stolen Property Offenses		7 6	3	-
Statutory Rape	0	0	Pocket-picking	(	0	0	0
Kidnapping/Abduction	0	0	Purse-snatching		0	0	
Total	148	121	Shoplifting Theft From Building	38 150		26 23	
			Theft From Coin Machine		0 0	0	
Group B Arrests			Theft From Motor Vehicle	65	8	6	1
Offense	Adult	Juvenile	Theft of Motor Vehicle Parts		0	0	
Bad Checks	3	0	All Other Larceny	138	3 27	23	2
Curfew/Loitering/Vagrancy		2	Crimes Against Society				
Disorderly Conduct	47	14	Animal Cruelty Drug/Narcotic Violations	79		0 59	
DUI	121	0	Drug Equipment Violations	79		37	
Family-Non Violent	2	20	Betting/Wagering	0		0	
Liquor Law Violations	51	9	Operating/Promoting Gambling	0		0	
Peeping Tom	0	0	Gambling Equipment Violations	0 0		0	
Trespass	16	3	Sports Tampering Pornography/Obscene Material	2		1	0
All Other Offenses	311	44	Prostitution	0		0	
Total Group B	551	92	Prostitution Assisting/Promoting	0	0	0	
			Purchasing Prostitution	2		2	
			Weapon Law Violations Total Group A Offenses	14 1,190		5 <b>383</b>	
			Total Gloup A Oliciiscs	1,130	J-72	505	

#### **Ellendale Police Department – 2017**

2017 Population Estimate	9	1,269		Offer	ises	Arre	ests
Offense Overview			Group A Offenses	Reported	Cleared	Adult	Juvenile
Offense Total		21	Crimes Against Persons				
Number Cleared		13	Murder	0	0	0	0
Percent Cleared		61.90 %	Negligent Manslaughter	0	0	0	0
i ercent oleared			Kidnapping/Abduction Rape	0	0	0	0 0
Group A Crimes per 100 population	,000	1,654.8	Sodomy	0	0	0	0
population			Sexual Assault w/Object	0	0	0	0
Arrest Overview			Fondling	1 0	1	0	0
Total Arrests		15	Incest Statutory Rape	0	0	0 0	0 0
Adult Arrests		15	Aggravated Assault	2	2	2	0
Juvenile Arrests		0	Simple Assault	2	1	0	0
			Intimidation	0	0	1	0
Unknown Age		0	Stalking Commercial Sex Acts	1 0	1	1 0	0 0
Arrests per 100,000 popula	ation	1,182.0	Involuntary Servitude	0	0	0	0
			Crimes Against Property				-
Average number offenses/	incident	1.17	Arson		0	O	0
Demostic Incident			Bribery		0 0	0	
Domestic Incident Victims			Burglary	3	3 2	1	0
Offense	Reported	Cleared	Counterfeiting/Forgery	:	1 1	1	0
Murder	0	0	Destruction/Damage/Vandalism		0	0	
Aggravated Assault	2	2	Embezzlement Extortion/Blackmail		0 0	0	
Simple Assault	2	1	False Pretenses		0 0	0	
Intimidation	0	,	Credit Card/ATM Fraud		0	0	
Stalking	1	1	Impersonation	(	0	O	0
-	0	0	Welfare Fraud		0	0	
Rape Sodomy	0		Wire Fraud		0	0	
Sexual Assault w/Object	0	0	Identity Theft Hacking/Computer Invasion		0 0	0	
Fondling	1	1	Motor Vehicle Theft		0	0	
Incest	0	0	Robbery	(	0	O	0
	0	Ĭ	Stolen Property Offenses		0	0	
Statutory Rape Kidnapping/Abduction	0	0	Pocket-picking		0	0	
		0 <b>5</b>	Purse-snatching Shoplifting		0 0	0	
Total	6	э	Theft From Building		2 2	1	0
Group B Arrests			Theft From Coin Machine	(	0	O	0
	A 1 1		Theft From Motor Vehicle		0	0	
Offense	Adult	Juvenile	Theft of Motor Vehicle Parts		0 1 0	0	
Bad Checks	0	0	All Other Larceny Crimes Against Society	•	4 0	1	U
Curfew/Loitering/Vagrancy	0	0					
Disorderly Conduct	1	0	Animal Cruelty Drug/Narcotic Violations	1		0 1	
DUI	2	0	Drug Equipment Violations	1			
Family-Non Violent	0	0	Betting/Wagering	0		d	
Liquor Law Violations	0	0	Operating/Promoting Gambling	O	0	c	0
Peeping Tom	0	0	Gambling Equipment Violations	0		C	
Trespass	1	0	Sports Tampering Pornography/Obscene Material	0		C C	
All Other Offenses	1	0	Pornography/Obscene Material Prostitution				
Total Group B	5	0	Prostitution Assisting/Promoting				1
			Purchasing Prostitution	C		C	0
			Weapon Law Violations	1		1	0
			Total Group A Offenses	21	13	10	0

# **Emerado Police Department – 2017**

2017 Population Estimate	9	430		Offer	ses	Arre	ests
Offense Overview			Group A Offenses	Reported	Cleared	Adult	Juvenile
Offense Total		58	Crimes Against Persons				
Number Cleared		12	Murder	0	0	0	0
Percent Cleared		20.69 %	Negligent Manslaughter	0	0	0	0
r ercent Oleared			Kidnapping/Abduction Rape	0	0	0 0	0
Group A Crimes per 100 population	,000	13,488.4	Sodomy	0	0	0	0
population			Sexual Assault w/Object	1	0	0	0
Arrest Overview			Fondling	0	0	0	0
Total Arrests		16	Incest Statutory Rape	0 0	0	0	0
Adult Arrests			Aggravated Assault	0	0	0	0
		_	Simple Assault	3	1	1	0
Juvenile Arrests		0	Intimidation	2	1	1	0
Unknown Age		0	Stalking	7	0	0	0
Arrests per 100,000 popula	ation	3,720.9	Commercial Sex Acts Involuntary Servitude	0	0	0	0
Alledia per 100,000 popul	20011	0,720.0	Crimes Against Property	U	U	U	U
Average number offenses/	incident	1.09			<u> </u>		
			Arson Bribery		0 0	0	
Domestic Incident Victims			Burglary		0	0	
Offense	Reported	Cleared	Counterfeiting/Forgery	(	0	O	0
Murder			Destruction/Damage/Vandalism		5 1	0	_
	0	0	Embezzlement		0	0	_
Aggravated Assault	0	0 1	Extortion/Blackmail False Pretenses		0 0	0	_
Simple Assault	1	0	Credit Card/ATM Fraud			0	
Intimidation	0	ĭ	Impersonation	:	1 0	0	0
Stalking	0	0	Welfare Fraud	(	0	O	_
Rape	0	0	Wire Fraud		1 0	0	
Sodomy	0		Identity Theft Hacking/Computer Invasion		0 0	0	
Sexual Assault w/Object	0	0 0	Motor Vehicle Theft		2 2	1	
Fondling	0	Ĭ	Robbery		0	0	-
Incest	0	0	Stolen Property Offenses	(	0	O	0
Statutory Rape	0	0	Pocket-picking		0	0	
Kidnapping/Abduction	0	0	Purse-snatching Shoplifting	(	0 0	0	0
Total	1	1	Theft From Building		2 0	0	
Group B Arrests			Theft From Coin Machine		ı o	O	0
	A 1 1		Theft From Motor Vehicle		9 0		
Offense	Adult	Juvenile	Theft of Motor Vehicle Parts		0		_
Bad Checks	0	0	All Other Larceny Crimes Against Society	1:	1 0	0	0
Curfew/Loitering/Vagrancy		0				l a	
Disorderly Conduct	1	0	Animal Cruelty Drug/Narcotic Violations	3		2	
DUI	3	0	Drug Equipment Violations	3		2	
Family-Non Violent	0	0	Betting/Wagering	0		c	
Liquor Law Violations	1	0	Operating/Promoting Gambling	0	0	C	
Peeping Tom	0	0	Gambling Equipment Violations	0		C	
Trespass	0	0	Sports Tampering Pornography/Obscene Material	0		0	
All Other Offenses	1	0	Prostitution				_
Total Group B	6	0	Prostitution Assisting/Promoting	0		C	_
			Purchasing Prostitution	0		c	
			Weapon Law Violations	2		2	
			Total Group A Offenses	58	12	10	0

#### Fargo Police Department – 2017

2017 Population Estimat	е	123,430		Offen	ses	Arre	ests
Offense Overview			Group A Offenses	Reported	Cleared	Adult	Juvenile
Offense Total		9,960	Crimes Against Persons				
Number Cleared		3,904	Murder	3	3	2	0
Percent Cleared		39.20 %	Negligent Manslaughter	0	0	0	0
			Kidnapping/Abduction Rape	39 77	18 13	3 8	0 6
Group A Crimes per 100 population	,000	8,069.4	Sodomy	4	0	0	0
population			Sexual Assault w/Object	1	0	0	0
Arrest Overview			Fondling	81	10	2	9
Total Arrests		5,284	Incest Statutory Rape	3 26	3 5	0 4	1 1
Adult Arrests		4,468	Aggravated Assault	344	150	106	12
Juvenile Arrests		816	Simple Assault	1,390	592	283	105
			Intimidation	299	168	71	17
Unknown Age		0	Stalking Commercial Sex Acts	11 7	6 0	1 0	1 0
Arrests per 100,000 popul	ation	4,281.0	Involuntary Servitude	0	0	0	0
			Crimes Against Property				
Average number offenses	incident	1.21	Arson	10	) 2	1	0
Domestic Incident			Bribery	(		0	
Victims			Burglary	597		50	14
Offense	Reported	Cleared	Counterfeiting/Forgery	207 871		32 43	1 30
Murder	1	1	Destruction/Damage/Vandalism Embezzlement	22		43 6	0
Aggravated Assault	152	80	Extortion/Blackmail	(		0	0
Simple Assault	973	396	False Pretenses	177	7 43	44	2
Intimidation	75	50	Credit Card/ATM Fraud	49		0	1
Stalking	4	1	Impersonation Welfare Fraud	120		27 0	1 0
Rape	21	4	Wire Fraud	16		0	0
Sodomy	2	0	Identity Theft	114	13	9	1
Sexual Assault w/Object	1	0	Hacking/Computer Invasion	(		0	0
Fondling	17	3	Motor Vehicle Theft Robbery	309 68		19 15	10 5
Incest	3	3	Stolen Property Offenses	89		50	
Statutory Rape	13	4	Pocket-picking	(		0	0
Kidnapping/Abduction	26	14	Purse-snatching	(		0	0
Total	1,288	556		801		445	100
		•	Theft From Building Theft From Coin Machine	10		1 0	0
Group B Arrests			Theft From Motor Vehicle	451		21	2
Offense	Adult	Juvenile	Theft of Motor Vehicle Parts	21		0	0
Bad Checks	1	0	All Other Larceny	1,818	424	229	66
Curfew/Loitering/Vagrancy	0	6	Crimes Against Society				
Disorderly Conduct	128	93	Animal Cruelty	2	1	1	
DUI	658	0	Drug/Narcotic Violations Drug Equipment Violations	939 866	685 666	471 374	
Family-Non Violent	14	0	Betting/Wagering	0	000	0	
Liquor Law Violations	187	19	Operating/Promoting Gambling	1	1	1	0
Peeping Tom	0	0	Gambling Equipment Violations	0	0	0	1
Trespass	269	10	Sports Tampering Pornography/Obscene Material	0 22	0 6	0	0 2
All Other Offenses	858	223	Prostitution	0	0	0	
Total Group B	2,115	351	Prostitution Assisting/Promoting	2	0	0	
			Purchasing Prostitution	10	10	10	
			Weapon Law Violations	82	61	22	
			Total Group A Offenses	9,960	3,904	2,353	465

# <u>Fessenden Police Department – 2017</u>

2017 Population Estimat	e	462		Offer	ises	Arre	ests
Offense Overview			<b>Group A Offenses</b>	Reported	Cleared	Adult	Juvenile
Offense Total		4	Crimes Against Persons				
Number Cleared		1	Murder	0	0	0	0
Percent Cleared		25.00 %	Negligent Manslaughter	0	0	0	0
Percent Cleared		25.00 %	Kidnapping/Abduction	0	0	0	0
Group A Crimes per 100	,000	865.8	Rape Sodomy	0	0	0 0	0
population			Sexual Assault w/Object	0	0	0	0
Arrest Overview			Fondling	0	0	0	0
		_	Incest	0	0	0	0
Total Arrests		3	Statutory Rape	0	0	0	0
Adult Arrests		3	Aggravated Assault Simple Assault	0	0	0 0	0
Juvenile Arrests		0	Intimidation	0	0	0	0
Unknown Age		0	Stalking	0	0	0	0
			Commercial Sex Acts	0	0	0	0
Arrests per 100,000 popula	ation	649.4	Involuntary Servitude	0	0	0	0
Average number offenses/	(incident	1.00	Crimes Against Property				
Average number offenses/	incident	1.00	Arson	(	0	0	0
Domestic Incident			Bribery		0	0	1
Victims			Burglary		1 0	0	
Offense	Reported	Cleared	Counterfeiting/Forgery Destruction/Damage/Vandalism		0 0 1	0	0
Murder	0	0	Embezzlement			0	
Aggravated Assault	0	0	Extortion/Blackmail		0	0	0
Simple Assault	0	0	False Pretenses		0	0	0
Intimidation	0	0	Credit Card/ATM Fraud		0	0	0
Stalking	0	0	Impersonation Welfare Fraud		0	0	0
Rape	0	0	Wire Fraud		0 0	0	0
Sodomy	0	0	Identity Theft		0 0	0	
Sexual Assault w/Object	0	0	Hacking/Computer Invasion		0 0	0	0
Fondling	0	0	Motor Vehicle Theft		0	0	1
Incest	0	0	Robbery		0	0	0
Statutory Rape	0	0	Stolen Property Offenses Pocket-picking		0 0	0	0
Kidnapping/Abduction	0	0	Purse-snatching			0	0
Total	0	0	Shoplifting		0	0	0
			Theft From Building		0	0	0
Group B Arrests			Theft From Coin Machine		0	0	
Offense	Adult	Juvenile	Theft From Motor Vehicle Theft of Motor Vehicle Parts		0 0	0	0
Bad Checks	0	0	All Other Larceny		1 0	0	1
		0	Crimes Against Society				
Curfew/Loitering/Vagrancy		0	Animal Cruelty	(	0	0	0
Disorderly Conduct	0		Drug/Narcotic Violations			0	
DUI		0	Drug Equipment Violations	ď		0	0
Family-Non Violent	0	0	Betting/Wagering	C		0	0
Liquor Law Violations	0	0	Operating/Promoting Gambling	(		0	
Peeping Tom	0	0	Gambling Equipment Violations Sports Tampering	(		0	0
Trespass	0	0	Pornography/Obscene Material			0	0
All Other Offenses	1	0	Prostitution			0	0
Total Group B	2	0	Prostitution Assisting/Promoting	C	0	0	0
			Purchasing Prostitution	C		0	1
			Weapon Law Violations	(		0	0
			Total Group A Offenses	4	1	1	0

# **Grafton Police Department – 2017**

Offense   Colored   Colo	2017 Population Estimate	9	4,240		Offer	ises	Arre	ests
Number Cleared	Offense Overview			Group A Offenses	Reported	Cleared	Adult	Juvenile
Number Cleared	Offense Total		239	Crimes Against Persons				
Percent Cleared	Number Cleared		47					0
Group A Crimes per 100,000   5,636.8   Rape   2   0   0   0   0   0   0   0   0   0	Percent Cleared		19 67 %	1	1			0
Sodomy   S								0
Total Arrests		,000	5,636.8	Sodomy	0	0	0	0
Total Arrests   97	Arrest Overview				6	2		0 1
Adult Arrests  Juvenile Arrests  Unknown Age  0 Stalking  Commercial Sex Acts  Intimidation  Average number offenses/incident  Offense  Reported  Cleared  Murder  Aggravated Assault  3 Tespass  Intimidation  2 287.7  Commercial Sex Acts  Involuntary Servitude  Intimidation  Offense  Reported  Cleared  Murder  Aggravated Assault  3 Tespass  Offense  Reported  Cleared  Murder  Offense  Name  Offense  Offense  Offense  Offense  Offense  Offense  Offense  Offense  Adult  Destruction/Damage/Vandalism  Offense  Offen	Total Arrests		97					0
Juvenile Arrests								0
Unknown Age				Simple Assault	46	14	9	5
Arrests per 100,000 population 2,287.7  Average number offenses/incident 1.07    Domestic Incident Victims   Total   T			_					0
Arrests per 100,000 population   2,287.7   Average number offenses/incident   1.07   1.07   Arson   0   0   0   0   0   0	Unknown Age		0					0
Average number offenses/incident	Arrests per 100,000 popula	ation	2.287.7					0
Arson	7.11.0010 por 100,000 popul		_,		ı	0	U	U
Bribery   Burglary   20	Average number offenses/	incident	1.07					
Domestic Incident								_
Counterfeiting/Forgery				'			_	_
Destruction/Damage/Vandalism   33   1   0   0   0   0   0   0   0   0   0		Damantad	Classad	· ,				
Aggravated Assault   3					3:	3 1	0	1
Simple Assault			0		:			_
Stalking		3	1	•				_
Stalking	· ·	26	8					
Stalking	Intimidation	2	2	· ·				
Rape	Stalking	0	0				_	_
Sexual Assault w/Object   0	Rape	0	0	Wire Fraud		0	0	0
Fondling	Sodomy	0	0	1	(	0	0	0
Robbery	Sexual Assault w/Object	0	0		(			
Statutory Rape	Fondling	2	1				_	_
Statutory Rape   0	Incest	0	0	1 · · · · · · · · · · · · · · · · · · ·				
Formula	Statutory Rape	0	0	•			_	
Theft From Building	Kidnapping/Abduction	0	0					
Theft From Building		33	12	_		9 0	0	0
Group B Arrests         Theft From Motor Vehicle         2         0         0           Offense         Adult         Juvenile         Theft of Motor Vehicle Parts         0         0         0           Bad Checks         0         0         0         All Other Larceny         59         5         4           Curfew/Loitering/Vagrancy         0         1         All Other Larceny         59         5         4           DUI         20         0         Crimes Against Society         0         0         0         0           Family-Non Violent         0         0         Drug Equipment Violations         12         6         4           Drug Equipment Violations         12         8         5           Betting/Wagering         0         0         0           Operating/Promoting Gambling         0         0         0           Operating/Promoting Gambling         0         0         0           Trespass         1         0         0         0           All Other Offenses         12         1         0         0         0           Trespass         1         0         0         0         0         0				_	:	1 0	0	
Offense         Adult         Juvenile         Theft of Motor Vehicle Parts         2         0         0           Bad Checks         0	Group B Arrests					1		_
Bad Checks		Adult	luvonilo					
Crimes Against Society   Crimes Against Society								
Disorderly Conduct			0		J.	J 3	4	·
DUI 20 0   Drug/Narcotic Violations 12 6 4   Drug Equipment Violations 12 8 5   Betting/Wagering 0 0 0 0   Deeping Tom 0 0   Gambling Equipment Violations 0 0 0   Deeping Tom 1 0 0   Trespass 1 0 0   All Other Offenses 12 1   Total Group B 40 13   Drug/Narcotic Violations 12 6 4   Drug Equipment Violations 12 8 5   Betting/Wagering 0 0 0 0 0   Drug/Narcotic Violations 12 8 5   Betting/Wagering 0 0 0 0 0   Drug/Narcotic Violations 12 8 5   Betting/Promoting Gambling 0 0 0 0 0   Drug/Narcotic Violations 12 8 5   Betting/Promoting 0 0 0 0 0   Drug/Narcotic Violations 12 8 5   Betting/Promoting 0 0 0 0 0   Drug/Narcotic Violations 12 8 5   Drug Equipment Violations 12 8 5   Betting/Promoting 0 0 0 0   Drug/Narcotic Violations 12 8 5   Drug Equipment Violations 12 8   Drug Equipment Violations 12 8   Drug Equipment Violations 13   Drug Equipment Violations 14   Drug Equipment Violations 14   Drug Equipment Violations 15   Drug Equipment Violation			1					
Drug Equipment Violations   12   8   5	I	· ·		•				
Family-Non Violent		20	0					_
Liquor Law Violations       3       0       Operating/Promoting Gambling       0       0       0       0         Peeping Tom       0       0       Gambling Equipment Violations       0       0       0       0         Trespass       1       0       Sports Tampering       0       0       0       0         All Other Offenses       12       1       Promography/Obscene Material       0       0       0       0         Prostitution       0       0       0       0       0       0       0         Prostitution Assisting/Promoting       0       0       0       0       0       0	-	0	0					
Trespass         1         0         Sports Tampering         0	· ·	3	0		C	0	0	0
All Other Offenses 12 1  Total Group B 40 13   Pornography/Obscene Material 0 0 0 0 0 0 0 0 0 0 0 0 0 0 0 0 0 0 0	Peeping Tom	0	0				_	_
Total Group B 40 13 Prostitution Prostitution Assisting/Promoting 0 0 0 0	Trespass	1	0					
Total Group B 40 13 Prostitution Assisting/Promoting 0 0 0	All Other Offenses	12	1					
Prostitution Assisting/Promoting	Total Group B	40	13					
								_
Weapon Law Violations 2 1 1							1	0
				· · · · ·			32	12

#### **Grand Forks Police Department – 2017**

Offense Total	2017 Population Estimat	e	58,090		Offen	ises	Arre	ests
Number Cleared	Offense Overview			Group A Offenses	Reported	Cleared	Adult	Juvenile
Number Cleared	Offense Total		4.541	Crimes Against Persons				
Percent Cleared			•		0	0	0	0
Rape			·			-		0
Sadomy   3	reiteill Glealeu		29.49 /0					-
Arrest Overview		,000	7,817.2					0
Total Arrests	population				-	0	0	0
Total Arrests   1,960   Adult Arrests   1,960   Adult Arrests   1,578   Agravated Assault   122   65   57   2   2   2   2   2   3   3   6   4   2   2   3   3   4   4   4   4   4   4   4   4	Arrest Overview					-	1	2
Adult Arrests	Total Arrests		1 960					
Juvenile Arrests   382   Juvenile Arrests   382   Juvenile Arrests   150   192   126   30   Juvenile Arrests   150   192   126   30   Juvenile Arrests   150   Juvenile Arrest   150   Juv			•					
Dinknown Age			•	==				30
Arrests per 100,000 population 3,374.1  Average number offenses/incident 1.19  Domestic Incident Virtims				Intimidation	158	76	31	6
Arrests per 100,000 population 3,374.1	Unknown Age		0				_	0
Average number offenses/incident   1.19	Arrests per 100 000 popul	ation	3 37/1 1					
Arson	Arrests per 100,000 popul	ation	3,374.1		U	U	U	U
Domestic Incident Victims   Siribery   Domestic Incident Victims   Siribery   Domestic Incident Victims   Siribery   Domestic Incident   Siribery   Domestic Incident   Siribery   Domestic Incident   Siribery   Siribery	Average number offenses	incident	1.19			, -		
Burglary   268   32   31   22						1		
Offense         Reported         Cleared         Counterfeiting/Forgery         120         12         5         0           Murder         0         0         Destruction/Damage/Vandalism         576         60         20         9           Aggravated Assault         67         43         Extortion/Blackmail         4         0         0         0           Simple Assault         274         120         124         5         3         0           Intimidation         44         27         4         4         0         0         0         0           Stalking         74         4         4         76         14         7         0 </td <td></td> <td></td> <td></td> <td>· · · · · · · · · · · · · · · · · · ·</td> <td></td> <td></td> <td></td> <td></td>				· · · · · · · · · · · · · · · · · · ·				
Destruction/Damage/Vandalism   576   60   20   9   9   9   9   9   9   9   9   9		Papartad	Cleared	<b>e</b> ,		1		
Aggravated Assault 67 43   Extortion/Blackmail 4 0 0 0 0 0   O 0				Destruction/Damage/Vandalism	576	60	20	9
Simple Assault			-					
Intimidation				•				
Immersionation	·							
Welfare Fraud				· ·		1		0
Sodomy	•		Ĭ	Welfare Fraud	(	0	0	0
Sexual Assault w/Object         0         0         Hacking/Computer Invasion         6         0         0         0           Fondling         13         1         Motor Vehicle Theft         131         16         9         1           Incest         2         0         Nobbery         32         10         12         0           Statutory Rape         2         0         Nobbery         32         10         12         0           Kidnapping/Abduction         5         3         Perse-snatching         0 <t< td=""><td>1 '</td><td>9</td><td></td><td></td><td></td><td></td><td></td><td></td></t<>	1 '	9						
Motor Vehicle Theft   131   16   9   1	1	1		· ·				1
Robbery   32   10   12   10	•	_	0					
Statutory Rape   2			1					0
Note   Purse   Purse			Ĭ	Stolen Property Offenses	39	18	7	0
Shoplifting   339   189   166   555   167   167   167   168   168   169   16				Pocket-picking	(	0	0	0
Theft From Building	Kidnapping/Abduction	_		_			Ĭ	0
Theft From Coin Machine	Total	491	198					
Group B Arrests         Adult Juvenile         Theft From Motor Vehicle         255         7         3         0           Bad Checks         0 <td></td> <td></td> <td></td> <td>_</td> <td>132</td> <td></td> <td></td> <td></td>				_	132			
All Other Larceny   564   58   47   66	Group B Arrests				255			
Curfew/Loitering/Vagrancy   O   Total Group B   Total Group B   Total Group B   Crimes Against Society	Offense	Adult	Juvenile	Theft of Motor Vehicle Parts	39			0
Disorderly Conduct 271 86 DUI 134 1 Family-Non Violent 6 22 Liquor Law Violations 93 29 Peeping Tom 0 0 0 Trespass 63 0 All Other Offenses 170 39 Total Group B 737 187	Bad Checks	0	0		564	1 58	47	6
DUI         134         1           Family-Non Violent         6         22           Liquor Law Violations         93         29           Peeping Tom         0         0           Trespass         63         0           All Other Offenses         170         39           Total Group B         737         187           Total Group B         737         187           Drug/Narcotic Violations         274         234         168         52           Drug Equipment Violations         296         262         105         22           Betting/Wagering         0         0         0         0         0           Operating/Promoting Gambling         1         1         0         0         0           Sports Tampering         0         0         0         0         0         0           Prostitution         15         2         0         0         0         0           Prostitution Assisting/Promoting         1         1         0         0         0           Purchasing Prostitution         4         4         4         4         0           Weapon Law Violations         24	Curfew/Loitering/Vagrancy	0	10	Crimes Against Society				
Drug Equipment Violations   296   262   105   222	Disorderly Conduct	271	86	•				0
Eamily-Non Violent	DUI	134	1					
Liquor Law Violations       93       29       Operating/Promoting Gambling       1       1       0       0         Peeping Tom       0       0       0       0       0       0       0       0         Trespass       63       0	Family-Non Violent	6	22				105	
Peeping Tom         0 <th< td=""><td>Liquor Law Violations</td><td>93</td><td>29</td><td>C. C C</td><td></td><td></td><td>0</td><td>0</td></th<>	Liquor Law Violations	93	29	C. C C			0	0
All Other Offenses 170 39  Total Group B 737 187  Pornography/Obscene Material 13 1 0 0 0  Prostitution 15 2 0 0 0  Prostitution Assisting/Promoting 1 1 0 0 0  Purchasing Prostitution 4 4 4 0 0  Weapon Law Violations 24 19 13 2	Peeping Tom	0	0		0		0	0
Total Group B         737         187           Prostitution Assisting/Promoting Purchasing Prostitution         15         2         0         0           Prostitution Assisting/Promoting Purchasing Prostitution         1         1         1         0         0           Weapon Law Violations         24         19         13         2	Trespass	63	0					0
Total Group B         737         187         Prostitution Assisting/Promoting         1         1         0         0           Purchasing Prostitution         4         4         4         4         0           Weapon Law Violations         24         19         13         2	All Other Offenses	170	39					0
Purchasing Prostitution 4 4 4 0 Weapon Law Violations 24 19 13 2	Total Group B	737	187					
Weapon Law Violations 24 19 13 2								0
Total Group A Offenses 4,541 1,339 841 195								2
				Total Group A Offenses	4,541	1,339	841	195

# **Harvey Police Department – 2017**

2017 Population Estimat	е	1,737		Offer	ises	Arre	ests
Offense Overview			Group A Offenses	Reported	Cleared	Adult	Juvenile
Offense Total		81	Crimes Against Persons				
Number Cleared		15	Murder	0	0	0	0
Percent Cleared		18.52 %	Negligent Manslaughter	0	0	1	0
i ercent Gleared			Kidnapping/Abduction Rape	0 1	0	0	0
Group A Crimes per 100 population	,000	4,663.2	Sodomy Sexual Assault w/Object	0	0	1	0
Arrest Overview			Fondling Incest	2	0		0
Total Arrests		15	Statutory Rape	1	0	0	0
Adult Arrests		15	Aggravated Assault	1	1	1	0
Juvenile Arrests		0	Simple Assault	17	7	1	0
Unknown Age		0	Intimidation Stalking	9 4	0	0	0 0
o		· ·	Commercial Sex Acts	0	0	0	0
Arrests per 100,000 popula	ation	863.6	Involuntary Servitude	0	0	1	0
			Crimes Against Property				
Average number offenses/	incident	1.21	Arson		0 0	0	0
Domestic Incident			Bribery		0 0	0	1
Victims			Burglary	;	3 1	1	0
Offense	Reported	Cleared	Counterfeiting/Forgery	(	0	0	0
Murder	0	0	Destruction/Damage/Vandalism		3 0		1
	0		Embezzlement		0	0	1
Aggravated Assault	_	0 4	Extortion/Blackmail False Pretenses		0 0	_	1
Simple Assault	10	4	Credit Card/ATM Fraud		3 0		1
Intimidation	2	0	Impersonation		0		
Stalking	0	0	Welfare Fraud	(	0	0	0
Rape	0	0	Wire Fraud	(	0	0	1
Sodomy	0	0	Identity Theft		0		1
Sexual Assault w/Object	0	0	Hacking/Computer Invasion  Motor Vehicle Theft		0 0	0	
Fondling	1	0	Robbery		0 0		1
Incest	0	0	Stolen Property Offenses	(	0	0	0
Statutory Rape	0	0	Pocket-picking	(	0	0	0
Kidnapping/Abduction	0	0	Purse-snatching	(	0	0	1
Total	13	4	Shoplifting		2 0		1
			Theft From Building Theft From Coin Machine		0 0		
Group B Arrests			Theft From Motor Vehicle		1 0	_	
Offense	Adult	Juvenile	Theft of Motor Vehicle Parts		0		
Bad Checks	0	0	All Other Larceny	1	2 1	0	0
Curfew/Loitering/Vagrancy	. 0	0	Crimes Against Society				
Disorderly Conduct	0	0	Animal Cruelty	1	0	0	0
DUI	7	0	Drug/Narcotic Violations	3	2	1	0
Family-Non Violent	0	0	Drug Equipment Violations	3		2	
Liquor Law Violations	1	0	Betting/Wagering	0		0	
Peeping Tom	0	0	Operating/Promoting Gambling Gambling Equipment Violations	0		0	1
Trespass	0	0	Sports Tampering				1
All Other Offenses		0	Pornography/Obscene Material	1		0	
	1		Prostitution	O		0	0
Total Group B	9	0	Prostitution Assisting/Promoting	O		0	0
			Purchasing Prostitution	0		0	1
			Weapon Law Violations	0			
			Total Group A Offenses	81	15	6	0

# **Hazen Police Department\* – 2017**

2017 Population Estimat	е	2,424		Offer	ises	Arre	ests
Offense Overview			Group A Offenses	Reported	Cleared	Adult	Juvenile
Offense Total		0	Crimes Against Persons				
Number Cleared		0	Murder	0	0	0	0
Percent Cleared		0.00 %	Negligent Manslaughter	0	0	0	0
			Kidnapping/Abduction Rape	0	0	0	0
Group A Crimes per 100 population	,000	0.0	Sodomy	0	0	0	0
population			Sexual Assault w/Object	0	0	0	0
Arrest Overview			Fondling	0	0	0	0
Total Arrests		0	Incest Statutory Rape	0	0	0 0	0
Adult Arrests		0	Aggravated Assault	0	0	0	0
Juvenile Arrests		0	Simple Assault	0	0	0	0
Unknown Age		0	Intimidation	0	0	0	0
Olikilowii Age		U	Stalking Commercial Sex Acts	0	0	0 0	0
Arrests per 100,000 popul	ation	0.0	Involuntary Servitude	0	0	0	0
			Crimes Against Property				
Average number offenses	incident	0.00	Arson		0	0	0
Domestic Incident			Bribery	(	0	O	0
Victims			Burglary		0	0	
Offense	Reported	Cleared	Counterfeiting/Forgery Destruction/Damage/Vandalism		0 0	0	1
Murder	0	0	Embezzlement		0	0	
Aggravated Assault	0	0	Extortion/Blackmail	(	0	O	0
Simple Assault	0	0	False Pretenses		0	0	
Intimidation	0	0	Credit Card/ATM Fraud Impersonation		0 0	0	1
Stalking	0	0	Welfare Fraud			0	
Rape	0	0	Wire Fraud	(	0	O	0
Sodomy	0	0	Identity Theft		0	0	
Sexual Assault w/Object	0	1	Hacking/Computer Invasion  Motor Vehicle Theft		0 0	0	1
Fondling	0		Robbery		0 0	0	
Incest	0		Stolen Property Offenses		0	0	
Statutory Rape	0		Pocket-picking	(	0	0	1
Kidnapping/Abduction	0		Purse-snatching		0 0	0	0
Total	0	0	Shoplifting Theft From Building		0 0	0	
Craup B Arresta			Theft From Coin Machine		0		
Group B Arrests			Theft From Motor Vehicle		0	0	1
Offense	Adult	Juvenile	Theft of Motor Vehicle Parts		0 0	0	
Bad Checks	0		All Other Larceny Crimes Against Society		ט ע	U	10
Curfew/Loitering/Vagrancy		1					
Disorderly Conduct	0		Animal Cruelty Drug/Narcotic Violations			0	
DUI	0	1	Drug Equipment Violations	C		0	
Family-Non Violent	0		Betting/Wagering	C	0	O	0
Liquor Law Violations	0		Operating/Promoting Gambling	C		0	
Peeping Tom Trespass	0		Gambling Equipment Violations Sports Tampering			0	0
All Other Offenses	0		Pornography/Obscene Material			o	0
Total Group B	0		Prostitution	С		O	0
	- U	U	Prostitution Assisting/Promoting	C		0	1
*Reported Partial Year			Purchasing Prostitution Weapon Law Violations			0	
			Total Group A Offenses	0		0	
							لــــــــــــــــــــــــــــــــــــــ

#### <u>Hillsboro Police Department – 2017</u>

2017 Population Estimate	•	1,584		Offer	ises	Arre	ests
Offense Overview			Group A Offenses	Reported	Cleared	Adult	Juvenile
Offense Total		16	Crimes Against Persons				
Number Cleared		4	Murder	0	0	0	0
Percent Cleared		25.00 %	Negligent Manslaughter	0	0	0	0
i ercent Oleared			Kidnapping/Abduction Rape	0	0	0	0
Group A Crimes per 100	,000	1,010.1	Sodomy	0	0	0	0
population			Sexual Assault w/Object	0	0	0	0
Arrest Overview			Fondling	0	0	0	0
Total Arrests		5	Incest Statutany Bana	0	0	0	0
		5	Statutory Rape Aggravated Assault	0	0	0 0	0 0
Adult Arrests		· ·	Simple Assault	7	2	2	0
Juvenile Arrests		0	Intimidation	0	0	0	0
Unknown Age		0	Stalking	1	0	0	0
Arresta par 100 000 papula	ation	315.7	Commercial Sex Acts	0	0	0	0
Arrests per 100,000 popula	ation	315.7	Involuntary Servitude	0	0	0	0
Average number offenses/	incident	1.14	Crimes Against Property		,		
			Arson	(		0	
Domestic Incident			Bribery		0	0	
Victims			Burglary Counterfeiting/Forgery		0 0	0	
Offense	Reported	Cleared	Destruction/Damage/Vandalism		0	0	
Murder	0	0	Embezzlement	(	0	0	0
Aggravated Assault	0	0	Extortion/Blackmail		0	0	
Simple Assault	5	2	False Pretenses		1 1	1	
Intimidation	0	0	Credit Card/ATM Fraud Impersonation		0 0	0	
Stalking	0	0	Welfare Fraud				
Rape	0	0	Wire Fraud		0	0	
Sodomy	0	0	Identity Theft	(	0	0	0
Sexual Assault w/Object	0	0	Hacking/Computer Invasion		0	0	
Fondling	0	0	Motor Vehicle Theft			0	-
Incest	0	0	Robbery Stolen Property Offenses		0 0	0	
Statutory Rape	0	0	Pocket-picking		0 0	0	
Kidnapping/Abduction	0	0	Purse-snatching		0	0	
Total	5	2	Shoplifting	(	0	0	0
			Theft From Building		1 0	0	
Group B Arrests			Theft From Coin Machine Theft From Motor Vehicle		0	0	
Offense	Adult	Juvenile	Theft of Motor Vehicle Parts		0 0	0	
Bad Checks	0	0	All Other Larceny		2 0	0	
Curfew/Loitering/Vagrancy		0	Crimes Against Society				
Disorderly Conduct	0	0	Animal Cruelty	C	0	O	0
DUI	0	0	Drug/Narcotic Violations	C		o	
Family-Non Violent	0	0	Drug Equipment Violations	1	. 1	1	. 0
Liquor Law Violations	1	0	Betting/Wagering	С		0	
l '			Operating/Promoting Gambling	C		0	
Peeping Tom	0	0 0	Gambling Equipment Violations Sports Tampering			0	
Trespass		Ĭ	Pornography/Obscene Material			0	
All Other Offenses	0	0	Prostitution	c		0	0
Total Group B	1	0	Prostitution Assisting/Promoting	С	0	0	0
			Purchasing Prostitution	C		0	
			Weapon Law Violations	16		0 4	
			Total Group A Offenses	10	' 4	4	<u> </u>

# <u>Jamestown Police Department – 2017</u>

Offense Overview  Offense Total  Number Cleared  Percent Cleared  Group A Crimes per 100,000 population  Arrest Overview  Total Arrests  Juvenile Arrests  Juvenile Arrests  Average number offenses/incident  Victims  Offense  Murder  Arest Domestic Incident Victims  Offense  Murder  Rape  Arrest Overview  Average number offenses/incident  Domestic Incident Victims  Offense  Murder  Aggravated Assault  Arson  Bribery  Burglary  Counterfeiting/ Destruction/Da  Embezzlement Extortion/Black False Pretenses  Crimes Again  Arson  Bribery  Burglary  Counterfeiting/ Destruction/Da  Embezzlement Extortion/Black False Pretenses  Credit Card/ATI Impersonation  Welfare Fraud Wire Fraud Wire Fraud Sodomy  Sexual Assault w/Object Fondling Incest  Offense  Offense  Offense  Arson  Bribery Burglary  Counterfeiting/ Destruction/Black False Pretenses  Credit Card/ATI Impersonation Welfare Fraud Wire Fraud Wire Fraud Wire Fraud Wire Fraud Wire Fraud Wire Fraud Motor Vehicle T Robbery Stolen Property	1	Cleared  1 0 0 2 1 0 2 1 1 0 1 1 0 3 1 1 0 1 1 1 0 1 1 1 0 1 1 1 0 1 1 1 1	0 2 0 0 0 1 1 1	Juvenile 0 0 0 0 0 1 0 0 2 0 0 0 0 0 0 0 0 0 0 0
Number Cleared Percent Cleared Arrest Overview  Total Arrests Juvenile Arrests Unknown Age Average number offenses/incident Victims  Offense Murder Magravated Assault Murder Arson Murder Megligent Mans Kidnapping/Abc Rape Sodomy Sexual Assault Intimidation Stalking Murder Magravated Assault Murder Megligent Mans Kidnapping/Abc Rape Aggravated Ass Simple Assault Intimidation Stalking Murder  Negligent Mans Kidnapping/Abc Rape Aggravated Ass Simple Assault Intimidation  Stalking Murder  Negligent Mans Kidnapping/Abc Rape Aggravated Ass Simple Assault Intimidation Stalking Commercial Sex Involuntary Sen Crimes Again Arson  Bribery Burglary Counterfeiting/ Destruction/Da Extortion/Black Extortion/Black Extortion/Black Imple Assault Murder  Arson  Arson  Arson  False Pretenses Credit Card/ATI Impersonation Welfare Fraud Wire Fraud Wort Vehicle Ta Robbery Stolen Property	aughter 0 uction 0 12 5 r/Object 0 4 uult 36 212 44 15 Acts 0 itude 0	0 0 2 1 0 1 0 2 21 118 31	0 0 2 0 0 0 0 1 1 14	0 0 0 1 0 2
Percent Cleared 43.41 % Group A Crimes per 100,000 population 8,251.8  Arrest Overview Fondling Incest Statutory Rape Adult Arrests 853 Juvenile Arrests 1,052 Adult Arrests 199 Unknown Age 0 Stalking Commercial Sex Involuntary Sen Stalking Commercial Sex Involuntary Sen Simple Assault Intimidation Intimi	aughter 0 uction 0 12 5 f/Object 0 8 0 4 uult 36 212 44 15 Acts 0 itude 0	0 0 2 1 0 1 0 2 21 118 31	0 0 2 0 0 0 0 1 1 14	0 0 0 1 0 2
Percent Cleared 43.41 % Kidnapping/Abo Kidnapping/Abo Rape Sodomy Sexual Assault v Fondling Incest Statutory Rape Aggravated Assault Intimidation Stalking Commercial Sex Involuntary Sen Pomestic Incident Victims Reported Cleared Murder Aggravated Assault 117 77 Intimidation Stalking Aggravated Assault 117 77 Intimidation Stalking Aggravated Assault 117 77 Intimidation Stalking Aggravated Assault Intimidation Stalking Commercial Sex Involuntary Sen Pomestic Incident Victims Simple Assault 117 77 Intimidation Stalking 4 0 Kagpay 1 1 Credit Card/ATI Impersonation Welfare Fraud Wire Fraud Identity Theft Hacking/Computation Sexual Assault w/Object 0 0 0 0 Hacking/Computation Sexua	uction 0 12 5 7/Object 0 8 0 4 ult 36 212 44 15 Acts 0 itude 0	0 2 1 0 1 0 2 21 118 31	0 2 0 0 0 1 1 1	0 0 1 0 2 0
Group A Crimes per 100,000 population  Arrest Overview  Total Arrests 1,052 Adult Arrests 853 Juvenile Arrests 199 Unknown Age 0 Stalking Commercial Sex Involuntary Sen Average number offenses/incident Victims  Offense Reported Cleared Murder 1 Aggravated Assault 117 77 Intimidation 16 11 Stalking 4 QRape Assault 117 77 Intimidation 16 11 Stalking 4 QRape 3 1 Sodomy 1 QRape 3 1 Gentlement 1 Stalking 1 QRape	12 5 7/Object 0 8 0 4 ult 36 212 44 15 Acts 0 itude 0	2 1 0 1 0 2 21 118 31	2 0 0 0 1 1 14	0 1 0 2 0
Arrest Overview  Total Arrests Adult Arrests Juvenile Arrests Unknown Age  Arrests per 100,000 population  Average number offenses/incident Victims  Offense Murder Aggravated Assault Aggravated Assault Intimidation Stalking Commercial Sex Involuntary Sen  Crimes Again  Arson Bribery Burglary Counterfeiting/ Destruction/Da Embezzlement Extortion/Black False Pretenses Credit Card/ATI Impersonation Welfare Fraud Wire Fraud Sodomy Sexual Assault w/Object Fondling Incest  Sodomy Sexual Assault w/Object Fondling Incest  Sodomy Sexual Assault w/Object Fondling Incest  Sodomy Sexual Assault w/Object O O O O O O O O O O O O O O O O O O O	7/Object 0 8 0 4 ult 36 212 44 15 Acts 0 itude 0	1 0 1 0 2 21 118 31	0 0 0 1 1 1	1 0 2 0
Arrest Overview  Total Arrests Adult Arrests Juvenile Arrests Unknown Age  Arrests per 100,000 population Average number offenses/incident Victims  Offense Reported Murder Aggravated Assault Aggravated Assault Arson Bribery Burglary Counterfeiting/ Destruction/Da Embezzlement Extortion/Black False Pretenses Credit Card/ATI Impersonation Welfare Fraud Sodomy Sexual Assault w/Object Fondling Incest  Fondling Incest Statutory Rape Aggravated Assault Intimidation Stalking Commercial Sex Involuntary Sen Crimes Again Arson Bribery Burglary Counterfeiting/ Destruction/Da Embezzlement Extortion/Black False Pretenses Credit Card/ATI Impersonation Welfare Fraud Wire Fraud Identity Theft Hacking/Compt. Motor Vehicle To Robbery Stolen Property Stolen Property	8 0 4 uult 36 212 44 15 Acts 0 itude 0	1 0 2 21 118 31	0 1 1 14	2 0
Adult Arrests Adult Arrests Juvenile Arrests Juvenile Arrests Unknown Age  Arrests per 100,000 population  Average number offenses/incident  Domestic Incident Victims  Offense Reported Murder Aggravated Assault Arson Bribery Burglary Counterfeiting/ Destruction/Da Embezzlement Extortion/Black False Pretenses Credit Card/ATI Impersonation Welfare Fraud Sodomy Sexual Assault w/Object Fondling Incest  1,052 Statutory Rape Aggravated Assault Intimidation Stalking Commercial Sex Involuntary Sen Crimes Again Arson Bribery Burglary Counterfeiting/ Destruction/Da Embezzlement Extortion/Black False Pretenses Credit Card/ATI Impersonation Welfare Fraud Wire Fraud Identity Theft Hacking/Compt. Motor Vehicle To Robbery Stolen Property	4 212 44 15 Acts 0 itude 0	2 21 118 31	1 14	
Adult Arrests Juvenile Arrests Juvenile Arrests  Unknown Age  Arrests per 100,000 population  Average number offenses/incident  Offense  Murder  Aggravated Assault  Arson  Bribery  Burglary  Counterfeiting/ Destruction/Da  Embezzlement  Extortion/Black False Pretenses  Credit Card/ATI Impersonation  Wire Fraud Sodomy  Sexual Assault w/Object  Fondling Incest  Aggravated Assault  10  Aggravated Assault  11  Aggravated Assault  11  Torounterfeiting/ Destruction/Da Embezzlement Extortion/Black False Pretenses Credit Card/ATI Impersonation Welfare Fraud Wire Fraud Identity Theft Hacking/Compt. Motor Vehicle Torobbery Stolen Property Stolen Property	ult 36 212 44 15 Acts 0 itude 0	21 118 31	14	U
Juvenile Arrests  Unknown Age  Arrests per 100,000 population  Average number offenses/incident  Domestic Incident Victims  Offense  Murder  Aggravated Assault  Simple Assault  Arson  Bribery  Burglary  Counterfeiting/ Destruction/Da  Embezzlement  Extortion/Black False Pretenses  Credit Card/ATI Impersonation  Welfare Fraud  Sodomy  Sexual Assault w/Object  Fondling Incest  Simple Assault Intimidation  Stalking  Commercial Sex  Involuntary Sen  Crimes Again  Arson  Bribery  Burglary  Counterfeiting/ Destruction/Da  Embezzlement  Extortion/Black False Pretenses  Credit Card/ATI Impersonation Welfare Fraud Wire Fraud Identity Theft Hacking/Compt. Motor Vehicle To Robbery Stolen Property	212 44 15 Acts 0 itude 0	118 31		2
Unknown Age 0 Stalking Commercial Sex Involuntary Sens Arrests per 100,000 population 6,813.9  Average number offenses/incident 1.16  Domestic Incident Victims	15 Acts 0 itude 0			12
Arrests per 100,000 population 6,813.9  Average number offenses/incident 1.16  Domestic Incident Victims  Offense Reported Cleared Murder 1 1 1 Aggravated Assault 16 12 Simple Assault 117 77 Intimidation 16 11 Stalking 4 0 Rape 3 1 Sodomy 1 0 Sexual Assault w/Object 0 0 Fondling 1 1 1 1 1 1 1 1 1 1 1 1 1 1 1 1 1 1 1	Acts 0 itude 0	0	13	3
Average number offenses/incident  Domestic Incident Victims  Offense  Reported  Murder  Aggravated Assault  Simple Assault  Stalking  Rape  Sodomy  Sexual Assault w/Object  Fondling  Involuntary Sent  Crimes Again  Arson  Bribery  Burglary  Counterfeiting/ Destruction/Da  Embezzlement  Extortion/Black False Pretenses  Credit Card/ATI Impersonation Welfare Fraud Wire Fraud Identity Theft Hacking/Compt. Motor Vehicle To Robbery Stolen Property Stolen Property	itude 0		0	0
Average number offenses/incident    Domestic Incident Victims		0		0
Average number offenses/incident    Domestic Incident Victims   Bribery	st Property	0	0	0
Domestic Incident Victims  Offense Reported Cleared Murder 1 1 1 Aggravated Assault 117 77 Intimidation 16 11 Stalking 4 0 Rape 3 1 Sodomy 1 0 Sexual Assault w/Object 0 0 Fondling 10 10 10 10 10 10 10 10 10 10 10 10 10				
Victims  Offense Reported Cleared  Murder 1 1 1 Aggravated Assault 16 12 Simple Assault 117 77 Intimidation 16 11 Stalking 4 0 Rape 3 1 Sodomy 1 0 Sexual Assault w/Object 0 0 Fondling 10 10 Incest 0 0  Burglary Counterfeiting/Destruction/Da Embezzlement Extortion/Black False Pretenses Credit Card/ATI Impersonation Welfare Fraud Wire Fraud Identity Theft Hacking/Computation Motor Vehicle Tallows Counterfeiting/Destruction/Da Embezzlement Extortion/Black False Pretenses Credit Card/ATI Impersonation Welfare Fraud Wire Fraud Identity Theft Hacking/Computation Motor Vehicle Tallows Counterfeiting/Destruction/Da Embezzlement Extortion/Black False Pretenses Credit Card/ATI Impersonation Welfare Fraud Wire Fraud Identity Theft Hacking/Computation Motor Vehicle Tallows Counterfeiting/Destruction/Da Embezzlement Extortion/Black False Pretenses Credit Card/ATI Impersonation Welfare Fraud Wire Fraud Identity Theft Hacking/Computation Counterfeiting/Destruction/Da Embezzlement Extortion/Black False Pretenses Credit Card/ATI Impersonation Welfare Fraud Wire Fraud Identity Theft Hacking/Computation Counterfeiting/Destruction/Da Embezzlement Extortion/Black False Pretenses Credit Card/ATI Impersonation Welfare Fraud Wire Fraud Identity Theft Hacking/Computation Counterfeiting/Destruction/Da Embezzlement Extortion/Black False Pretenses Credit Card/ATI Impersonation Welfare Fraud Wire Fraud Identity Theft Hacking/Computation Counterfeiting/Destruction/Da Embezzlement Extortion/Black False Pretenses Credit Card/ATI Impersonation Welfare Fraud Wire Fraud Identity Theft Hacking/Computation Counterfeiting/Destruction/Da Embezzlement Counterfeiting/Dest	:			
Offense Reported Cleared  Murder 1 1 1 Aggravated Assault 16 12 Simple Assault 117 77 Intimidation 16 11 Stalking 4 0 Rape 3 1 Sodomy 1 0 Sexual Assault w/Object 0 0 Fondling 10 Incest 0 Counterfeiting/ Destruction/Da Embezzlement Extortion/Black False Pretenses Credit Card/ATI Impersonation Welfare Fraud Wire Fraud Identity Theft Hacking/Computation Notor Vehicle Ta Robbery Stolen Property	(			
Murder 1 1 1 Extortion/Da Embezzlement Extortion/Black False Pretenses Credit Card/ATI Impersonation Welfare Fraud Wire Fraud Identity Theft Hacking/Comput Fondling Incest 0 0 Destruction/Da Destruction/Da Embezzlement Extortion/Black False Pretenses Credit Card/ATI Impersonation Welfare Fraud Wire Fraud Identity Theft Hacking/Comput Motor Vehicle Tallow Robbery Stolen Property	73 Forgery 30			0 2
Murder         1         1         Embezzlement           Aggravated Assault         16         12         Extortion/Black           Simple Assault         117         77         False Pretenses           Credit Card/ATI         Impersonation         Umpersonation         Welfare Fraud         Welfare Fraud         Wire Fraud         Identity Theft         Hacking/Compt.         Hacking/Compt.         Motor Vehicle Tollowery         Robbery         Stolen Property         Stolen Property				
Simple Assault         117         77         False Pretenses           Intimidation         16         11         Impersonation           Stalking         4         0         Welfare Fraud           Rape         3         1         Wire Fraud           Sodomy         1         0         Identity Theft           Sexual Assault w/Object         0         Motor Vehicle Tall           Fondling         3         0           Incest         0         0		7		
Intimidation 16 11 Stalking 4 0 Rape 3 1 Sodomy 1 0 Sexual Assault w/Object 0 0 Fondling 3 0 Incest 0 0  Credit Card/ATI Impersonation Welfare Fraud Wire Fraud Identity Theft Hacking/Compt. Motor Vehicle Tools Robbery Stolen Property	mail 2	2 0	0	0
Impersonation   Stalking	1!	5 2		0
Stalking         4         0         Welfare Fraud           Rape         3         1         Wire Fraud           Sodomy         1         0         Identity Theft           Sexual Assault w/Object         0         0         Motor Vehicle 1           Fondling         3         0         Robbery           Incest         0         Vehicle 1         Vehicle 1           Robbery         Stolen Property			0	0
Rape         3         1         Wire Fraud           Sodomy         1         0         Identity Theft           Sexual Assault w/Object         0         0         Motor Vehicle Tollow           Fondling         3         0         Robbery           Incest         0         Tollow         Stolen Property	17		0	
Sodomy		0 0		
Sexual Assault w/Object 0 0 Hacking/Compute Soundling 3 0 Robbery Stolen Property				
Fondling 3 0 Motor Vehicle 1 Robbery Stolen Property	ter Invasion (	0	0	0
Incest 0 0 Robbery Stolen Property	heft 30			
Stolen Property				
Statutory Rape 0 0 Pocket-nicking	Offenses	0 0		0
Kidnapping/Abduction 0 0 Pocket-picking Purse-snatching		1 0		0
Total 161 102 Shoplifting	84		50	3
Theft From Buil	ding 25		1	3
Group B Arrests Theft From Coin		0	0	0
I neft From Mot				1
Offense Adult Juvenile Theft of Motor		0		
Bad Checks 0 0 All Other Larcer		5 26	45	6
Curfew/Loitering/Vagrancy 0 6 Crimes Again				
Disorderly Conduct 32 29 Animal Cruelty	iolations			0
DUI 54 1 Drug/Narcotic \				
Family-Non Violent 1 0 Betting/Wageri				
Liquor Law Violations 97 17 Operating/Pron				
Peeping Tom 0 Gambling Equip	ment Violations 0	0	0	0
Trespass 13 2 Sports Tamperio				
All Other Offenses 284 78 Pornography/O				
Total Group B 481 133 Prostitution According to the Prostitution A				
Purchasing Prostitution Ass	Outsting / Dromoting			0
Weapon Law Vi	sting/Promoting 0			
Total Group A	isting/Promoting 0 titution 0	553		

#### **Kenmare Police Department – 2017**

2017 Population Estimat	е	1,053		Offer	ses	Arre	ests
Offense Overview			Group A Offenses	Reported	Cleared	Adult	Juvenile
Offense Total		20	Crimes Against Persons				
Number Cleared		4	Murder	0	0	0	0
Percent Cleared		20.00 %	Negligent Manslaughter	0	0		
Percent Cleared		20.00 %	Kidnapping/Abduction	0	0	0	0
Group A Crimes per 100	,000	1,899.3	Rape Sodomy	0 0	0	0	0
population			Sexual Assault w/Object	0	0	0	_
Arrest Overview			Fondling	0	0	0	0
Total Arrests		4	Incest	0	0	0	0
Total Arrests		4	Statutory Rape Aggravated Assault	0	0	0	0 1
Adult Arrests		3	Simple Assault	1	1	1	0
Juvenile Arrests		1	Intimidation	3	0	0	0
Unknown Age		0	Stalking	0	0	0	0
Arresta par 100 000 papul	otion	379.9	Commercial Sex Acts	0	0	0	0
Arrests per 100,000 popul	alion	379.9	Involuntary Servitude	0	0	0	0
Average number offenses	/incident	1.05	Crimes Against Property		,		
_			Arson		0	0	
Domestic Incident			Bribery Burglary		0	0	
Victims	Danantad	Cleared	Counterfeiting/Forgery		0		
Offense	Reported		Destruction/Damage/Vandalism	(	0	0	0
Murder	0	0	Embezzlement		0	0	
Aggravated Assault	0	0	Extortion/Blackmail		0	_	
Simple Assault	1	1	False Pretenses Credit Card/ATM Fraud		0 0	0	
Intimidation	1	0	Impersonation		0 0	_	
Stalking	0	0	Welfare Fraud	(	0	0	0
Rape	0	0	Wire Fraud	(	0	0	0
Sodomy	0	0	Identity Theft		0	0	
Sexual Assault w/Object	0	0	Hacking/Computer Invasion  Motor Vehicle Theft		0 0		
Fondling	0	0	Robbery		0 0	0	
Incest	0	0	Stolen Property Offenses	(	0	0	0
Statutory Rape	0	0	Pocket-picking	(	0	0	0
Kidnapping/Abduction	0	0	Purse-snatching		0	0	1
Total	2	1	Shoplifting		0	0	_
			Theft From Building Theft From Coin Machine		0 0	_	_
Group B Arrests			Theft From Motor Vehicle		0	0	
Offense	Adult	Juvenile	Theft of Motor Vehicle Parts	(	0	O	0
Bad Checks	0	0	All Other Larceny		L 0	C	0
Curfew/Loitering/Vagrancy	0	0	Crimes Against Society				
Disorderly Conduct	1	0	Animal Cruelty	1			
DUI	1	0	Drug/Narcotic Violations	1			
Family-Non Violent	0	0	Drug Equipment Violations Betting/Wagering	1	_	0	
Liquor Law Violations	0	0	Operating/Promoting Gambling				
Peeping Tom	0	0	Gambling Equipment Violations				
Trespass	0	0	Sports Tampering	C	0		_
All Other Offenses	0	0	Pornography/Obscene Material	C	1		
Total Group B	2	0	Prostitution Assisting/Promoting				
			Prostitution Assisting/Promoting Purchasing Prostitution			_	_
			Weapon Law Violations	C			
			Total Group A Offenses	20	4	1	1

# <u>Killdeer Police Department – 2017</u>

Offense Overview	2017 Population Estimat	e	1,268		Offer	ises	Arre	ests
Murder   Cleared   28	Offense Overview			Group A Offenses	Reported	Cleared	Adult	Juvenile
Number Cleared   38.36	Offense Total		73	Crimes Against Persons				
Percent Cleared   38.36 %   Interpretability   In	Number Cleared		28				1	-
Group A Crimes per 100,000   5,757.1   Rape   2   0   0   0   0   0   0   0   0   0	Percent Cleared		38 36 %				,	-
Sodomy   Solidary					2		1	-
Arrest Overview		,000	5,757.1		0		1	
Total Arrests	population				_	-	1	
Total Arrests	Arrest Overview					-	1	
Juvenile Arrests	Total Arrests		45				1	
Unknown Age	Adult Arrests		37	Aggravated Assault	6	5	3	0
Unknown Age	Juvenile Arrests		8	T	1	_	1	1
Arrests per 100,000 population   3,548.9	Unknown Age		0		5		1	- 1
Arrests per 100,000 population   3,548.9   Average number offenses/incident   1.22   Arson   0   0   0   0   0   0   0   0   0	Officiowit Ago		· ·				,	- 1
Arson	Arrests per 100,000 popul	ation	3,548.9				1	-
Arson				Crimes Against Property				
Domestic Incident Victims	Average number offenses	'incident	1.22	Arson	(	0 0	0	0
Victims         Burglary         4         2         1         0           Offense         Reported         Cleared         Cleared         Counterfeiting/Forgery         1         0         0         0           Murder         0         0         Destruction/Darage/Vandalism         6         1         0         0         0           Aggravated Assault         1         1         Intimidation         1         1         False Pretenses         4         1         1         0	Domestic Incident				(	0	0	0
Destruction					4	1 2		
Murder         0         0         Embezzlement         0	Offense	Reported	Cleared				-	-
Aggravated Assault         0         0         Extortion/Blackmail         0	Murder	0	0					
Intimidation	Aggravated Assault	0	0			1		
Impersonation	Simple Assault	1	1	False Pretenses	4	1 1	1	0
Stalking   3	Intimidation	1	1	· ·			-	-
Rape	Stalking	3	0					
Sodomy	Rape	0	0			1		
Sexual Assault w/Object	Sodomy	0	0			1		
Robbery   1	Sexual Assault w/Object	0	0	Hacking/Computer Invasion	(	0	0	0
Stolen Property Offenses	Fondling	0	0		1			
Statutory Rape   0	Incest	0	0	•	3	_		-
Note	Statutory Rape	0	0			_		
Theft From Building	Kidnapping/Abduction	0	0	· -				
Theft From Coin Machine	Total	5	2	Shoplifting	(	3 1	1	0
Group B Arrests         Adult Juvenile         Theft From Motor Vehicle         1         0         0         0           Bad Checks         0								
Offense         Adult         Juvenile         Theft of Motor Vehicle Parts         0 </td <td>Group B Arrests</td> <td></td> <td></td> <td></td> <td></td> <td></td> <td></td> <td></td>	Group B Arrests							
Bad Checks	Offense	Adult	Juvenile					
Curfew/Loitering/Vagrancy         0         0           Disorderly Conduct         4         4           DUI         10         0           Family-Non Violent         0         2           Liquor Law Violations         1         0           Peeping Tom         0         0           Trespass         3         0           All Other Offenses         2         1           Total Group B         20         7    Crimes Against Society  Animal Cruelty  Drug/Narcotic Violations  6     4           Drug Equipment Violations         6         4         1           0         0         0         0         0           Betting/Wagering         0         0         0         0           Operating/Promoting Gambling         0         0         0         0           Gambling Equipment Violations         0         0         0         0           Pornography/Obscene Material         1         0         0         0           Prostitution         0         0         0         0           Prostitution         0         0         0         0           0         0         0         0	Bad Checks		0					1
Disorderly Conduct			0	Crimes Against Society				
DUI         10         0         Drug/Narcotic Violations         6         4         4         0           Family-Non Violent         0         2         Drug Equipment Violations         6         4         1         0           Liquor Law Violations         1         0         Betting/Wagering         0         0         0         0         0         0           Peeping Tom         0         0         Operating/Promoting Gambling         0 </td <td>1</td> <td></td> <td>4</td> <td>Animal Cruelty</td> <td>0</td> <td>0</td> <td>0</td> <td>0</td>	1		4	Animal Cruelty	0	0	0	0
Family-Non Violent         0         2           Liquor Law Violations         1         0           Peeping Tom         0         0           Trespass         3         0           All Other Offenses         2         1           Total Group B         20         7           Drug Equipment Violations         6         4         1         0           Betting/Wagering         0         0         0         0           Operating/Promoting Gambling         0         0         0         0           Gambling Equipment Violations         0         0         0         0           Sports Tampering         0         0         0         0           Pornography/Obscene Material         1         0         0         0           Prostitution         0         0         0         0           Prostitution Assisting/Promoting         0         0         0           Purchasing Prostitution         0         0         0           Weapon Law Violations         3         3         2         0		10	0	Drug/Narcotic Violations	6	4	4	0
Destring / Wagering			2					
Peeping Tom   0   0   0   0   Gambling Equipment Violations   0   0   0   0   0   0   0   0   0	1 '	1						
Trespass         3         0         Sports Tampering         0         0         0         0         0           All Other Offenses         2         1         Pornography/Obscene Material         1         0         0         0         0           Prostitution         0         0         0         0         0         0         0           Prostitution Assisting/Promoting         0         0         0         0         0         0           Purchasing Prostitution         0         0         0         0         0         0           Weapon Law Violations         3         3         2         0	'	0						
All Other Offenses 2 1   Pornography/Obscene Material 1 0 0 0 0   Prostitution 0 0 0 0 0 0   Prostitution Assisting/Promoting 0 0 0 0 0 0 0 0 0 0 0 0 0 0 0 0 0 0 0				=				
Total Group B         20         7           Prostitution Assisting/Promoting Prostitution Assisting Promoting Purchasing Prostitution On One One One One One One One One One	*		1				-	1
Purchasing Prostitution 0 0 0 0 0 Weapon Law Violations 3 3 2 0			7					
Weapon Law Violations 3 3 2 0			•					
				· · · · ·				

# **Kulm Police Department\* – 2017**

2017 Population Estimate	9	341		Offer	ises	Arre	ests
Offense Overview			Group A Offenses	Reported	Cleared	Adult	Juvenile
Offense Total		0	Crimes Against Persons				
Number Cleared		0	Murder	0	0		0
Percent Cleared		0.00 %	Negligent Manslaughter	0	0	0	0
i ercent Oleareu		0.00 /6	Kidnapping/Abduction Rape	0	0		0 0
Group A Crimes per 100	,000	0.0	Sodomy	0	0	0	0
population			Sexual Assault w/Object	0	0	0	0
Arrest Overview			Fondling	0	0	0	0
Total Arrests		0	Incest	0	0		0 0
Adult Arrests		0	Statutory Rape Aggravated Assault	0	0	0	0
		ŭ	Simple Assault	0	0		0
Juvenile Arrests		0	Intimidation	0	0	0	0
Unknown Age		0	Stalking	0	0	0	0
Arrests per 100,000 popula	ation	0.0	Commercial Sex Acts	0	0		0
Airests per 100,000 popul	ation	0.0	Involuntary Servitude Crimes Against Property	0	0	0	U
Average number offenses/	incident	0.00					
			Arson Bribery		0 0		
Domestic Incident Victims			Burglary		0 0		
Offense	Reported	Cleared	Counterfeiting/Forgery		0	0	0
			Destruction/Damage/Vandalism	(	0		
Murder	0	0	Embezzlement		0	0	
Aggravated Assault	0	0	Extortion/Blackmail False Pretenses		0 0		
Simple Assault	0	0	Credit Card/ATM Fraud				
Intimidation	0	0	Impersonation		0 0	_	
Stalking	0	0	Welfare Fraud	(	0	0	0
Rape	0	0	Wire Fraud		0		
Sodomy	0	0	Identity Theft		0 0		
Sexual Assault w/Object	0	0	Hacking/Computer Invasion  Motor Vehicle Theft		0 0		
Fondling	0	0	Robbery		0 0	0	
Incest	0	0	Stolen Property Offenses	(	0	0	0
Statutory Rape	0	0	Pocket-picking	(	0	0	
Kidnapping/Abduction	0	0	Purse-snatching		0	0	
Total	0	0	Shoplifting Theft From Building		0 0	_	1
O D. A(-			Theft From Coin Machine		0 0		
Group B Arrests			Theft From Motor Vehicle	(	0	0	0
Offense	Adult	Juvenile	Theft of Motor Vehicle Parts		0		
Bad Checks	0	0	All Other Larceny		0 0	0	0
Curfew/Loitering/Vagrancy	0	0	Crimes Against Society		,		
Disorderly Conduct	0	0	Animal Cruelty				
DUI	0	0	Drug/Narcotic Violations Drug Equipment Violations	(			
Family-Non Violent	0	0	Betting/Wagering				
Liquor Law Violations	0	0	Operating/Promoting Gambling	C			0
Peeping Tom	0	0	Gambling Equipment Violations	C			
Trespass	0	0	Sports Tampering				
All Other Offenses	0	0	Pornography/Obscene Material Prostitution				0
Total Group B	0	0	Prostitution Assisting/Promoting			0	
*Covered by County starti	ng 5/1/201	7	Purchasing Prostitution	ď			
			Weapon Law Violations	(			
			Total Group A Offenses	C	0	0	0

# <u>LaMoure Police Department – 2017</u>

2017 Population Estimate	•	913		Offer	ises	Arre	ests
Offense Overview			Group A Offenses	Reported	Cleared	Adult	Juvenile
Offense Total		10	Crimes Against Persons				
Number Cleared		4	Murder	0	0	0	0
Percent Cleared		40.00 %	Negligent Manslaughter	0	0	0	0
i ercent Oleared			Kidnapping/Abduction Rape	0	0	0	0
Group A Crimes per 100	,000	1,095.3	Sodomy	0	0	0	0
population			Sexual Assault w/Object	0	0	0	0
Arrest Overview			Fondling	0	0	0	0
Total Arrests		7	Incest Statutany Bana	0	0	0	0
		7	Statutory Rape Aggravated Assault	0	0	0	0 0
Adult Arrests		•	Simple Assault	2	0	0	0
Juvenile Arrests		0	Intimidation	2	0	0	0
Unknown Age		0	Stalking	0	0	0	0
Arrests per 100,000 popula	ation	766.7	Commercial Sex Acts Involuntary Servitude	0	0	0	0 0
7 11 100 to por 100,000 popul		7 00.7	Crimes Against Property	U	0	U	U
Average number offenses/	incident	1.43				0	0
			Arson Bribery		0 0	0	
Domestic Incident Victims			Burglary		1 1	1	0
Offense	Reported	Cleared	Counterfeiting/Forgery	:	1 0	O	0
Murder	0	0	Destruction/Damage/Vandalism		1 0	0	1
Aggravated Assault	0	0	Embezzlement Extortion/Blackmail		1	0	-
Simple Assault	2	0	False Pretenses		0 0	0	
Intimidation	1	0	Credit Card/ATM Fraud		0	0	
	0	0	Impersonation	(	0	0	0
Stalking	0	Ĭ	Welfare Fraud		1	0	-
Rape	0	0	Wire Fraud		0	0	
Sodomy	0	0 0	Identity Theft Hacking/Computer Invasion		0 0	0	
Sexual Assault w/Object Fondling	0	0	Motor Vehicle Theft			0	
Incest	0	0	Robbery	(	0	O	0
	0	1	Stolen Property Offenses		0	0	
Statutory Rape Kidnapping/Abduction	0	0	Pocket-picking		1	0	
		0	Purse-snatching Shoplifting		0 0	0	1
Total	3	0	Theft From Building		0	0	1
Group B Arrests			Theft From Coin Machine	(	0	O	0
	A 1 1		Theft From Motor Vehicle		0	0	
Offense	Adult	Juvenile	Theft of Motor Vehicle Parts All Other Larceny		0 0	0	
Bad Checks	0	0	Crimes Against Society		J 0	U	U
Curfew/Loitering/Vagrancy		0					
Disorderly Conduct	0	0	Animal Cruelty Drug/Narcotic Violations	1		0	
DUI	3	0	Drug Equipment Violations	2		3	0
Family-Non Violent	0	0	Betting/Wagering	C		0	0
Liquor Law Violations	0	0	Operating/Promoting Gambling	C		O	
Peeping Tom -	0	0	Gambling Equipment Violations	C		0	-
Trespass	0	0	Sports Tampering Pornography/Obscene Material			0	
All Other Offenses	0	0	Prostitution			0	
Total Group B	3	0	Prostitution Assisting/Promoting	c		0	
			Purchasing Prostitution	С		O	
			Weapon Law Violations	(		0	
			Total Group A Offenses	10	4	4	0

# <u>Lincoln Police Department – 2017</u>

2017 Population Estimat	е	3,935		Offen	ises	Arre	ests
Offense Overview			Group A Offenses	Reported	Cleared	Adult	Juvenile
Offense Total		133	Crimes Against Persons				
Number Cleared		108	Murder	0	0	0	0
Percent Cleared		81.20 %	Negligent Manslaughter	0	0	0	0
i ercent Cleared			Kidnapping/Abduction Rape	0 0	0	0 0	0
Group A Crimes per 100	,000	3,379.9	Sodomy	0	0	0	0
population			Sexual Assault w/Object	0	0	0	0
Arrest Overview			Fondling	2	0	0	1
Total Arrests		123	Incest Statutory Rape	0 0	0	0 0	0 0
Adult Arrests		108	Aggravated Assault	1	0	0	0
Juvenile Arrests		15	Simple Assault	7	3	3	0
		_	Intimidation	2	1	1	0
Unknown Age		0	Stalking	3	0	0	0
Arrests per 100,000 popul	ation	3,125.8	Commercial Sex Acts Involuntary Servitude	0 0	0	0 0	0
		-,	Crimes Against Property	Ü		Ü	U
Average number offenses	/incident	1.40	Arson		0	0	0
Dama etta kastidant			Bribery		0 0	0	
Domestic Incident Victims			Burglary		2 0	0	1
Offense	Reported	Cleared	Counterfeiting/Forgery	(	0	0	0
Murder	0	0	Destruction/Damage/Vandalism		0	0	1
Aggravated Assault	0	0	Embezzlement Extortion/Blackmail		1	0	1
Simple Assault	6	3	False Pretenses		1 1	1	0
Intimidation	1	1	Credit Card/ATM Fraud	(	0	0	-
Stalking	' '	0	Impersonation	(	0	0	0
•	0		Welfare Fraud	(		0	
Rape		0	Wire Fraud		0	0	1
Sodomy	0	0	Identity Theft Hacking/Computer Invasion		1	0	
Sexual Assault w/Object Fondling	1	0	Motor Vehicle Theft		2 0	0	
	0	0	Robbery	(	0	0	0
Incest	,		Stolen Property Offenses	(	0	0	
Statutory Rape	0	0	Pocket-picking		0	0	1
Kidnapping/Abduction	0	0	Purse-snatching Shoplifting		0 0	0	1
Total	9	4	Theft From Building			1	0
Croup B Arrento			Theft From Coin Machine	(	0	0	0
Group B Arrests			Theft From Motor Vehicle	1	1 0	0	0
Offense	Adult	Juvenile	Theft of Motor Vehicle Parts		0	0	
Bad Checks	0	0	All Other Larceny		3 1	1	0
Curfew/Loitering/Vagrancy	0	0	Crimes Against Society				
Disorderly Conduct	2	0	Animal Cruelty	0		0	
DUI	18	0	Drug/Narcotic Violations Drug Equipment Violations	46 57		42 19	
Family-Non Violent	2	4	Betting/Wagering	0		0	
Liquor Law Violations	11	0	Operating/Promoting Gambling	0		0	l I
Peeping Tom	0	0	Gambling Equipment Violations	0	1	0	1
Trespass	0	0	Sports Tampering	0		0	1
All Other Offenses	6	1	Pornography/Obscene Material Prostitution	0 0		0	
Total Group B	39	5	Prostitution Assisting/Promoting	0		0	
			Purchasing Prostitution	0		0	1
			Weapon Law Violations	2	2	1	1
			Total Group A Offenses	133	108	69	10

# <u>Lisbon Police Department – 2017</u>

2017 Population Estimat	e	2,121		Offer	ises	Arre	ests
Offense Overview			Group A Offenses	Reported	Cleared	Adult	Juvenile
Offense Total		130	Crimes Against Persons				
Number Cleared		13	Murder	0	0		
Percent Cleared		10.00 %	Negligent Manslaughter	0	0		
			Kidnapping/Abduction Rape	0 2	0		0 0
Group A Crimes per 100 population	,000	6,129.2	Sodomy Sexual Assault w/Object	0	0	0	
Arrest Overview			Fondling Incest	6	0	0	
Total Arrests		18	Statutory Rape	0	0		0
Adult Arrests		13	Aggravated Assault	4	3		0
Juvenile Arrests		5	Simple Assault	4	2		0
Unknown Age		0	Intimidation Stalking	3	1		0 0
		·	Commercial Sex Acts	0	0		
Arrests per 100,000 popul	ation	848.7	Involuntary Servitude	0	0	0	0
		4.00	Crimes Against Property				
Average number offenses	incident	1.23	Arson		0 0	0	0
Domestic Incident			Bribery	(	0	0	0
Victims			Burglary		9 1		1
Offense	Reported	Cleared	Counterfeiting/Forgery		0		
Murder	0	0	Destruction/Damage/Vandalism Embezzlement	3:	0 0		
Aggravated Assault	1	1	Extortion/Blackmail		0 0	1	
Simple Assault	4	2	False Pretenses	:	2 0	0	0
Intimidation	0	0	Credit Card/ATM Fraud		3 0	0	
Stalking	1	0	Impersonation		0		
Rape	1	0	Welfare Fraud Wire Fraud		0 0	1	1
Sodomy	0				1 0	1	
Sexual Assault w/Object	0		Hacking/Computer Invasion		0		
Fondling	1	0	Motor Vehicle Theft	(	5 1	0	0
Incest	0	0	Robbery		0	1	_
Statutory Rape	0	0	Stolen Property Offenses Pocket-picking		0 0	1	1
Kidnapping/Abduction	0	1	Purse-snatching		0 0		
Total	8	-	Shoplifting		0 0		
Total	·	Ů	Theft From Building		7 0	0	0
Group B Arrests			Theft From Coin Machine		1 0	1	1
Offense	Adult	Juvenile	Theft From Motor Vehicle Theft of Motor Vehicle Parts		0		1
			All Other Larceny	2	0 3 0		
Bad Checks	0		Crimes Against Society		<u> </u>		,
Curfew/Loitering/Vagrancy		1	Animal Cruelty	C	0	O	0
Disorderly Conduct	0		Drug/Narcotic Violations	4			
DUI	2		Drug Equipment Violations	3			. 0
Family-Non Violent	0	1	Betting/Wagering	C	0	0	0
Liquor Law Violations	1 -	0	Operating/Promoting Gambling	0			
Peeping Tom	0	,	Gambling Equipment Violations	C	1	1	1
Trespass	0	0	Sports Tampering Pornography/Obscene Material				0 0
All Other Offenses	1	0	Prostitution				0
Total Group B	4	1	Prostitution Assisting/Promoting	C			
			Purchasing Prostitution	C		1	
			Weapon Law Violations	100			
			Total Group A Offenses	130	13	9	4

#### <u>Mandan Police Department – 2017</u>

2017 Population Estimate	9	22,369		Offenses		Arre	ests
Offense Overview			Group A Offenses	Reported	Cleared	Adult	Juvenile
Offense Total		1,973	Crimes Against Persons				
Number Cleared		816	Murder	0	0	0	0
Percent Cleared		41.36 %	Negligent Manslaughter	0	0	0	0
i ercent Oleareu		41.50 /6	Kidnapping/Abduction Rape	/ 5	3 4	0 0	0
Group A Crimes per 100 population	,000	8,820.2	Sodomy Sexual Assault w/Object	2 2	1 2	1 0	0
Arrest Overview			Fondling Incest	36 0	11	2	0
Total Arrests		1,439	Statutory Rape	3	1	1	0
Adult Arrests		869	Aggravated Assault	31	17	17	0
Juvenile Arrests		208	Simple Assault	261	155	96	19
Unknown Age		0	Intimidation Stalking	68 73	39 7	21 5	5 1
Officiowit Ago		Ū	Commercial Sex Acts	/3 0	0	0	0
Arrests per 100,000 popula	ation	6,433.0	Involuntary Servitude	0	0	0	0
			Crimes Against Property				
Average number offenses/	incident	1.22	Arson		1 0	0	0
Domestic Incident			Bribery	(		0	1
Victims			Burglary	83	8	6	0
Offense	Reported	Cleared	Counterfeiting/Forgery	63	19	15	0
Murder	0	0	Destruction/Damage/Vandalism	193		7	
	21		Embezzlement	1		0	1
Aggravated Assault		16 129	Extortion/Blackmail False Pretenses	12		1	
Simple Assault	176	-	Credit Card/ATM Fraud	21		1	
Intimidation	24	15	Impersonation	10		2	
Stalking	23	4	Welfare Fraud	(	0	0	0
Rape	1	1	Wire Fraud	7	7 0	0	
Sodomy	1		Identity Theft	7		1	
Sexual Assault w/Object	0		Hacking/Computer Invasion Motor Vehicle Theft	94		0 9	
Fondling	12	4	Robbery	1		0	
Incest	0	0	Stolen Property Offenses	30	21	21	. 0
Statutory Rape	0	0	Pocket-picking	(	0	0	0
Kidnapping/Abduction	5	3	Purse-snatching	(		0	
Total	263	172	Shoplifting	71		32	
			Theft From Building Theft From Coin Machine	16		4	
Group B Arrests			Theft From Motor Vehicle	46	1	3	
Offense	Adult	Juvenile	Theft of Motor Vehicle Parts	2	0	0	0
Bad Checks	0	0	All Other Larceny	416	65	53	4
Curfew/Loitering/Vagrancy	0	10	Crimes Against Society				
Disorderly Conduct	22	22	Animal Cruelty	2	0	O	0
DUI	133	0	Drug/Narcotic Violations	181			
Family-Non Violent	12	36	Drug Equipment Violations	189		71	
Liquor Law Violations	36		Betting/Wagering Operating/Promoting Gambling	0 0	0	0	
Peeping Tom	0	0	Gambling Equipment Violations	0	0	0	
Trespass	36		Sports Tampering	0		0	1
All Other Offenses	123	23	Pornography/Obscene Material	6		0	
Total Group B	362	134	Prostitution	0	0	O	
Total Group B	362	134	Prostitution Assisting/Promoting	0	0	0	
			Purchasing Prostitution	0	0	0	1
			Weapon Law Violations Total Group A Offenses	1, <b>973</b>			
			Total Group A Offenses	1,973	010	507	/4

# **Medora Police Department – 2017**

2017 Population Estimate	•	136		Offer	ises	Arre	ests
Offense Overview			Group A Offenses	Reported	Cleared	Adult	Juvenile
Offense Total		3	Crimes Against Persons				
Number Cleared		2	Murder	0	0	0	0
Percent Cleared		66.67 %	Negligent Manslaughter	0	0	0	0
			Kidnapping/Abduction Rape	0	0	0	0 0
Group A Crimes per 100 population	,000	2,205.9	Sodomy	0	0	0	0
population			Sexual Assault w/Object	0	0	0	0
Arrest Overview			Fondling 	0	0	0	0
Total Arrests		2	Incest Statutory Rape	0	0	0	0 0
Adult Arrests		2	Aggravated Assault	1	0	0	0
		0	Simple Assault	1	1	1	0
Juvenile Arrests			Intimidation	1	1	1	0
Unknown Age		0	Stalking	0	0	0	0
Arrests per 100,000 popula	ation	1,470.6	Commercial Sex Acts Involuntary Servitude	0	0	0	0 0
7 co.to por 1.co, coo popul.		., 0.0	Crimes Against Property	U	0	U	U
Average number offenses/	incident	1.00	Arson		0	O	0
Damastic Insident			Bribery		0 0	0	
Domestic Incident Victims			Burglary		0	0	
Offense	Reported	Cleared	Counterfeiting/Forgery	(	0	O	0
Murder	0	0	Destruction/Damage/Vandalism		0	0	-
Aggravated Assault	0	0	Embezzlement Extortion/Blackmail		0 0	0	-
Simple Assault	1	1	False Pretenses		0 0	0	
Intimidation	0	0	Credit Card/ATM Fraud		0	0	
Stalking	0	0	Impersonation	(	0	O	0
-	0	Ĭ	Welfare Fraud	(		0	-
Rape Sodomy	0	0	Wire Fraud		0	0	
Sexual Assault w/Object	0	0 0	Identity Theft Hacking/Computer Invasion		0 0	0	
Fondling	0	0	Motor Vehicle Theft			0	
Incest	0	0	Robbery	(	0	O	0
Statutory Rape	0	0	Stolen Property Offenses		0	0	
Kidnapping/Abduction	0	0	Pocket-picking		0 0	0	
Total	1	1	Purse-snatching Shoplifting			0	
Total	'	1	Theft From Building		0	0	1
Group B Arrests			Theft From Coin Machine	(	0	0	0
	A duilt	luncopilo	Theft From Motor Vehicle		0	0	
Offense	Adult	Juvenile	Theft of Motor Vehicle Parts All Other Larceny		0 0	0	
Bad Checks	0	0	Crimes Against Society				U
Curfew/Loitering/Vagrancy		0				_	
Disorderly Conduct	0	0	Animal Cruelty Drug/Narcotic Violations			0	
DUI	0	0	Drug Equipment Violations			0	
Family-Non Violent	0	0	Betting/Wagering	C	0	O	0
Liquor Law Violations	0	0	Operating/Promoting Gambling	C		0	
Peeping Tom	0	0	Gambling Equipment Violations Sports Tampering			0	
Trespass	0	0	Pornography/Obscene Material			0	
All Other Offenses	0	0	Prostitution				0
Total Group B	0	0	Prostitution Assisting/Promoting	C	0	O	0
			Purchasing Prostitution	C		0	-
			Weapon Law Violations Total Group A Offenses	3		2 2	
			Total Group A Offenses	3	4		l <sup>0</sup>

#### <u>Minot Police Department – 2017</u>

Number Cleared	2017 Population Estimat	e	50,118		Offen	ses	Arre	ests
Number Cleared	Offense Overview			Group A Offenses	Reported	Cleared	Adult	Juvenile
Number Cleared	Offense Total		2,631	Crimes Against Persons				
Percent Cleared	Number Cleared		1,079					0
Sample				l .	-		1	0
School   S						-		0 0
Arrest Overview  Total Arrests  1.499 Adult Arrests 1,308 Aggravated Assault 238 150 97 Intimidation 32 133 12 Commercial Sex Acts 0 0 0 0 0 0 0 0 0 0 0 0 0 0 0 0 0 0 0		,000	5,249.6					0
Total Arrests	population				-			0
Total Arrests	Arrest Overview					=		0
Adult Arrests	Total Arrests		1,499					0
Juvenile Arrests	Adult Arrests					53	45	4
Unknown Age				1 .				9
Arrests per 100,000 population								3
Arrests per 100,000 population   2,990.9   Involuntary Servitude   0   0   0   0   0   0   0   0   0	Ulikilowii Age		U			-		0
Crimes Against Property	Arrests per 100,000 popul	ation	2,990.9					0
Arson								
Bribery   Color   Color   Counterfeiting/Forgery   Color   Count	Average number offenses	'incident	1.21	Arson	2	0	0	0
Victims         Reported Offense         Reported Cleared Murder         Destruction/Damage/Vandalism         245         21         13         24           Murder         1         1         1         1         1         1         2         1         1         2         1         1         2         1         1         2         1         1         2         1         1         2         1         1         2         1         1         2         1         1         2         1         1         2         1         1         2         1         1         2         1         1         0 <td>Domestic Incident</td> <td></td> <td></td> <td></td> <td></td> <td></td> <td></td> <td></td>	Domestic Incident							
Description				Burglary	245	21	13	4
Murder	Offense	Reported	Cleared			1		1
Aggravated Assault         55         38         Extortion/Blackmail         1         0	Murder	1	1	_				
Simple Assault	Aggravated Assault	55	38					1
Immerioalion   1		160	109	False Pretenses	62	17	13	0
Stalking         4         1           Rape         6         1           Sodomy         0         0           Sexual Assault w/Object         0         0           17         1         Hacking/Computer Invasion         0         0           Fondling         17         1         Motor Vehicle Theft         205         33         12           Incest         0         0         0         0         0         0           Statutory Rape         2         0         0         0         0         0           Kidnapping/Abduction         5         2         0         0         0         0         0           Kidnapping/Abduction         5         2         0         0         0         0         0         0           Kidnapping/Abduction         5         2         0	Intimidation	11	5	· ·		1	1	
Rape	Stalking	4	1	•				
Sodomy	Rape	6	1		1			1
Motor Vehicle Theft	Sodomy	0	0					1
Incest   0	Sexual Assault w/Object	0	0	Hacking/Computer Invasion	(	0	0	0
Statutory Rape	Fondling	17	1					
Statutory Rape         2         0         Pocket-picking         3         0         0         0           Kidnapping/Abduction         5         2         4         1<	Incest	0	0					
From the color of the color o	Statutory Rape	2	0					
Theft From Building   29   4   1   1   1   1   1   1   1   1   1	Kidnapping/Abduction	5	2			. 1	1	0
Theft From Coin Machine   5	Total	261	158		206	121	118	23
Group B Arrests         Adult Juvenile         Theft From Motor Vehicle         152         9         8         2           Bad Checks         0 <td></td> <td></td> <td></td> <td>_</td> <td>29</td> <td></td> <td>1</td> <td>1</td>				_	29		1	1
Offense         Adult         Juvenile         Theft of Motor Vehicle Parts         15         0         0         0           Bad Checks         0	Group B Arrests				153			_
Bad Checks	Offense	Adult	Juvenile					
Curfew/Loitering/Vagrancy         0         Crimes Against Society           Disorderly Conduct         37         63           DUI         242         3           Family-Non Violent         5         0           Liquor Law Violations         41         19           Peeping Tom         0         1           Trespass         40         2           All Other Offenses         235         16           Total Group B         600         104           Curfeex/Loidering Against Society         0         0         0         0         0           Drug/Narcotic Violations         249         235         167         12         12           Drug/Narcotic Violations         223         208         96         8           Betting/Wagering         0         0         0         0         0           Operating/Promoting Gambling         0         0         0         0         0         0           Sports Tampering         0         0         0         0         0         0         0           Total Group B         600         104         104         104         10         0         0         0         0<	Bad Checks	0	0				-	-
Disorderly Conduct   37   63   Animal Cruelty   0   0   0   0   0   0   0   0   0				Crimes Against Society				
DUI         242         3           Family-Non Violent         5         0           Liquor Law Violations         41         19           Peeping Tom         0         1           Trespass         40         2           All Other Offenses         235         16           Total Group B         600         104           Drug/Narcotic Violations         249         235         167         12           Drug Equipment Violations         223         208         96         8           Betting/Wagering         0         0         0         0         0           Operating/Promoting Gambling         0         0         0         0         0         0           Sports Tampering         0 <td></td> <td></td> <td>-</td> <td>Animal Cruelty</td> <td>0</td> <td>0</td> <td>0</td> <td>0</td>			-	Animal Cruelty	0	0	0	0
Family-Non Violent         5         0         Drug Equipment Violations         223         208         96         8           Liquor Law Violations         41         19         Betting/Wagering         0<	•			Drug/Narcotic Violations			1	
Deciming   Company   Com					1			
Peeping Tom         0         1         Gambling Equipment Violations         0			19					
Trespass         40         2         Sports Tampering         0 <td>  '</td> <td></td> <td></td> <td></td> <td></td> <td></td> <td></td> <td></td>	'							
All Other Offenses 235 16  Total Group B 600 104  Pornography/Obscene Material 15 5 5 6 00  Prostitution 3 3 3 2 00  Prostitution Assisting/Promoting 1 0 0 0 0  Purchasing Prostitution 0 0 0 0 0  Weapon Law Violations 46 40 18 11	. •							
Total Group B         600         104         Prostitution Prostitution Assisting/Promoting Purchasing Prostitution         3   3   2   0   0   0   0   0   0   0   0   0	•				1			0
Prostitution Assisting/Promoting 1 0 0 Control of the control of t					1			0
Weapon Law Violations 46 40 18 1					1			1
							-	1
					2,631	1,079	708	87

# Napoleon Police Department – 2017

2017 Population Estimate	•	786		Offer	ises	Arre	ests
Offense Overview			Group A Offenses	Reported	Cleared	Adult	Juvenile
Offense Total		13	Crimes Against Persons				
Number Cleared		8	Murder	0	0		0
Percent Cleared		61.54 %	Negligent Manslaughter	0	0	0	0
r ercent Oleared			Kidnapping/Abduction Rape	0	0		0 0
Group A Crimes per 100	,000	1,653.9	Sodomy	0	0	0	0
population			Sexual Assault w/Object	0	0	0	0
Arrest Overview			Fondling	0	0	0	0
Total Arrests		26	Incest Statutory Rape	0	0		0 0
Adult Arrests		20	Aggravated Assault	0	0	0	0
			Simple Assault	1	1	1	0
Juvenile Arrests		6	Intimidation	2	2	0	0
Unknown Age		0	Stalking	1	0		0
Arrests per 100,000 popula	ation	3,307.9	Commercial Sex Acts Involuntary Servitude	0	0		0
Allesto per 100,000 popul	20011	0,007.0	Crimes Against Property	U	U	U	U
Average number offenses/	incident	1.44					
			Arson Bribery		0 0		
Domestic Incident Victims			Burglary		1 0		
Offense	Reported	Cleared	Counterfeiting/Forgery		0	O	0
	·		Destruction/Damage/Vandalism	:	1 1	0	
Murder	0	0	Embezzlement		0	0	
Aggravated Assault	0	0	Extortion/Blackmail False Pretenses		0 0		
Simple Assault	1	1	Credit Card/ATM Fraud		1 0		
Intimidation	2	2	Impersonation		0	0	0
Stalking	0	0	Welfare Fraud	(	0	0	0
Rape	0	0	Wire Fraud		0		
Sodomy	0	0	Identity Theft Hacking/Computer Invasion		0 0		
Sexual Assault w/Object	0	0	Motor Vehicle Theft				
Fondling	0	Ĭ	Robbery		0	0	-
Incest	0	0	Stolen Property Offenses	(	0	0	0
Statutory Rape	0	0	Pocket-picking		0	0	
Kidnapping/Abduction	0	0	Purse-snatching Shoplifting		0 0	0	
Total	3	3	Theft From Building		1 0	_	1
Croup B Arrests			Theft From Coin Machine	(	0	0	0
Group B Arrests			Theft From Motor Vehicle	(	0		0
Offense	Adult	Juvenile	Theft of Motor Vehicle Parts		0		
Bad Checks	0	0	All Other Larceny Crimes Against Society		1 0	0	0
Curfew/Loitering/Vagrancy		0					
Disorderly Conduct	8	0	Animal Cruelty Drug/Narcotic Violations	1		3	
DUI	1	0	Drug Equipment Violations	2	1		
Family-Non Violent	0	0	Betting/Wagering	0			
Liquor Law Violations	2	2	Operating/Promoting Gambling	С	0	O	0
Peeping Tom	0	0	Gambling Equipment Violations	C	1		
Trespass	0	0	Sports Tampering Pornography/Obscene Material				
All Other Offenses	3	1	Prostitution			0	1
Total Group B	14	3	Prostitution Assisting/Promoting			_	1
			Purchasing Prostitution	С	1		
			Weapon Law Violations	1	_	0	
			Total Group A Offenses	13	8	6	3

# ND State College of Science PD – 2017

2017 Population Estimat	е	N/A		Offer	ises	Arre	ests
Offense Overview			Group A Offenses	Reported	Cleared	Adult	Juvenile
Offense Total		24	Crimes Against Persons				
Number Cleared		8	Murder	0	0	0	0
Percent Cleared		33.33 %	Negligent Manslaughter	0	0	1	0
i ercent Oleareu		33.33 /6	Kidnapping/Abduction Rape	0	0	0	0 0
Group A Crimes per 100 population	,000	N/A	Sodomy Sexual Assault w/Object	0	0	1	0
Arrest Overview			Fondling Incest	1 0	0		0
Total Arrests		35	Statutory Rape	0	0	0	0
Adult Arrests		35	Aggravated Assault	0	0	0	0
Juvenile Arrests		0	Simple Assault	2	1	1	0
Unknown Age		0	Intimidation Stalking	0 0	0	0	0 0
oriki owi 7 kgo		Ŭ	Commercial Sex Acts	0	0	1	0
Arrests per 100,000 popula	ation	N/A	Involuntary Servitude	0	0	1	0
			Crimes Against Property				
Average number offenses/	incident	1.04	Arson		0 0	0	0
Domestic Incident			Bribery		0 0		
Victims			Burglary	:	1 0	0	0
Offense	Reported	Cleared	Counterfeiting/Forgery		0		
Murder	. 0	0	Destruction/Damage/Vandalism		7 4		
Aggravated Assault	0	0	Embezzlement Extortion/Blackmail		0 0	0	
Simple Assault	1	1	False Pretenses		0 0		
Intimidation	0		Credit Card/ATM Fraud	(	0	0	0
Stalking	0	0	Impersonation	(	0		
Rape	0	0	Welfare Fraud		0	1	
Sodomy	0	0	Wire Fraud Identity Theft		0 0	0	
Sexual Assault w/Object	0	0	Hacking/Computer Invasion		0 0		
Fondling	0	0	Motor Vehicle Theft		1 0		
Incest	0	0	Robbery	(	0	0	0
	_		Stolen Property Offenses		0	0	
Statutory Rape	0	0	Pocket-picking		0	0	
Kidnapping/Abduction	0	0	Purse-snatching Shoplifting			0	
Total	1	1	Theft From Building		2 0		
Cuarra D. Armanta			Theft From Coin Machine		0		
Group B Arrests			Theft From Motor Vehicle	(	0	0	0
Offense	Adult	Juvenile	Theft of Motor Vehicle Parts		0		
Bad Checks	0	0	All Other Larceny		8 1	0	0
Curfew/Loitering/Vagrancy	0	0	Crimes Against Society	_			
Disorderly Conduct	3	0	Animal Cruelty	C	1		
DUI	2	0	Drug/Narcotic Violations	1		1	
Family-Non Violent	0	0	Drug Equipment Violations Betting/Wagering	1	1	1 0	
Liquor Law Violations	7	0	Operating/Promoting Gambling				
Peeping Tom	0	0	Gambling Equipment Violations	d			
Trespass	2	0	Sports Tampering	C			
All Other Offenses	6	0	Pornography/Obscene Material	C			
Total Group B	20	0	Prostitution				
			Prostitution Assisting/Promoting Purchasing Prostitution	C			
			Weapon Law Violations			-	
			Total Group A Offenses	24			0

# ND State University PD - 2017

2017 Population Estimate	•	N/A		Offer	ses	Arre	ests
Offense Overview			Group A Offenses	Reported	Cleared	Adult	Juvenile
Offense Total		248	Crimes Against Persons				
Number Cleared		79	Murder	0	0	0	0
Percent Cleared		31.85 %	Negligent Manslaughter	0	0	1	0
			Kidnapping/Abduction Rape	0 2	0	0 0	0 0
Group A Crimes per 100 population	,000	N/A	Sodomy	0	0	0	0
Arrest Overview			Sexual Assault w/Object Fondling	0 1	0	0 0	0 0
Total Arrests		119	Incest	0	0	1	0
Adult Arrests		119	Statutory Rape Aggravated Assault	0	0	0	0
		_	Simple Assault	6	4	3	0
Juvenile Arrests		0	Intimidation	1	0	0	0
Unknown Age		0	Stalking	0	0	1	0
Arrests per 100,000 popula	ation	N/A	Commercial Sex Acts Involuntary Servitude	0	0	0	0
Arrests per 100,000 popul	ation	IN/A		0	0	0	U
Average number offenses/	incident	1.18	Crimes Against Property				
			Arson		0		
Domestic Incident Victims			Bribery Burglary		0 3	0	
	<b>D</b> ( )	01 1	Counterfeiting/Forgery			0	
Offense	Reported	Cleared	Destruction/Damage/Vandalism	4:		4	0
Murder	0	0	Embezzlement	(	0	0	0
Aggravated Assault	0	0	Extortion/Blackmail	(		0	
Simple Assault	3	2	False Pretenses		1	1	
Intimidation	0	0	Credit Card/ATM Fraud Impersonation		0 L 0		-
Stalking	0	0	Welfare Fraud		0 0		
Rape	0	0	Wire Fraud		i o		
Sodomy	0	0	Identity Theft	(	0	0	0
Sexual Assault w/Object	0	0	Hacking/Computer Invasion	(	0	0	0
Fondling	0	0	Motor Vehicle Theft		. 0	0	-
Incest	0	0	Robbery Stalan Branarty Offenses		0 3		
Statutory Rape	0	0	Stolen Property Offenses Pocket-picking				
Kidnapping/Abduction	0	0	Purse-snatching		1	0	0
Total	3	2	Shoplifting	(	0	0	0
			Theft From Building		3 0	0	0
Group B Arrests			Theft From Coin Machine		0		
Offense	Adult	Juvenile	Theft From Motor Vehicle Theft of Motor Vehicle Parts	18			
			All Other Larceny	80	0 5		
Bad Checks	0	0	Crimes Against Society	0.0	, ,	3	U
Curfew/Loitering/Vagrancy		0			0	0	
Disorderly Conduct	0	0	Animal Cruelty Drug/Narcotic Violations	29	0 26	0 14	
DUI	5	0	Drug Equipment Violations	36			
Family-Non Violent	0	0	Betting/Wagering	0			0
Liquor Law Violations	61	0	Operating/Promoting Gambling	0			
Peeping Tom	0	0	Gambling Equipment Violations	0			
Trespass	1	0	Sports Tampering Pornography/Obscene Material	0	0		1
All Other Offenses	0	0	Prostitution	0			
Total Group B	67	0	Prostitution Assisting/Promoting	0			
			Purchasing Prostitution	0	0		0
			Weapon Law Violations	0	0		_
			Total Group A Offenses	248	79	52	0

#### New Town Police Department – 2017

2017 Population Estimate	<b>e</b>	2,642		Offer	ises	Arre	ests
Offense Overview			Group A Offenses	Reported	Cleared	Adult	Juvenile
Offense Total		177	Crimes Against Persons				
Number Cleared		127	Murder	0	0	0	0
Percent Cleared		71.75 %	Negligent Manslaughter	0	0	0	0
i ercent cleared			Kidnapping/Abduction Rape	2 0	0	0	0 0
Group A Crimes per 100 population	,000	6,699.5	Sodomy	0	0	0	0
population			Sexual Assault w/Object	0	0	0	0
Arrest Overview			Fondling	0	0	0	0
Total Arrests		284	Incest Statutory Rape	0	0	0	0 0
Adult Arrests		267	Aggravated Assault	1	1	1	0
			Simple Assault	9	8	7	0
Juvenile Arrests		17	Intimidation	3	3	1	2
Unknown Age		0	Stalking	0	0	0	0
Arrests per 100,000 popula	ation	10,749.4	Commercial Sex Acts	0	0	0	0
Arrests per 100,000 popula	ation	10,749.4	Involuntary Servitude	0	0	0	0
Average number offenses/	incident	1.38	Crimes Against Property				
			Arson		0 0	0	
Domestic Incident Victims			Bribery Burglary		0 5 1	1	0 0
	Damadad	Oleaned	Counterfeiting/Forgery		3 1	1	0
Offense	Reported	Cleared	Destruction/Damage/Vandalism		7 2	1	0
Murder	0	0	Embezzlement	(	0	0	
Aggravated Assault	1	1	Extortion/Blackmail		0	0	
Simple Assault	7	6	False Pretenses		2 1 2 0	1 0	0
Intimidation	1	1	Credit Card/ATM Fraud Impersonation			0	
Stalking	0	0	Welfare Fraud		0 0	0	
Rape	0	0	Wire Fraud		0	0	0
Sodomy	0	0	Identity Theft		0	0	
Sexual Assault w/Object	0	0	Hacking/Computer Invasion		0	0	
Fondling	0	0	Motor Vehicle Theft Robbery		3 1 0 0	1	0
Incest	0	0	Stolen Property Offenses		1 1	1	
Statutory Rape	0	0	Pocket-picking		0	0	
Kidnapping/Abduction	2	0	Purse-snatching	(	0	O	0
Total	11	8	Shoplifting		0	0	
			Theft From Building		0 0	0	
Group B Arrests			Theft From Coin Machine Theft From Motor Vehicle		1 0	0	
Offense	Adult	Juvenile	Theft of Motor Vehicle Parts		0 0	0	
Bad Checks	0	0	All Other Larceny	1:	1 0	0	0
Curfew/Loitering/Vagrancy		0	Crimes Against Society				
Disorderly Conduct	10	0	Animal Cruelty	1	0	C	0
DUI	102	1	Drug/Narcotic Violations	56		49	
Family-Non Violent	0	0	Drug Equipment Violations	63		33	
Liquor Law Violations	13	9	Betting/Wagering Operating/Promoting Gambling	0		0	
Peeping Tom	0	0	Gambling Equipment Violations	0		C	
Trespass	1	0	Sports Tampering	0			
All Other Offenses	43	1	Pornography/Obscene Material	0		C	
Total Group B	169	11	Prostitution	0		C	
Total Group B	109	11	Prostitution Assisting/Promoting	0		C	
			Purchasing Prostitution Weapon Law Violations	0		0	0
			Weapon Law Violations Total Group A Offenses	177		98	-
			Total Group A Offerises	177	121	90	1

# <u>Northwood Police Department – 2017</u>

2017 Population Estimate	е	913		Offen	ses	Arre	ests
Offense Overview			Group A Offenses	Reported	Cleared	Adult	Juvenile
Offense Total		17	Crimes Against Persons				
Number Cleared		1	Murder	0	0		0
Percent Cleared		5.88 %	Negligent Manslaughter	0	0		0
			Kidnapping/Abduction Rape	0	0		0
Group A Crimes per 100 population	,000	1,862.0	Sodomy	0	0		0
Arrest Overview			Sexual Assault w/Object Fondling	0 0	0	0	0 0
Total Arrests		3	Incest Statutory Rape	0 0	0		0
Adult Arrests		3	Aggravated Assault	1	0		0
		0	Simple Assault	3	1	1	0
Juvenile Arrests			Intimidation	1	0	0	0
Unknown Age		0	Stalking	0	0		0
Arrests per 100,000 popula	ation	328.6	Commercial Sex Acts Involuntary Servitude	0	0		0
7 11 00 to por 100,000 popul	2001	020.0	Crimes Against Property	U	U	U	U
Average number offenses/	incident	1.00				1	
			Arson		0		
Domestic Incident Victims			Bribery Burglary		0 0		
	D	01 1	Counterfeiting/Forgery		0 0		
Offense	Reported	Cleared	Destruction/Damage/Vandalism	Į.	0	C	0
Murder	0	0	Embezzlement	(	0	C	0
Aggravated Assault	1	0	Extortion/Blackmail		0		
Simple Assault	2	1	False Pretenses		0		
Intimidation	1	0	Credit Card/ATM Fraud Impersonation	(		1	1
Stalking	0	0	Welfare Fraud		0 0		
Rape	0	0	Wire Fraud		0		
Sodomy	0	0	Identity Theft	(	0	C	0
Sexual Assault w/Object	0	0	Hacking/Computer Invasion		0	1	
Fondling	0	0	Motor Vehicle Theft		0	1	
Incest	0	0	Robbery Stolen Property Offenses		0 0		
Statutory Rape	0	0	Pocket-picking		0		
Kidnapping/Abduction	0	0	Purse-snatching	(	0	c	0
Total	4	1	Shoplifting	(	0	C	0
			Theft From Building		0		0
Group B Arrests			Theft From Coin Machine		0		
Offense	Adult	Juvenile	Theft From Motor Vehicle Theft of Motor Vehicle Parts		0 L 0		
Bad Checks	0	0	All Other Larceny		. 0		
Curfew/Loitering/Vagrancy		0	Crimes Against Society				
		-	Animal Cruelty	C	0	C	0
Disorderly Conduct	0	0	Drug/Narcotic Violations				
DUI	0	0	Drug Equipment Violations	0			
Family-Non Violent	0	0	Betting/Wagering	C	0	c	0
Liquor Law Violations	0	0	Operating/Promoting Gambling	0			
Peeping Tom -	0	0	Gambling Equipment Violations	0		1	
Trespass	2	0	Sports Tampering Pornography/Obscene Material	0			
All Other Offenses	0	0	Prostitution				
Total Group B	2	0	Prostitution Assisting/Promoting	0		1	1
			Purchasing Prostitution	O	0	C	0
			Weapon Law Violations	0			
			Total Group A Offenses	17	1	1	0

#### Oakes Police Department – 2017

2017 Population Estimate	е	1,769		Offer	ises	Arre	ests
Offense Overview			Group A Offenses	Reported	Cleared	Adult	Juvenile
Offense Total		37	Crimes Against Persons				
Number Cleared		19	Murder	0	0	0	0
Percent Cleared		51.35 %	Negligent Manslaughter	0	0	1	0
			Kidnapping/Abduction Rape	2 0	0	0	0
Group A Crimes per 100 population	,000	2,091.6	Sodomy Sexual Assault w/Object	0	0	1	0
Arrest Overview			Fondling Incest	5 0	0		0
Total Arrests		27	Statutory Rape	0	0	0	0
Adult Arrests		26	Aggravated Assault	1	1	2	0
Juvenile Arrests		1	Simple Assault Intimidation	4 0	4	2 0	0
Unknown Age		0	Stalking	4	0	0	0
			Commercial Sex Acts	0	0	0	0
Arrests per 100,000 popula	ation	1,526.3	Involuntary Servitude	0	0	0	0
			Crimes Against Property				
Average number offenses/	incident	1.23	Arson		0 0	0	0
Domestic Incident			Bribery			0	
Victims			Burglary	4	4 3	0	0
Offense	Reported	Cleared	Counterfeiting/Forgery	:	1 0		0
Murder	0	0	Destruction/Damage/Vandalism		5 4	0	1
Aggravated Assault	1	1	Embezzlement Extortion/Blackmail		1	0	0
Simple Assault	3	3	False Pretenses		0 0	_	1
Intimidation	0	0	Credit Card/ATM Fraud		0		1
	0	0	Impersonation		0	0	0
Stalking	1	0	Welfare Fraud	(	0	0	0
Rape	0	0	Wire Fraud	(	1	0	0
Sodomy	0	0	Identity Theft		0		1
Sexual Assault w/Object	0	0	Hacking/Computer Invasion  Motor Vehicle Theft		0 0	0	
Fondling	0	0	Robbery				1
Incest	0	0	Stolen Property Offenses		0	0	0
Statutory Rape	0	0	Pocket-picking	(	0	0	0
Kidnapping/Abduction	0	0	Purse-snatching		0	0	0
Total	5	4	Shoplifting	(	1		
			Theft From Building Theft From Coin Machine		0 0		
Group B Arrests			Theft From Motor Vehicle		0 0		
Offense	Adult	Juvenile	Theft of Motor Vehicle Parts		0		
Bad Checks	0	0	All Other Larceny	!	5 2	1	0
Curfew/Loitering/Vagrancy	0	0	Crimes Against Society				
Disorderly Conduct	2	0	Animal Cruelty	C	0	0	0
DUI	6	0	Drug/Narcotic Violations	4	3	4	0
Family-Non Violent	0	0	Drug Equipment Violations	2			
Liquor Law Violations	3	0	Betting/Wagering Operating/Promoting Gambling	0		0	
Peeping Tom	0	0	Gambling Equipment Violations			0	1
Trespass	0	0	Sports Tampering			-	1
All Other Offenses	5	0	Pornography/Obscene Material	O		0	
Total Group B	16		Prostitution	O	0	0	0
Total Group B	16	U	Prostitution Assisting/Promoting	0		0	1
			Purchasing Prostitution	0		0	
			Weapon Law Violations Total Group A Offenses	37			
			Total Group A Offenses	3/	19	10	'

# Powers Lake Police Department – 2017

2017 Population Estimate	е	296		Offen	ses	Arre	ests
Offense Overview			Group A Offenses	Reported	Cleared	Adult	Juvenile
Offense Total		10	Crimes Against Persons				
Number Cleared		1	Murder	0	0	0	0
Percent Cleared		10.00 %	Negligent Manslaughter	0	0	0	0
			Kidnapping/Abduction Rape	0	0	0 0	0 0
Group A Crimes per 100 population	,000	3,378.4	Sodomy	0	0	0	0
population			Sexual Assault w/Object	0	0	0	0
Arrest Overview			Fondling Incest	0	0	0 0	0 0
Total Arrests		4	Statutory Rape	0	0	0	0
Adult Arrests		4	Aggravated Assault	0	0	0	0
Juvenile Arrests		0	Simple Assault	0	0	0	0
Unknown Age		0	Intimidation Stalking	0 0	0	0 0	0 0
Onknown 7 tgc		O	Commercial Sex Acts	0	0	0	0
Arrests per 100,000 popula	ation	1,351.4	Involuntary Servitude	0	0	0	0
			Crimes Against Property				
Average number offenses/	incident	1.00	Arson	(	0	0	0
Domestic Incident			Bribery	(	0	0	0
Victims			Burglary	2		0	
Offense	Reported	Cleared	Counterfeiting/Forgery Destruction/Damage/Vandalism	2		1 0	-
Murder	0	0	Embezzlement			0	
Aggravated Assault	0	0	Extortion/Blackmail	(		0	
Simple Assault	0	0	False Pretenses	(	0	0	0
Intimidation	0	0	Credit Card/ATM Fraud	1		0	
Stalking	0	0	Impersonation Welfare Fraud	(	1	0	
Rape	0	0	Wire Fraud			0	
Sodomy	0	0	Identity Theft	(	0	0	0
Sexual Assault w/Object	0	0	Hacking/Computer Invasion	(		0	1
Fondling	0	0	Motor Vehicle Theft Robbery	(	1	0	
Incest	0	0	Stolen Property Offenses			0	1
Statutory Rape	0	0	Pocket-picking	(		0	1
Kidnapping/Abduction	0	0	Purse-snatching	(	0	0	0
Total	0	0	Shoplifting	(	0	0	0
			Theft From Building Theft From Coin Machine		0 0	0	0
Group B Arrests			Theft From Motor Vehicle	1	0	0	
Offense	Adult	Juvenile	Theft of Motor Vehicle Parts	1	L 0	0	0
Bad Checks	0	0	All Other Larceny	(	0	0	0
Curfew/Loitering/Vagrancy	0	0	Crimes Against Society				
Disorderly Conduct	0	0	Animal Cruelty	0		0	
DUI	0	0	Drug/Narcotic Violations Drug Equipment Violations	0		0	
Family-Non Violent	0	0	Betting/Wagering	0		0	1
Liquor Law Violations	2	0	Operating/Promoting Gambling	0		0	
Peeping Tom	0	0	Gambling Equipment Violations	0		0	1
Trespass	0	0	Sports Tampering	0		0	_
All Other Offenses	1	0	Pornography/Obscene Material Prostitution	0		0	_
Total Group B	3	0	Prostitution Assisting/Promoting	0		0	
			Purchasing Prostitution	0		0	
			Weapon Law Violations	0		0	
			Total Group A Offenses	10	1	1	0

# **Ray Police Department – 2017**

2017 Population Estimat	е	838		Offer	ises	Arre	ests
Offense Overview			Group A Offenses	Reported	Cleared	Adult	Juvenile
Offense Total		6	Crimes Against Persons				
Number Cleared		0	Murder	0	0	0	0
		· ·	Negligent Manslaughter	0	0	0	0
Percent Cleared		0.00 %	Kidnapping/Abduction	0	0		0
Group A Crimes per 100	,000	716.0	Rape Sodomy	0	0	0	0
population			Sexual Assault w/Object	0	0	1	0
Arrest Overview			Fondling	0	0	0	0
			Incest	0	0	0	0
Total Arrests		0	Statutory Rape	0	0		0
Adult Arrests		0	Aggravated Assault	1 0	0	0	0
Juvenile Arrests		0	Simple Assault Intimidation	1	0	0	0
Unknown Age		0	Stalking	0	0	0	0
			Commercial Sex Acts	0	0	0	0
Arrests per 100,000 popul	ation	0.0	Involuntary Servitude	0	0	0	0
Average number offenses	/incident	1.00	Crimes Against Property				
Average number offenses	incident	1.00	Arson		0 0	0	0
Domestic Incident			Bribery		0 0	0	0
Victims			Burglary		0 0		
Offense	Reported	Cleared	Counterfeiting/Forgery Destruction/Damage/Vandalism		0 0		1
Murder	0	0	Embezzlement		0 0	0	1
Aggravated Assault	1	0	Extortion/Blackmail		0 0		1
Simple Assault	0	0	False Pretenses		0 0	0	0
Intimidation	0	0	Credit Card/ATM Fraud		0 0		1
Stalking	0	0	Impersonation		0 0		1
Rape	0	0	Welfare Fraud Wire Fraud		0 0	0	1
Sodomy	0	0	Identity Theft		0 0		1
Sexual Assault w/Object	0	0	Hacking/Computer Invasion		0 0		
Fondling	0	0	Motor Vehicle Theft		2 0	0	0
Incest	0	0	Robbery		0 0	0	1
Statutory Rape	0	0	Stolen Property Offenses		0 0	0	1
Kidnapping/Abduction	0	0	Pocket-picking Purse-snatching		0 0	0	
Total	1	0	Shoplifting		0 0		
Total	•	٥	Theft From Building		0 0	0	0
Group B Arrests			Theft From Coin Machine		0 0	0	1
	∧ dul±	lunconilo	Theft From Motor Vehicle		0 0		l I
Offense	Adult	Juvenile	Theft of Motor Vehicle Parts All Other Larceny		0 0		1
Bad Checks	0	0	Crimes Against Society		2 0	U	U
Curfew/Loitering/Vagrancy		0			, -		
Disorderly Conduct	0	0	Animal Cruelty Drug/Narcotic Violations	(			
DUI	0	0	Drug Equipment Violations				l I
Family-Non Violent	0	0	Betting/Wagering	(			1
Liquor Law Violations	0	0	Operating/Promoting Gambling	(	0	0	0
Peeping Tom	0	0	Gambling Equipment Violations	(			1
Trespass	0	0	Sports Tampering	(			1
All Other Offenses	0	0	Pornography/Obscene Material Prostitution	(		0	0
Total Group B	0	0	Prostitution Assisting/Promoting			0	
			Purchasing Prostitution	(			
			Weapon Law Violations	(			
			Total Group A Offenses	•	0	0	0

# **Rolla Police Department – 2017**

2017 Population Estimate	9	1,331		Offer	ses	Arre	ests
Offense Overview			Group A Offenses	Reported	Cleared	Adult	Juvenile
Offense Total		20	Crimes Against Persons				
Number Cleared		14	Murder	0	0	0	0
Percent Cleared		70.00 %	Negligent Manslaughter	0	0	0	0
			Kidnapping/Abduction Rape	0 0	0		0
Group A Crimes per 100 population	,000	1,502.6	Sodomy	0	0	0	0
population			Sexual Assault w/Object	0	0	0	0
Arrest Overview			Fondling	0	0	0	0
Total Arrests		26	Incest Statutory Rape	0 0	0		0
Adult Arrests			Aggravated Assault	0	0	0	0
Juvenile Arrests		1	Simple Assault	3	3	3	0
		0	Intimidation	0	0	0	0
Unknown Age		U	Stalking Commercial Sex Acts	0 0	0	0	0
Arrests per 100,000 popula	ation	1,953.4	Involuntary Servitude	0	0	0	0
			Crimes Against Property				
Average number offenses/	incident	1.05	Arson	(	0	0	0
Domestic Incident			Bribery	(	0	O	0
Victims			Burglary	:			
Offense	Reported	Cleared	Counterfeiting/Forgery			_	-
Murder	0	0	Destruction/Damage/Vandalism Embezzlement			0	
Aggravated Assault	0	0	Extortion/Blackmail	(			
Simple Assault	3	3	False Pretenses	(	0	0	0
Intimidation	0	0	Credit Card/ATM Fraud	(			
Stalking	0	0	Impersonation Welfare Fraud	(		0	
Rape	0	0	Wire Fraud			_	_
Sodomy	0	0	Identity Theft	(	0	0	0
Sexual Assault w/Object	0	0		(		_	
Fondling	0	0	Motor Vehicle Theft Robbery			0	_
Incest	0	0	Stolen Property Offenses		1	1	_
Statutory Rape	0	0	Pocket-picking	(	0	O	0
Kidnapping/Abduction	0	0	Purse-snatching	(	T T	0	_
Total	3	3	Shoplifting	8		8	
			Theft From Building Theft From Coin Machine				
Group B Arrests			Theft From Motor Vehicle				
Offense	Adult	Juvenile	Theft of Motor Vehicle Parts	(			
Bad Checks	0	0	All Other Larceny		. 1	O	0
Curfew/Loitering/Vagrancy	0	0	Crimes Against Society				
Disorderly Conduct	4	1	Animal Cruelty	0		0	
DUI	2	0	Drug/Narcotic Violations Drug Equipment Violations	1 0	1 0		
Family-Non Violent	0	0	Betting/Wagering	0	0	C	
Liquor Law Violations	2	0	Operating/Promoting Gambling	0	0	c	0
Peeping Tom	0	0	Gambling Equipment Violations	0		-	
Trespass	2	0	Sports Tampering Pornography/Obscene Material	0	0	0	
All Other Offenses	1	0	Prostitution	0	0	o c	_
Total Group B	11	1	Prostitution Assisting/Promoting	0	0	d	_
			Purchasing Prostitution	0		-	
			Weapon Law Violations	0	0	0	
			Total Group A Offenses	20	14	14	0

# **Rugby Police Department – 2017**

2017 Population Estimate	9	2,806		Offen	ses	Arre	ests
Offense Overview			Group A Offenses	Reported	Cleared	Adult	Juvenile
Offense Total		113	Crimes Against Persons				
Number Cleared		36	Murder	0	0	0	0
Percent Cleared		31.86 %	Negligent Manslaughter	0	0	1	0
reiceili Cleareu		31.00 %	Kidnapping/Abduction	0 0	0	1	0 0
Group A Crimes per 100 population	,000	4,027.1	Rape Sodomy	0	0	1	0
population			Sexual Assault w/Object	0	0	0	0
Arrest Overview			Fondling	4	0	1	0
Total Arrests		86	Incest Statutory Rape	0 1	0	0 0	0 0
Adult Arrests		81	Aggravated Assault	2	2	1	0
		5	Simple Assault	13	8		1
Juvenile Arrests			Intimidation	3	1	1	0
Unknown Age		0	Stalking	3	0	0	0
Arrests per 100,000 popula	ation	3,064.9	Commercial Sex Acts Involuntary Servitude	0	0	1	0
		2,22	Crimes Against Property	U	<u> </u>	U	U
Average number offenses/	incident	1.23	Arson		1	1	0
Damastic Institut			Bribery	- (			1
Domestic Incident Victims			Burglary		1		
Offense	Reported	Cleared	Counterfeiting/Forgery	1		0	0
Murder	0	0	Destruction/Damage/Vandalism		_		
Aggravated Assault	2	2	Embezzlement Extortion/Blackmail	(	1		
Simple Assault	11	8	False Pretenses		1		
Intimidation	2	0	Credit Card/ATM Fraud	2			0
Stalking	2	0	Impersonation	1			1
Rape	0	0	Welfare Fraud	(			
Sodomy	0	0	Wire Fraud Identity Theft				
Sexual Assault w/Object	0	0	Hacking/Computer Invasion	(			
Fondling	3	0	Motor Vehicle Theft	13	3	0	0
Incest	0	0	Robbery		0		
Statutory Rape	1	0	Stolen Property Offenses	(			_
Kidnapping/Abduction	0	0	Pocket-picking Purse-snatching	(			
Total	21	10					1
Total		10	Theft From Building	6	5 2	0	0
Group B Arrests			Theft From Coin Machine	1			_
Offense	Adult	Juvenile	Theft From Motor Vehicle Theft of Motor Vehicle Parts		0		
		o o	All Other Larceny	28			
Bad Checks	0	-	Crimes Against Society	2.	,	_	_
Curfew/Loitering/Vagrancy		0	Animal Cruelty	0	0	0	0
Disorderly Conduct	4	0 0	Drug/Narcotic Violations	5			
DUI Eamily-Non Violent	20	0	Drug Equipment Violations	9			
Family-Non Violent	2	-	Betting/Wagering	0			
Liquor Law Violations	8	3	Operating/Promoting Gambling	0			
Peeping Tom	1	0 0	Gambling Equipment Violations Sports Tampering	0 0			
Trespass All Other Offenses	30	0	Pornography/Obscene Material	0			
	20	_	Prostitution	0	0	0	0
Total Group B	55	3	Prostitution Assisting/Promoting	0	0		
			Purchasing Prostitution	0	0		
			Weapon Law Violations Total Group A Offenses	113	_		-
			- Call Group A Officiacs	113			

# **Sherwood Police Department – 2017**

2017 Population Estimat	е	250		Offer	ises	Arre	ests
Offense Overview			Group A Offenses	Reported	Cleared	Adult	Juvenile
Offense Total		8	Crimes Against Persons				
Number Cleared		0	Murder	0	0	0	0
Percent Cleared		0.00 %	Negligent Manslaughter	0	0	0	0
			Kidnapping/Abduction Rape	0 0	0		0
Group A Crimes per 100 population	,000	3,200.0	Sodomy	0	0	0	0
			Sexual Assault w/Object	0	0	0	0
Arrest Overview			Fondling Incest	0 0	0	0	0
Total Arrests		0	Statutory Rape	0	0		
Adult Arrests		0	Aggravated Assault	0	0	0	0
Juvenile Arrests		0	Simple Assault	0	0	0	0
Unknown Age		0	Intimidation Stalking	0 0	0	0	0
G.i.i.i.o.ii.i.r.igo		·	Commercial Sex Acts	0	0	·	0
Arrests per 100,000 popul	ation	0.0	Involuntary Servitude	0	0	0	0
A	/:t	4.00	Crimes Against Property				
Average number offenses	incident	1.00	Arson	(	0	0	0
Domestic Incident			Bribery		0		
Victims			Burglary Counterfeiting/Forgery		0 0	0	
Offense	Reported	Cleared	Destruction/Damage/Vandalism			0	_
Murder	0	0	Embezzlement	(	0	0	0
Aggravated Assault	0	0	Extortion/Blackmail		0	0	
Simple Assault	0	0	False Pretenses		0	0	
Intimidation	0	0	Credit Card/ATM Fraud Impersonation		0 0	0	_
Stalking	0	0	Welfare Fraud		0	0	
Rape	0	0	Wire Fraud	(	0	0	0
Sodomy	0	0	Identity Theft		0	0	
Sexual Assault w/Object	0	0	Hacking/Computer Invasion  Motor Vehicle Theft		0 0	0	
Fondling	0	0	Robbery		0	0	
Incest	0	0	Stolen Property Offenses	(	0	0	0
Statutory Rape Kidnapping/Abduction	0	0	Pocket-picking		0	0	
	0	0	Purse-snatching Shoplifting	1	0 0	0	1
Total	U	0	Theft From Building	1	2 0	0	
Group B Arrests			Theft From Coin Machine	(	0	0	0
Offense	Adult	Juvenile	Theft From Motor Vehicle		0		
			Theft of Motor Vehicle Parts All Other Larceny		0 0	0	
Bad Checks	. 0	0 0	Crimes Against Society		,		, J
Curfew/Loitering/Vagrancy Disorderly Conduct	0 0	0	Animal Cruelty	C	0	O	0
DUI	0	0	Drug/Narcotic Violations	0			
Family-Non Violent	0	0	Drug Equipment Violations	C	0	0	
Liquor Law Violations	0	0	Betting/Wagering	0		0	
Peeping Tom	0	0	Operating/Promoting Gambling Gambling Equipment Violations	0		0	
Trespass	0	0	Sports Tampering			0	
All Other Offenses	0	0	Pornography/Obscene Material	C	0	O	0
Total Group B	0	0	Prostitution (2)	0		0	
		٦	Prostitution Assisting/Promoting Purchasing Prostitution	0		0	
			Weapon Law Violations			0	
			Total Group A Offenses	8		0	

### **South Heart Police Department – 2017**

2017 Population Estimat	e	448		Offer	ises	Arre	ests
Offense Overview			Group A Offenses	Reported	Cleared	Adult	Juvenile
Offense Total		0	Crimes Against Persons				
Number Cleared		0	Murder	0	0	0	0
Percent Cleared		0.00 %	Negligent Manslaughter	0	0	0	0
Percent Cleared		0.00 %	Kidnapping/Abduction	0	0		0
Group A Crimes per 100	,000	0.0	Rape Sodomy	0	0	0	0
population			Sexual Assault w/Object	0	0	1	0
Arrest Overview			Fondling	0	0	0	0
		_	Incest	0	0		0
Total Arrests		0	Statutory Rape	0	0		0
Adult Arrests		0	Aggravated Assault Simple Assault	0	0	0	0
Juvenile Arrests		0	Intimidation	0	0	0	0
Unknown Age		0	Stalking	0	0	0	0
			Commercial Sex Acts	0	0	0	0
Arrests per 100,000 popula	ation	0.0	Involuntary Servitude	0	0	0	0
Average number offenses/	incident	0.00	Crimes Against Property				
Average number offenses/	incident	0.00	Arson	(	0	0	0
Domestic Incident			Bribery		0		1
Victims			Burglary		0		
Offense	Reported	Cleared	Counterfeiting/Forgery Destruction/Damage/Vandalism		0 0		0
Murder	0	0	Embezzlement			0	
Aggravated Assault	0	0	Extortion/Blackmail		0	0	0
Simple Assault	0	0	False Pretenses		0	0	0
Intimidation	0	0	Credit Card/ATM Fraud		0		0
Stalking	0	0	Impersonation Welfare Fraud		0 0	0	0
Rape	0	0	Wire Fraud		0 0		1
Sodomy	0	0	Identity Theft		0 0		
Sexual Assault w/Object	0	0	Hacking/Computer Invasion		0	0	0
Fondling	0	0	Motor Vehicle Theft		0		1
Incest	0	0	Robbery		0	0	0
Statutory Rape	0	0	Stolen Property Offenses Pocket-picking		0 0	0	0
Kidnapping/Abduction	0	0	Purse-snatching			0	0
Total	0	0	Shoplifting		0	0	0
			Theft From Building		0	0	0
Group B Arrests			Theft From Coin Machine		0		
Offense	Adult	Juvenile	Theft From Motor Vehicle Theft of Motor Vehicle Parts		0 0		0
Bad Checks	0	0	All Other Larceny				1
		0	Crimes Against Society				
Curfew/Loitering/Vagrancy	0 0	0	Animal Cruelty	(	0	0	0
Disorderly Conduct DUI		0	Drug/Narcotic Violations				
	0		Drug Equipment Violations	C			0
Family-Non Violent	0	0	Betting/Wagering	C			0
Liquor Law Violations	0	0	Operating/Promoting Gambling	(			1
Peeping Tom	0	0	Gambling Equipment Violations Sports Tampering	(			0
Trespass	0	0	Pornography/Obscene Material				0
All Other Offenses	0	0	Prostitution			0	0
Total Group B	0	0	Prostitution Assisting/Promoting	C	0	0	0
			Purchasing Prostitution	(			
			Weapon Law Violations				
			Total Group A Offenses	C	0	0	0

# **Stanley Police Department – 2017**

2017 Population Estimate	9	2,974		Offer	ises	Arre	ests
Offense Overview			Group A Offenses	Reported	Cleared	Adult	Juvenile
Offense Total		28	Crimes Against Persons				
Number Cleared		23	Murder	0	0	0	0
Percent Cleared		82.14 %	Negligent Manslaughter	0	0	1	0
			Kidnapping/Abduction Rape	0 0	0	0	0
Group A Crimes per 100 population	,000	941.5	Sodomy Sexual Assault w/Object	0	0	1	0
Arrest Overview			Fondling Incest	0	0		0
Total Arrests		52	Statutory Rape	0	0	0	0
Adult Arrests		41	Aggravated Assault	0	0		0
Juvenile Arrests		11	Simple Assault Intimidation	7 0	6 0	6 0	0
Unknown Age		0	Stalking	0	0	0	0
g			Commercial Sex Acts	0	0	1	0
Arrests per 100,000 popula	ation	1,748.5	Involuntary Servitude	0	0	0	0
			Crimes Against Property				
Average number offenses/	incident	1.40	Arson		0	0	0
Domestic Incident			Bribery		0		1
Victims			Burglary	(	0	0	0
Offense	Reported	Cleared	Counterfeiting/Forgery	(	0	0	1
Murder	0	0	Destruction/Damage/Vandalism		3 2	1	1
Aggravated Assault	0	0	Embezzlement Extortion/Blackmail		0 0	0	1
Simple Assault	7	6	False Pretenses		1 1	1	1
Intimidation	0	0	Credit Card/ATM Fraud		0		
	_	0	Impersonation		0	0	0
Stalking	0	0	Welfare Fraud	(	0	0	0
Rape	0	0	Wire Fraud		0	0	1
Sodomy	0	0	Identity Theft		0		1
Sexual Assault w/Object	0	0	Hacking/Computer Invasion Motor Vehicle Theft		0 0	0	
Fondling	0	0	Robbery			1	1
Incest	0	0	Stolen Property Offenses	(	0	0	0
Statutory Rape	0	0	Pocket-picking	(	0	0	0
Kidnapping/Abduction	0	0	Purse-snatching	(	0	0	1
Total	7	6	Shoplifting		0		1
			Theft From Building Theft From Coin Machine		0 0		
Group B Arrests			Theft From Motor Vehicle		0 0	_	
Offense	Adult	Juvenile	Theft of Motor Vehicle Parts		0		
Bad Checks	0	0	All Other Larceny	:	2 1	1	0
Curfew/Loitering/Vagrancy	0	0	Crimes Against Society				
Disorderly Conduct	2	1	Animal Cruelty	C	0	0	0
DUI	10	n	Drug/Narcotic Violations	8		4	. 5
Family-Non Violent	0	0	Drug Equipment Violations	5		1	
Liquor Law Violations	9	5	Betting/Wagering	0			
Peeping Tom	0	0	Operating/Promoting Gambling Gambling Equipment Violations	0		0	
Trespass	1	0	Sports Tampering			-	
All Other Offenses		0	Pornography/Obscene Material			0	
	3		Prostitution	O		0	0
Total Group B	25	6	Prostitution Assisting/Promoting	O		0	0
			Purchasing Prostitution	0		0	
			Weapon Law Violations	1		1	
			Total Group A Offenses	28	23	16	5

# **Steele Police Department – 2017**

Number Cleared	2017 Population Estimat	e	707		Offen	ises	Arre	ests
Murder   Claared   12   Number   Claared   12   Number   Claared   12   Number   Claared   12   Negligant Manslaughter   0	Offense Overview			Group A Offenses	Reported	Cleared	Adult	Juvenile
Number Cleared	Offense Total		23	Crimes Against Persons				
Percent Cleared			_		0	0	0	0
Rape							1	0
Serval Assault w/Object	i ercent Oleareu						1	
Arrest Overview  Total Arrests  13		,000	3,253.2	·			1	0
Total Arrests	population			Sexual Assault w/Object	0	0	0	0
Total Arrests	Arrest Overview						1	0
Adult Arrests	Total Arrests		13			-	1	0
Unknown Age	Adult Arrests				0	0	0	0
Unknown Age			1	T	6			0
Arrests per 100,000 population			·					0
Arrests per 100,000 population	Offkriowri Age		U				1	1
Average number offenses/incident	Arrests per 100,000 popul	ation	1,838.8				1	0
Arson								
Domestic Incident   Victims   Sirbery   Domestic Incident   Victims   Sirbery   Burglary   Domestic Incident   Victims   Sirbery   Burglary   Domestic Incident   Do	Average number offenses	'incident	1.15		(	0	0	0
Victims         Reported         Cleared Murder         Cleared Murder         Counterfeiting/Forgery         0	Domestic Incident							
Destruction	Victims			Burglary	2	2 1	0	0
Murder	Offense	Reported	Cleared					1
Aggravated Assault         0         0         Extortion/Blackmail         0	Murder	0	0	_		_		1
Simple Assault         6         2         False Pretenses         0	Aggravated Assault	0	0					1
Impersonation	Simple Assault	6	2	•	(	0	0	0
Stalking	Intimidation	2	1	· ·				1
Rape	Stalking	0	0					
Sodomy	Rape	0	0					1
Motor Vehicle Theft	Sodomy	0	0					1
Robbery   Stolen Property Offenses   O   O   O   O   O   O   O   O   O	Sexual Assault w/Object	0	0	Hacking/Computer Invasion	(	0	0	0
Stolen Property Offenses   0   0   0   0   0   0   0   0   0	Fondling	0	0					
Statutory Rape         0         0         Pocket-picking         0         0         0           Kidnapping/Abduction         8         3         Pocket-picking         0         0         0         0           Total         8         3           Group B Arrests           Group B Arrests           Offense         Adult         Juvenile         1         1         0         0           Bad Checks         0         0         0         0         0         0         0           Bad Checks         0         0         0         0         0         0         0         0           Bad Checks         0         0         0         0         0         0         0         0           Curfew/Loitering/Vagrancy         0	Incest	0	0	1				
Note	Statutory Rape	0	0		1	1		
Theft From Building	Kidnapping/Abduction	0	0	· -	(	0		
Theft From Coin Machine	Total	8	3		1	1 1	0	1
Group B Arrests         Adult Juvenile         Theft From Motor Vehicle         2         0         0         0           Bad Checks         0					1			1
Offense         Adult         Juvenile         Theft of Motor Vehicle Parts         0         0         0           Bad Checks         0	Group B Arrests				(	1	_	1
Crimes Against Society   Conduct   1	Offense	Adult	Juvenile		(			
Disorderly Conduct 1 0 Drug/Narcotic Violations 0 0 0 0 0 0 0 0 0 0 0 0 0 0 0 0 0 0 0	Bad Checks	0	0	All Other Larceny	1	1 1	0	0
Disorderly Conduct			0	Crimes Against Society				
DUI         1         0           Family-Non Violent         2         0           Liquor Law Violations         0         0           Peeping Tom         0         0           Trespass         1         0           All Other Offenses         0         0           Total Group B         5         0           Purchasing Prostitution         0         0           Weapon Law Violations         0         0         0           0         0         0         0           0         0         0         0           0         0         0         0           0         0         0         0           0         0         0         0           0         0         0         0           0         0         0         0           0         0         0         0           0         0         0         0           0         0         0         0           0         0         0         0           0         0         0         0           0         0         0		1	0	Animal Cruelty	0	0	0	0
Eamily-Non Violent	DUI	1	0	_	0	0	0	0
Liquor Law Violations         0	Family-Non Violent	2	0	I				
Peeping Tom         0 <th< td=""><td>· ·</td><td></td><td>0</td><td></td><td></td><td></td><td></td><td></td></th<>	· ·		0					
Trespass         1         0         Sports Tampering         0         0         0         0         0           All Other Offenses         0         0         Pornography/Obscene Material         0         0         0         0         0           Total Group B         5         0         Prostitution         0         0         0         0         0           Prostitution Assisting/Promoting         0         0         0         0         0           Purchasing Prostitution         0         0         0         0           Weapon Law Violations         2         2         2         2         2         0	·	0	0					1
All Other Offenses 0 0 0 0 0 0 0 0 0 0 0 0 0 0 0 0 0 0	Trespass	1	0				-	1
Total Group B         5         0         Prostitution Prostitution Assisting/Promoting         0	All Other Offenses	0	0					1
Prostitution Assisting/Promoting 0 0 0 0 0 0 0 0 0 0 0 0 0 0 0 0 0 0 0		5	0					
Weapon Law Violations 2 2 2 0								1
					2			1
Total Group A Offenses 23 12 7				· · · · ·	23	12	7	1

# <u>Surrey Police Department – 2017</u>

2017 Population Estimat	е	1,453		Offen	ses	Arre	ests
Offense Overview			Group A Offenses	Reported	Cleared	Adult	Juvenile
Offense Total		23	Crimes Against Persons				
Number Cleared		7	Murder	0	0	0	0
Percent Cleared		30.43 %	Negligent Manslaughter	0	0		0
			Kidnapping/Abduction Rape	0 0	0	0	0
Group A Crimes per 100 population	0,000	1,582.9	Sodomy	0	0	0	0
population			Sexual Assault w/Object	0	0	0	0
Arrest Overview			Fondling	0	0		1
Total Arrests		18	Incest Statutory Rape	0 0	0	0	0
Adult Arrests			Aggravated Assault	0	0	0	0
Juvenile Arrests		1	Simple Assault	2	1	1	C
		-	Intimidation	4	0		C
Unknown Age		0	Stalking	3	0		0
Arrests per 100,000 popul	ation	1,238.8	Commercial Sex Acts Involuntary Servitude	0 0	0	0	0
состава раз		1,=0010	Crimes Against Property	U	<u> </u>	O O	
Average number offenses	/incident	1.44		(	0	O	0
<b>.</b>			Arson Bribery				
Domestic Incident Victims			Burglary	1			
Offense	Reported	Cleared	Counterfeiting/Forgery	1	. 0	0	0
Murder	0	0	Destruction/Damage/Vandalism	1		-	
Aggravated Assault	0	0	Embezzlement Extortion/Blackmail	(			
Simple Assault	2	1	False Pretenses	1		1	
Intimidation	0	0	Credit Card/ATM Fraud	(			
Stalking	0	0	Impersonation	(	0	0	0
Ĭ			Welfare Fraud	(			
Rape	0	0	Wire Fraud	(			
Sodomy	0	0 0	Identity Theft Hacking/Computer Invasion	(			
Sexual Assault w/Object	0	0	Motor Vehicle Theft	3	1		
Fondling	0	0	Robbery	1	0	0	0
Incest			Stolen Property Offenses	(	0		
Statutory Rape	0	0	Pocket-picking	(			
Kidnapping/Abduction		0	Purse-snatching Shoplifting	(	T T	0	0
Total	2	1	Theft From Building				0
Group B Arrests			Theft From Coin Machine	(	0	0	0
			Theft From Motor Vehicle	(			_
Offense	Adult	Juvenile	Theft of Motor Vehicle Parts	(			
Bad Checks	0	0	All Other Larceny Crimes Against Society	1	. 0	0	U
Curfew/Loitering/Vagrancy		0				_	_
Disorderly Conduct	0	0	Animal Cruelty Drug/Narcotic Violations	3		3	
DUI	9	0	Drug Equipment Violations	2			
Family-Non Violent	0	0	Betting/Wagering	0			
Liquor Law Violations	1	0	Operating/Promoting Gambling	0	0	O	0
Peeping Tom	0	0	Gambling Equipment Violations	0		-	-
Trespass	0	0	Sports Tampering  Pernography/Obscope Material	0	_		-
All Other Offenses	2	0	Pornography/Obscene Material Prostitution	0	_	_	_
Total Group B	12	0	Prostitution Assisting/Promoting	0	_	_	_
			Purchasing Prostitution	0	0	O	0
			Weapon Law Violations	0			
			Total Group A Offenses	23	7	5	1

### <u>Thompson Police Department – 2017</u>

Offense Total   9	2017 Population Estimate	9	1,016		Offer	ises	Arre	ests
Murder Cleared	Offense Overview			Group A Offenses	Reported	Cleared	Adult	Juvenile
Percent Cleared	Offense Total		9	Crimes Against Persons				
Percent Cleared	Number Cleared		0					
Rape			0.00%	l .			1	
Section   Sect	i ercent Oleareu		0.00 /8		_		1	
Fondling		,000	885.8	Sodomy	0	0	0	0
Total Arrests	Arrest Overview			Fondling	0	0	0	0
Duvenile Arrests	Total Arrests		0		_		1	
Unknown Age	Adult Arrests		0	Aggravated Assault	1	0	0	0
Unknown Age	Juvenile Arrests		0	T	_		-	
Arrests per 100,000 population			0		_		1	
Arrests per 100,000 population	Olikilowii Age		O				1	
Average number offenses/incident	Arrests per 100,000 popula	ation	0.0				1	
Arson				<u>'</u>		_	-	_
Domestic Incident Victims	Average number offenses/	incident	1.29			n 0	0	0
Domestic Incident   Victims   Content   Cleared   Clea								
Offense				'				
Destruction/Damage/Vandalism   6		Penorted	Cleared	Counterfeiting/Forgery		0	0	0
Aggravated Assault				Destruction/Damage/Vandalism		5 0	0	0
Simple Assault		_						
Credit Card/ATM Fraud		_	-	•			_	
Impersonation	,	_	_					
Stalking		0	0	· ·				
Sodomy	Stalking	0	0					
Sexual Assault w/Object	Rape	0	0	Wire Fraud		0	0	0
Motor Vehicle Theft	Sodomy	0	0	1	(	0	0	0
Robbery   Color   Co	Sexual Assault w/Object	0	0					
Statutory Rape	Fondling	0	0					
Statutory Rape         0	Incest	0	0	1 · · · · · · · · · · · · · · · · · · ·				1
Purse-snatching	Statutory Rape	0	0	The state of the s			_	1
Company	Kidnapping/Abduction	0	0					
Theft From Coin Machine	Total	0	0			0	0	0
Group B Arrests         Adult Juvenile         Theft From Motor Vehicle         0         <				_				
Offense         Adult         Juvenile         Theft of Motor Vehicle Parts         0 </td <td>Group B Arrests</td> <td></td> <td></td> <td></td> <td></td> <td>1</td> <td>_</td> <td>1</td>	Group B Arrests					1	_	1
Bad Checks		Δdult	luvenile					
Curfew/Loitering/Vagrancy								1
Disorderly Conduct 0 0 0 0 0 0 0 0 0 0 0 0 0 0 0 0 0 0 0								J
DUI         0			_			_		0
Drug Equipment Violations   O   O   O   O   O   O   O   O	*		0					
Betting/Wagering			0					
Peeping Tom         0 <td< td=""><td>•</td><td></td><td>Ĭ</td><td>Betting/Wagering</td><td>d</td><td></td><td></td><td></td></td<>	•		Ĭ	Betting/Wagering	d			
Trespass         0<	· ·		0		C	0	0	0
All Other Offenses 0 0 0 0 0 0 0 0 0 0 0 0 0 0 0 0 0 0	Peeping Tom	0	0					1
Prostitution         0 <t< td=""><td>Trespass</td><td>0</td><td>0</td><td></td><td>1</td><td></td><td></td><td>1</td></t<>	Trespass	0	0		1			1
Total Group B         0         <	All Other Offenses	0	0					
Purchasing Prostitution 0 0 0 0 0 Weapon Law Violations 0 0 0 0	Total Group B	0	0					
Weapon Law Violations 0 0 0 0					1			1
Total Group A Offenses 9 0 0					C	0	0	0
				Total Group A Offenses	9	0	0	0

# <u>Tioga Police Department – 2017</u>

2017 Population Estimate	е	1,607		Offer	ses	Arre	ests
Offense Overview			Group A Offenses	Reported	Cleared	Adult	Juvenile
Offense Total		78	Crimes Against Persons				
Number Cleared		16	Murder	0	0	0	0
Percent Cleared		20.51 %	Negligent Manslaughter	0	0	0	0
			Kidnapping/Abduction Rape	0 1	0	0 0	0 0
Group A Crimes per 100 population	,000	4,853.8	Sodomy	0	0	0	0
population			Sexual Assault w/Object	0	0	0	0
Arrest Overview			Fondling 	0	0	0	0
Total Arrests		26	Incest Statutory Rape	0 0	0	0 0	0 0
Adult Arrests			Aggravated Assault	3	1	1	0
Juvenile Arrests		2	Simple Assault	11	4	4	0
		_	Intimidation	2	1	1	0
Unknown Age		0	Stalking	0	0	0	0
Arrests per 100,000 popula	ation	1,617.9	Commercial Sex Acts Involuntary Servitude	0 0	0	0 0	0 0
		,-	Crimes Against Property	Ü		Ü	Ü
Average number offenses/	incident	1.15	Arson		0	0	0
Domestic Incident			Bribery		0 0		
Victims			Burglary		1 0	0	
Offense	Reported	Cleared	Counterfeiting/Forgery	(	0	0	1
Murder	0	0	Destruction/Damage/Vandalism		0 0	0	
Aggravated Assault	1	1	Embezzlement Extortion/Blackmail		0 0	0	1
Simple Assault	8	4	False Pretenses		0	0	1
Intimidation	0	0	Credit Card/ATM Fraud	;	3 0	0	0
Stalking	0	0	Impersonation		0	0	
Rape	0	0	Welfare Fraud Wire Fraud		0 0	0	
Sodomy	0		Identity Theft		0 0	0	
Sexual Assault w/Object	0	0		(	0	0	0
Fondling	0	0	Motor Vehicle Theft		1 0	0	1
Incest	0	0	Robbery		0	0	1
Statutory Rape	0	0	Stolen Property Offenses Pocket-picking		0 0	0	
Kidnapping/Abduction	0	0	Purse-snatching			0	0
Total	9	5	Shoplifting		5 1	0	1
			Theft From Building		5 0	0	
Group B Arrests			Theft From Coin Machine Theft From Motor Vehicle		0 0		1
Offense	Adult	Juvenile	Theft of Motor Vehicle Parts		0 0		1
Bad Checks	0	0	All Other Larceny	1			0
Curfew/Loitering/Vagrancy		0	Crimes Against Society				
Disorderly Conduct	3	0	Animal Cruelty	C	0	0	0
DUI	5	0	Drug/Narcotic Violations	7	3	2	
Family-Non Violent	0	0	Drug Equipment Violations	6		2	
Liquor Law Violations	2	1	Betting/Wagering Operating/Promoting Gambling	0		0	
Peeping Tom	0	0	Gambling Equipment Violations	0		0	1
Trespass	1	0	Sports Tampering	O		0	1
All Other Offenses	1	0	Pornography/Obscene Material	1	0	0	
Total Group B	12	1	Prostitution	0		0	
•			Prostitution Assisting/Promoting Purchasing Prostitution	0		0	
			Weapon Law Violations	4		2	
			Total Group A Offenses	78	16	12	1

# <u>University of North Dakota PD – 2017</u>

2017 Population Estimat	e	N/A		Offen	ses	Arre	ests
Offense Overview			Group A Offenses	Reported	Cleared	Adult	Juvenile
Offense Total		360	Crimes Against Persons				
Number Cleared		124	Murder	0	0	0	0
Percent Cleared		34.44 %	Negligent Manslaughter	0	0	0	0
Percent Cleared		34.44 %	Kidnapping/Abduction	1 5	1	0	0 0
Group A Crimes per 100 population	,000	N/A	Rape Sodomy	0	0		0
population			Sexual Assault w/Object	0	0	0	0
Arrest Overview			Fondling	6 0	0	0 0	0
Total Arrests		416	Incest Statutory Rape	0	0	0	0
Adult Arrests		406	Aggravated Assault	3	1	1	0
Juvenile Arrests		10	Simple Assault	14	7	6	0
Unknown Age		0	Intimidation	7	3	3	0
Officiowit Age		U	Stalking Commercial Sex Acts	23 0	1	0	0 0
Arrests per 100,000 popul	ation	N/A	Involuntary Servitude	0	0		0
			Crimes Against Property		<u> </u>	J	
Average number offenses	incident	1.21	Arson		0	0	0
			Bribery				0
Domestic Incident Victims			Burglary	15			0
Offense	Reported	Cleared	Counterfeiting/Forgery		0	0	0
			Destruction/Damage/Vandalism	57	7 1	0	0
Murder	0	0	Embezzlement		0	-	0
Aggravated Assault	2	1	Extortion/Blackmail		1 .		0
Simple Assault	4	4	False Pretenses Credit Card/ATM Fraud		0 0		0 0
Intimidation	2	1	Impersonation		0		0
Stalking	2	1	Welfare Fraud		0		0
Rape	0	0	Wire Fraud		L 0	0	0
Sodomy	0	0	Identity Theft	(	0	0	0
Sexual Assault w/Object	0	0	Hacking/Computer Invasion		0		0
Fondling	0	0	Motor Vehicle Theft Robbery		0	0	0 0
Incest	0	0	Stolen Property Offenses		l 1 l 1	2 0	0
Statutory Rape	0	0	Pocket-picking		0		0
Kidnapping/Abduction	1	1	Purse-snatching		0	0	0
Total	11	8	Shoplifting	:	1	1	0
			Theft From Building	20			0
Group B Arrests			Theft From Coin Machine		0		0
Offense	Adult	Juvenile	Theft From Motor Vehicle Theft of Motor Vehicle Parts		0 0		0 0
Bad Checks	O Addit	0	All Other Larceny	83			0
		0	Crimes Against Society				
Curfew/Loitering/Vagrancy Disorderly Conduct	6	0	Animal Cruelty	0	0	0	0
· ·		-	Drug/Narcotic Violations	48		41	
DUI	67	2	Drug Equipment Violations	54			
Family-Non Violent	0	0	Betting/Wagering	0	0	0	0
Liquor Law Violations	226	5	Operating/Promoting Gambling	0	0		0
Peeping Tom	0	0	Gambling Equipment Violations	0	0		0
Trespass	5	0	Sports Tampering Pornography/Obscene Material	0	0		0 0
All Other Offenses	16	0	Prostitution	0	0		0
Total Group B	320	7	Prostitution Assisting/Promoting	0	0		0
			Purchasing Prostitution	0	0	0	0
			Weapon Law Violations	4	3		0
			Total Group A Offenses	360	124	86	3

# <u>Valley City Police Department – 2017</u>

2017 Population Estimate 6,558			Offer	ises	Arrests		
Offense Overview			Group A Offenses	Reported	Cleared	Adult	Juvenile
Offense Total	Offense Total 429						
Number Cleared		197	Murder	0	0	0	0
Percent Cleared		45.92 %	Negligent Manslaughter	0	0	0	0
			Kidnapping/Abduction Rape	0 1	0	0 0	0 0
Group A Crimes per 100 population	,000	6,541.6	Sodomy	0	0	0	0
population			Sexual Assault w/Object	0	0	0	0
Arrest Overview			Fondling	8	4	0	0
Total Arrests		242	Incest Statutory Rape	0 0	0	0 0	0 0
Adult Arrests			Aggravated Assault	10	5	5	0
Juvenile Arrests		25	Simple Assault	58	51	24	1
Unknown Age		0	Intimidation	8	4	2	0
Ulikilowii Age		U	Stalking Commercial Sex Acts	20 0	7 0	0 0	0 0
Arrests per 100,000 popula	ation	3690.1	Involuntary Servitude	0	0	0	0
			Crimes Against Property				
Average number offenses/	incident	1.19	Arson	1	1 0	0	0
Domestic Incident			Bribery	(		0	
Victims			Burglary	18	5	2	0
Offense	Reported	Cleared	Counterfeiting/Forgery	1		0	
Murder	. 0	0	Destruction/Damage/Vandalism Embezzlement	49	9 10 L 0	4 0	
Aggravated Assault	7		Extortion/Blackmail			0	
Simple Assault	33	29	False Pretenses			0	
Intimidation	1	1	Credit Card/ATM Fraud	6	5 0	0	0
Stalking	6	2	Impersonation		2 1	0	
Rape	0	0	Welfare Fraud		0	0	
Sodomy	0	0	Wire Fraud Identity Theft	(	1	0	
Sexual Assault w/Object	0	0	Hacking/Computer Invasion	(		0	
Fondling	3	2	Motor Vehicle Theft	14	1 5	0	0
Incest	0	0	Robbery	(		0	
Statutory Rape	0	0	Stolen Property Offenses	4	·	0	
Kidnapping/Abduction	0	0	Pocket-picking Purse-snatching	(		0	_
Total	50	39	Shoplifting	13		0	
Total	50	33	Theft From Building	2	1 0	0	0
Group B Arrests			Theft From Coin Machine	(	0	0	0
	Adult	Juvenile	Theft of Mater Vehicle		0	0	_
Offense			Theft of Motor Vehicle Parts All Other Larceny	99		0	
Bad Checks	0	0	Crimes Against Society	9.	20	•	,
Curfew/Loitering/Vagrancy		4	Animal Cruelty	0	0	0	0
Disorderly Conduct	8	0	Drug/Narcotic Violations	37	1	19	
DUI	36	0	Drug Equipment Violations	50	1	21	
Family-Non Violent	0 4		Betting/Wagering	0	0	0	0
Liquor Law Violations	55 7		Operating/Promoting Gambling	0		0	
Peeping Tom	ŭ		Gambling Equipment Violations Sports Tampering	0 0	1	0	
		Pornography/Obscene Material	5		0		
	iii Other Orienses 22 0		Prostitution	0	1	0	
Total Group B	128	17	Prostitution Assisting/Promoting	0	0	0	0
			Purchasing Prostitution	0		0	1
			Weapon Law Violations Total Group A Offenses	4 <b>29</b>		89	8 8
			Total Group A Offenses	429	197	69	8

# **Wahpeton Police Department – 2017**

2017 Population Estimat	e	7,841		Offer	ses	Arre	ests
Offense Overview			Group A Offenses	Reported	Cleared	Adult	Juvenile
Offense Total		453	Crimes Against Persons				
Number Cleared	Number Cleared 194		Murder	0	0		0
Percent Cleared		42.83 %	Negligent Manslaughter	0	0	1	0
			Kidnapping/Abduction Rape	3	2	0 1	0
Group A Crimes per 100 population	,000	5,777.3	Sodomy	0	0	0	0
population			Sexual Assault w/Object	0	0	1	0
Arrest Overview			Fondling	15	8		9
Total Arrests		363	Incest Statutory Rape	0 3	0	0	0
Adult Arrests		269	Aggravated Assault	11	7	7	0
Juvenile Arrests		94	Simple Assault	62	43	29	7
			Intimidation	7	3		0
Unknown Age		0	Stalking Commercial Sex Acts	0 0	0	0 0	0
Arrests per 100,000 popul	ation	4,629.5	Involuntary Servitude	0	0	1	0
		·	Crimes Against Property				
Average number offenses	incident	1.13	Arson		0	0	0
Domestic Incident			Bribery				
Victims			Burglary	2	7 7	4	0
Offense	Reported	Cleared	Counterfeiting/Forgery				
Murder	. 0	0	Destruction/Damage/Vandalism Embezzlement	9	7 28 L 0		
Aggravated Assault	4	4	Extortion/Blackmail		0 0		
Simple Assault	32	22	False Pretenses	8	3 4	3	0
Intimidation	2	2	Credit Card/ATM Fraud		3		
Stalking	0	0	Impersonation		0		
Rape	0	0	Welfare Fraud Wire Fraud		0 0		
Sodomy	0	0	Identity Theft		5 0		
Sexual Assault w/Object	0	0	Hacking/Computer Invasion	(	0	0	0
Fondling	3	1	Motor Vehicle Theft		1 4	1	
Incest	0	0	Robbery		0		
Statutory Rape	2	1	Stolen Property Offenses Pocket-picking		2 2		
Kidnapping/Abduction	1	1	Purse-snatching		0	1	_
Total	44	31	Shoplifting	10	5	2	1
			Theft From Building		0		
Group B Arrests			Theft From Coin Machine Theft From Motor Vehicle	18	0 3		0 9
Offense	Adult	Juvenile	Theft of Motor Vehicle Parts	10			
Bad Checks	0	0	All Other Larceny	120			
Curfew/Loitering/Vagrancy		4	Crimes Against Society				
Disorderly Conduct	7	10	Animal Cruelty	0	0	0	0
DUI	21 0		Drug/Narcotic Violations	21	21		
Family-Non Violent	1 3		Drug Equipment Violations	21			
Liquor Law Violations	53 5		Betting/Wagering Operating/Promoting Gambling	0			
Peeping Tom			Gambling Equipment Violations	0			
Trespass			Sports Tampering	0		1	
All Other Offenses	'		Pornography/Obscene Material	0			
Total Group B			Prostitution	0			
			Prostitution Assisting/Promoting Purchasing Prostitution	0			0
			Weapon Law Violations	3	3	1	1
			Total Group A Offenses	453	194	118	56

# Watford City Police Department – 2017

2017 Population Estimate 8,015			Offer	ises	Arrests		
Offense Overview		Group A Offenses	Reported	Cleared	Adult	Juvenile	
Offense Total		519	Crimes Against Persons				
Number Cleared		277	Murder	0	0	0	0
Percent Cleared		53.37 %	Negligent Manslaughter	0	0	0	0
1 Crochi Olcarca			Kidnapping/Abduction Rape	0 3	0	0 1	0 0
Group A Crimes per 100 population	0,000	6,475.4	Sodomy	0	0	0	0
population			Sexual Assault w/Object	0	0	0	0
Arrest Overview			Fondling 	4	2	1	0
Total Arrests		437	Incest Statutory Rape	0 3	0	0 1	0 0
Adult Arrests		416	Aggravated Assault	24	18	16	1
		21	Simple Assault	58	37	31	3
Juvenile Arrests			Intimidation	24	13	7	1
Unknown Age		0	Stalking	3	1	1	0
Arrests per 100,000 popul	ation	5,452.3	Commercial Sex Acts Involuntary Servitude	0	0	0 0	0 0
7 coto po. 100,000 popu.	a	0, .02.0	Crimes Against Property	U	0	U	U
Average number offenses	/incident	1.31			n ^	^	2
			Arson Bribery		0 0	0	
Domestic Incident Victims			Burglary	2:		2	
Offense	Reported	Cleared	Counterfeiting/Forgery	ģ		0	
			Destruction/Damage/Vandalism	43		4	
Murder	0	0	Embezzlement		1 0	0	
Aggravated Assault	15	11	Extortion/Blackmail False Pretenses	1,1		0	
Simple Assault	43	31	Credit Card/ATM Fraud	10	5 3 2 0	0	0
Intimidation	5	4	Impersonation		0	0	0
Stalking	2	1	Welfare Fraud	(	0	0	0
Rape	2	1	Wire Fraud	(	0	0	
Sodomy	0	0	Identity Theft		0	0	
Sexual Assault w/Object	0	0	Hacking/Computer Invasion  Motor Vehicle Theft	2:		0	0 4
Fondling .	1	1	Robbery		0 0	0	1
Incest	0	0	Stolen Property Offenses	3	3 3	2	0
Statutory Rape	1	0	Pocket-picking	(	0	0	0
Kidnapping/Abduction	0	0	Purse-snatching	(	0	0	0
Total	69	49	Shoplifting Theft From Building		1 0	0	0
			Theft From Coin Machine		0 0	0	0
Group B Arrests			Theft From Motor Vehicle	(	5 1	1	0
Offense	Adult	Juvenile	Theft of Motor Vehicle Parts		2 0	0	0
Bad Checks	0	0	All Other Larceny	74	4 7	4	0
Curfew/Loitering/Vagrancy	<i>,</i> 0	0	Crimes Against Society				
Disorderly Conduct	43	0	Animal Cruelty	0	1	0	
DUI	150	0	Drug/Narcotic Violations	85		74	-
Family-Non Violent	0	0	Drug Equipment Violations Betting/Wagering	87 0		19 0	
Liquor Law Violations	18	4	Operating/Promoting Gambling	0		0	
Peeping Tom	0	0	Gambling Equipment Violations	0	0	O	0
Trespass	espass 4 0		Sports Tampering	0		0	
All Other Offenses	I Other Offenses 28 0		Pornography/Obscene Material	1		0	1
Total Group B	243	4	Prostitution Prostitution Assisting/Promoting	0		0	
			Purchasing Prostitution			0	
			Weapon Law Violations	14		5	0
			Total Group A Offenses	519	277	173	17

### <u>West Fargo Police Department – 2017</u>

2017 Population Estimate 36,624			Offer	ises	Arrests		
Offense Overview		Group A Offenses	Reported	Cleared	Adult	Juvenile	
Offense Total		1,738	Crimes Against Persons				
Number Cleared	Number Cleared 8/8 I		Murder	0	0	0	0
Percent Cleared		50.52 %	Negligent Manslaughter	0	0	0	0
i ercent Oleared			Kidnapping/Abduction Rape	3 12	0 4	1 3	0 2
Group A Crimes per 100 population	,000	4,745.5	Sodomy	2	0	0	0
population			Sexual Assault w/Object	0	0	0	0
Arrest Overview			Fondling Incest	22 0	5 0	1 0	1 0
Total Arrests		1,131	Statutory Rape	5	1	0	1
Adult Arrests		913	Aggravated Assault	35	18	21	2
Juvenile Arrests		218	Simple Assault	214	133	75	35
Unknown Age		0	Intimidation	39	17	8	2 0
Offiction Age		O	Stalking Commercial Sex Acts	6 0	3 0	2 0	0
Arrests per 100,000 popula	ation	3,088.1	Involuntary Servitude	0	0	0	0
			Crimes Against Property				
Average number offenses/	incident	1.27	Arson	(	0	0	0
Domestic Incident			Bribery			0	
Victims			Burglary	86		7	2
Offense	Reported	Cleared	Counterfeiting/Forgery	37	7 8	7	0
Murder	0	0	Destruction/Damage/Vandalism	133		6	1
			Embezzlement	8		1	
Aggravated Assault	19		Extortion/Blackmail False Pretenses	31		0 8	
Simple Assault	151		Credit Card/ATM Fraud	14		0	
Intimidation	20	11	Impersonation	16		0	1
Stalking	4	3	Welfare Fraud	(	0	0	0
Rape	5	4	Wire Fraud	12		0	1
Sodomy	1	0	Identity Theft	22		0	
Sexual Assault w/Object	0	0	Hacking/Computer Invasion  Motor Vehicle Theft	45		0	0 2
Fondling	4	0	Robbery			1	1
Incest	0	0	Stolen Property Offenses	13	1 10	6	1
Statutory Rape	4	1	Pocket-picking	(	0	0	0
Kidnapping/Abduction	2	0	Purse-snatching	(		0	1
Total	210	135		67		20	
			Theft From Building Theft From Coin Machine	4		0	
Group B Arrests			Theft From Motor Vehicle	7		0	1
Offense	Adult	Juvenile	Theft of Motor Vehicle Parts	į	5 0	0	0
Bad Checks	0	0	All Other Larceny	227	7 30	20	15
Curfew/Loitering/Vagrancy	0	7	Crimes Against Society				
Disorderly Conduct	8	52	Animal Cruelty	2		1	0
DUI	155	1	Drug/Narcotic Violations	266			
Family-Non Violent	7	0	Drug Equipment Violations	284		129	
Liquor Law Violations	62	18	Betting/Wagering Operating/Promoting Gambling	0		0	1
Peeping Tom	0	0	Gambling Equipment Violations	0		0	
Trespass	· •		Sports Tampering	0		0	
All Other Offenses			Pornography/Obscene Material	18		0	5
Total Group B			Prostitution	0		0	
Total Group D	0.7	.00	Prostitution Assisting/Promoting	0		0	
			Purchasing Prostitution Weapon Law Violations	29		0 12	
			Total Group A Offenses	1,738			
				.,,,,	0.0		

### <u>Williston Police Department – 2017</u>

2017 Population Estimat	е	28,748		Offenses		Arrests	
Offense Overview			Group A Offenses	Reported	Cleared	Adult	Juvenile
Offense Total		2,073	Crimes Against Persons				
Number Cleared	Number Cleared 1 (129 )		Murder	1	1	1	0
Percent Cleared		49.64 %	Negligent Manslaughter	0	0	0	0
i ercent Gleared		43.04 /0	Kidnapping/Abduction Rape	10 15	4	3	0
Group A Crimes per 100 population	,000	7,210.9	Sodomy Sexual Assault w/Object	1 1	0		0
Arrest Overview			Fondling Incest	35 5	11	6	0
Total Arrests		2,311	Statutory Rape	11	0	0	0
Adult Arrests		2,052	Aggravated Assault	75	46		0
Juvenile Arrests		259	Simple Assault	272	205	155	18
Unknown Age		0	Intimidation Stalking	35 5	16 1	9	3
Officiowit Ago		· ·	Commercial Sex Acts	1	1	1	0
Arrests per 100,000 popula	ation	8,038.8	Involuntary Servitude	0	0	_	0
			Crimes Against Property				
Average number offenses/	incident	1.23	Arson	8	3 2	1	0
Domestic Incident			Bribery				
Victims			Burglary	127	30	33	4
Offense	Reported	Cleared	Counterfeiting/Forgery	57	7 8	12	0
Murder	0	0	Destruction/Damage/Vandalism	216			
	43		Embezzlement	4	1 -		
Aggravated Assault		32 149	Extortion/Blackmail False Pretenses	40			1
Simple Assault	183		Credit Card/ATM Fraud	21			0
Intimidation	6	4	Impersonation	48 7		3	
Stalking	2	0	Welfare Fraud	1	. 0	0	0
Rape	2	1	Wire Fraud	3		0	
Sodomy	1	0	Identity Theft	3		3	
Sexual Assault w/Object	0	0	Hacking/Computer Invasion  Motor Vehicle Theft	69		0 12	
Fondling	7	5	Robbery	7		7	
Incest	5	1	Stolen Property Offenses	22		11	2
Statutory Rape	1	0	Pocket-picking	(	0	0	0
Kidnapping/Abduction	4	2	Purse-snatching	1	Ĭ	0	
Total	254	194	Shoplifting	131			
			Theft From Building Theft From Coin Machine	31			
Group B Arrests			Theft From Motor Vehicle	68			
Offense	Adult	Juvenile	Theft of Motor Vehicle Parts	5			
Bad Checks	1	0	All Other Larceny	267	48	32	. 8
Curfew/Loitering/Vagrancy	. 0	29	Crimes Against Society				
Disorderly Conduct	111	88	Animal Cruelty	6	2	1	0
DUI	211	0	Drug/Narcotic Violations	234			
Family-Non Violent	0 0		Drug Equipment Violations	195			
Liquor Law Violations	66	9	Betting/Wagering	0	0		
Peeping Tom	0	0	Operating/Promoting Gambling Gambling Equipment Violations	0	0		1
Trespass	13	0	Sports Tampering	0	0		
All Other Offenses			Pornography/Obscene Material	13	2		0
			Prostitution	0	0	0	0
Total Group B	1,301	151	Prostitution Assisting/Promoting	0	0		
			Purchasing Prostitution	0	0	1	0
			Weapon Law Violations Total Group A Offenses	27 <b>2,073</b>	22 <b>1,029</b>		1 108
			Total Group A Offenses	2,073	1,029	151	108

# Wishek Police Department – 2017

2017 Population Estimate	2017 Population Estimate 945			Offen	ses	Arrests		
Offense Overview		Group A Offenses	Reported	Cleared	Adult	Juvenile		
Offense Total		8	Crimes Against Persons					
Number Cleared	Number Cleared 4		Murder	0	0	0	0	
Percent Cleared		-	Negligent Manslaughter	0	0	1	0	
reiceill Cleared		50.00 %	Kidnapping/Abduction	0	0	1	0 0	
Group A Crimes per 100 population	,000	846.6	Rape Sodomy	0	0	1		
L of money.			Sexual Assault w/Object	0	0	1	0	
Arrest Overview			Fondling Incest	0	0	0 0	0 0	
Total Arrests		6	Statutory Rape	0	0	1	0	
Adult Arrests		6	Aggravated Assault	1	1		0	
Juvenile Arrests		0	Simple Assault Intimidation	1 0	1		0	
Unknown Age		0	Stalking	0	0	0	0	
-			Commercial Sex Acts	0	0	0	0	
Arrests per 100,000 popula	ation	634.9	Involuntary Servitude	0	0	0	0	
Avorago number offenses	incident	1.00	Crimes Against Property					
Average number offenses/	ncident	1.00	Arson	(	0	0	0	
Domestic Incident			Bribery	(	1		1	
Victims			Burglary					
Offense	Reported	Cleared	Counterfeiting/Forgery Destruction/Damage/Vandalism	(				
Murder	0	0	Embezzlement					
Aggravated Assault	sault 1 1		Extortion/Blackmail	(	0	0	0	
Simple Assault	1	1	False Pretenses	(	0	0	0	
Intimidation	0	0	Credit Card/ATM Fraud	(				
Stalking	0	0	Impersonation Welfare Fraud	(				
Rape	0	0	Wire Fraud					
Sodomy	0	0	Identity Theft				_	
Sexual Assault w/Object	0	0	Hacking/Computer Invasion	(	0	0	0	
Fondling	0	0	Motor Vehicle Theft	(				
Incest	0	0	Robbery	(	1			
Statutory Rape	0	0	Stolen Property Offenses Pocket-picking		1	1	_	
Kidnapping/Abduction	0	0	Purse-snatching					
Total	2	2	Shoplifting	(	0	0	0	
			Theft From Building	:				
Group B Arrests			Theft From Coin Machine	(		1	_	
Offense	Adult	Juvenile	Theft From Motor Vehicle Theft of Motor Vehicle Parts	(				
Bad Checks	0	0	All Other Larceny					
Curfew/Loitering/Vagrancy		0	Crimes Against Society					
Disorderly Conduct	0	0	Animal Cruelty	C	0	0	0	
DUI	o o		Drug/Narcotic Violations	1				
Family-Non Violent			Drug Equipment Violations	O	0	0	0	
Liquor Law Violations			Betting/Wagering	0				
·	eeping Tom 0 0		Operating/Promoting Gambling Gambling Equipment Violations	0				
respass 0 0		Sports Tampering						
All Other Offenses			Pornography/Obscene Material	0				
	2 <b>2</b>	0	Prostitution	C	0	0	0	
Total Group B	2	U	Prostitution Assisting/Promoting	C			_	
			Purchasing Prostitution	0	1		1	
			Weapon Law Violations Total Group A Offenses	8		0 4		
			Total Gloup A Oliciises			"	U	

# ND State Highway Patrol – 2017

2017 Population Estimat	e	N/A		Offenses		Arre	ests
Offense Overview			Group A Offenses	Reported	Cleared	Adult	Juvenile
Offense Total		1,149	Crimes Against Persons				
	Number Cleared 1 143		Murder	0	0	0	0
Percent Cleared		99.48 %	Negligent Manslaughter	3	3	2	0
			Kidnapping/Abduction Rape	0	0	0	0
Group A Crimes per 100 population	,000	N/A	Sodomy	0	0	0	0
1 -1			Sexual Assault w/Object	0	0	0	0
Arrest Overview			Fondling Incest	0	0	0	0
Total Arrests		2,413	Statutory Rape	0	0	0	0
Adult Arrests		2,273	Aggravated Assault	3	3	0	0
Juvenile Arrests		140	Simple Assault Intimidation	14 5	14 5	12 1	2 0
Unknown Age		0	Stalking	0	0	0	0
· ·			Commercial Sex Acts	0	0	0	0
Arrests per 100,000 popula	ation	N/A	Involuntary Servitude	0	0	0	0
Average number offenses	(incident	1.57	Crimes Against Property				
Average number offenses/	incident	1.37	Arson	(	0	0	0
Domestic Incident			Bribery	(		0	
Victims			Burglary	(		0	
Offense	Reported	Cleared	Counterfeiting/Forgery Destruction/Damage/Vandalism	3		3 5	
Murder	0	0	Embezzlement	(		0	
Aggravated Assault	0	0	Extortion/Blackmail	(	0	0	0
Simple Assault	10	10	False Pretenses	17	17	7	
Intimidation	0	0	Credit Card/ATM Fraud	(	1	0	
Stalking	0	0	Impersonation Welfare Fraud	2		2	
Rape	0	0	Wire Fraud			0	
Sodomy	0	0	Identity Theft	(	0	0	0
Sexual Assault w/Object	0	0	Hacking/Computer Invasion	(	0	0	0
Fondling	0	0	Motor Vehicle Theft	11	1	6	
Incest	0	0	Robbery Stolen Property Offenses	16		0 15	
Statutory Rape	0	0	Pocket-picking	10		0	
Kidnapping/Abduction	0	0	Purse-snatching	(		0	
Total	10	10	Shoplifting	(	0	0	0
			Theft From Building	(			
Group B Arrests			Theft From Coin Machine Theft From Motor Vehicle	(		0	
Offense	Adult	Juvenile	Theft of Motor Vehicle Parts	1			
Bad Checks	0	0	All Other Larceny	(			
Curfew/Loitering/Vagrancy		0	Crimes Against Society				
Disorderly Conduct	13	0	Animal Cruelty	0	0	0	0
DUI	1,123		Drug/Narcotic Violations	494	493	263	12
Family-Non Violent	1,120	0	Drug Equipment Violations	527	527	397	
Liquor Law Violations	167	49	Betting/Wagering	0	0		
Peeping Tom	0	0	Operating/Promoting Gambling Gambling Equipment Violations	0	0		
Trespass	12	0	Sports Tampering	0	0		
All Other Offenses			Pornography/Obscene Material	0	0		
Total Group B	1,536		Prostitution	0	0		
Total Group B	1,330	99	Prostitution Assisting/Promoting	0	0		
			Purchasing Prostitution Weapon Law Violations	0 44	0 44	0 24	
			Total Group A Offenses	1,149	1,143		
				.,. 10	.,. 70	. 57	

# ND Parks & Recreation Department – 2017

2017 Population Estimate N/A			Offer	ises	Arrests		
Offense Overview		Group A Offenses	Reported	Cleared	Adult	Juvenile	
Offense Total		0	Crimes Against Persons				
Number Cleared		0	Murder	0	0	0	0
Percent Cleared		0.00 %	Negligent Manslaughter	0	0	0	0
Percent Cleared		0.00 %	Kidnapping/Abduction Rape	0	0		0
Group A Crimes per 100	0,000	N/A	Sodomy	0	0	0	0
population			Sexual Assault W/Object	0	0	0	0
Arrest Overview			Fondling	0	0	0	0
Total Arrests		1	Incest	0	0		0
		1	Statutory Rape Aggravated Assault	0	0	0	0
Adult Arrests		•	Simple Assault	0	0	1	0
Juvenile Arrests		0	Intimidation	0	0	0	0
Unknown Age		0	Stalking	0	0	0	0
Arrests per 100,000 popul	ation	N/A	Commercial Sex Acts	0	0		0
Arrests per 100,000 popul	ation	IN/A	Involuntary Servitude Crimes Against Property	0	0	0	0
Average number offenses	/incident	0.00					
			Arson Bribery		0 0		
Domestic Incident Victims			Burglary				
Offense	Reported	Cleared	Counterfeiting/Forgery		0		
	·		Destruction/Damage/Vandalism	(	0	0	0
Murder	0	0	Embezzlement		0	0	
Aggravated Assault	0	0	Extortion/Blackmail		0		
Simple Assault	0	0	False Pretenses Credit Card/ATM Fraud		0 0		
Intimidation	0	0	Impersonation		0 0		
Stalking -	0	0	Welfare Fraud		0	0	0
Rape	0	0	Wire Fraud		0		
Sodomy	0	0	Identity Theft		0		
Sexual Assault W/Object	0	0	Hacking/Computer Invasion  Motor Vehicle Theft		0 0		1
Fondling	0	0	Robbery		0 0	0	1
Incest	0	0	Stolen Property Offenses	(	0	0	0
Statutory Rape	0	0	Pocket-picking	(	0	0	
Kidnapping/Abduction	0	0	Purse-snatching		0	0	
Total	0	0	Shoplifting Theft From Building		0 0		1
			Theft From Coin Machine		0 0		
Group B Arrests			Theft From Motor Vehicle	(	0	0	0
Offense	Adult	Juvenile	Theft of Motor Vehicle Parts		0		1
Bad Checks	0	0	All Other Larceny		0 0	0	0
Curfew/Loitering/Vagrancy	0	0	Crimes Against Society				
Disorderly Conduct	1		Animal Cruelty	(			
DUI	0	0	Drug/Narcotic Violations Drug Equipment Violations	(			l I
Family-Non Violent	0	0	Betting/Wagering				
Liquor Law Violations	0	0	Operating/Promoting Gambling			_	
Peeping Tom	0	0	Gambling Equipment Violations	C			
Trespass	0 (		Sports Tampering	(			
All Other Offenses	l Other Offenses 0 0		Pornography/Obscene Material Prostitution			0	0
Total Group B	1	0	Prostitution Prostitution Assisting/Promoting			0	
			Purchasing Prostitution				
			Weapon Law Violations	C			
			Total Group A Offenses	C	0	0	0

### **NIBRS OFFENSE DEFINITIONS**

#### NATIONAL INCIDENT-BASED CRIME REPORTING OFFENSE DEFINITIONS

Offenses in National Incident-Base Reporting System are divided into two groups designated as Group A and Group B crimes. Information on the number of Group A offenses known to law enforcement, the number cleared by arrest or exceptional means, and the number of persons arrested is reported monthly. Arrest data are reported for Group A and Group B offenses.

<u>NOTE</u>: The classifications of these offenses for NIBRS reporting purposes as of 2015 are based on law enforcement investigation as opposed to determination by a court, medical examiner, jury, or other judicial hearing.

#### **GROUP 'A' OFFENSES:**

#### ANIMAL CRUELTY

Offense Code **720** (Crimes Against Society)

Intentionally, knowingly, or recklessly taking an action that mistreats or kills any animal without just cause, such as torturing, tormenting, mutilation, maiming, poisoning, or abandonment. Included are instances of duty to provide care, e.g., shelter, food, water, care if sick or injured; transporting or confining an animal in a manner likely to cause injury or death; causing an animal to fight with another; inflicting excessive or repeated unnecessary pain or suffering, e.g., uses objects to beat or injure an animal. This definition does not include proper maintenance of animals for show or sport; use of animals for food, lawful hunting, fishing or trapping.

#### **ARSON**

Offense Code **200** (Crimes Against Property)

To unlawfully and intentionally damage, or attempt to damage, any real or personal property by fire or incendiary device.

#### ASSAULT – AGGRAVATED

Offense Code **13A** (Crimes Against Persons)

An unlawful attack by one person upon another wherein the offender uses or displays a weapon in a threatening manner, or the victim suffers obvious severe or aggravated bodily injury involving apparent broken bones, loss of teeth, possible internal injury, severe laceration, or loss of consciousness.

#### ASSAULT – SIMPLE

Offense Code **13B** (Crimes Against Persons)

An unlawful physical attack by one person upon another where neither the offender displays a weapon, nor the victim suffers obvious severe or aggravated bodily injury involving apparent broken bones, loss of teeth, possible internal injury, severe laceration, or loss of consciousness.

#### ASSAULT – INTIMIDATION

Offense Code **13C** (Crimes Against Persons)

To unlawfully place another person in reasonable fear of bodily harm through the use of threatening words and/or other conduct, but without displaying a weapon or subjecting the victim to actual physical attack.

#### ASSAULT - STALKING

Offense Code **13D** (Crimes Against Persons)

To engage in an intentional pattern of conduct consisting of two or more acts directed at a specific person which frightens, intimidates, or harasses that person, and which serves no legitimate purpose. The course of conduct must be such as would cause a reasonable person to experience fear, intimidation, or harassment.

**NOTE:** By definition there are no "attempted" assaults, only completed assaults.

#### **BRIBERY** (Except Sports Bribery)

Offense Code **510** (Crimes Against Property)

The offering, giving, receiving or soliciting of anything of value (i.e., a bribe, gratuity, or kickback) to sway the judgment or action of a person in a position of trust or influence.

#### BURGLARY/BREAKING AND ENTERING

Offense Code **220** (Crimes Against Property)

The unlawful entry into a building or other structure with the intent to commit a felony or a theft.

When a hotel, motel, inn or other temporary lodging, or a rental storage facility is burglarized, the number of premises (e.g., rooms, suites, units, storage compartments, etc.) entered must be reported.

Incidental damage resulting from a burglary may be reported under the offense category "Destruction/Damage/Vandalism" if the damage is "substantial".

#### **COUNTERFEITING/FORGERY**

Offense Code **250** (Crimes Against Property)

The altering, copying, or imitation of something, without authority or right, with the intent to deceive or defraud by passing the copy or thing altered or imitated as that which is original or genuine; or the selling, buying, or possession of an altered, copied, or imitated thing with the intent to deceive or defraud.

#### DESTRUCTION/DAMAGE/VANDALISM OF PROPERTY

Offense Code **290** (Crimes Against Property)

To willfully or maliciously destroy, damage, deface, or otherwise injure real or personal property without the consent of the owner or the person having custody or control of it.

Damage that is incidental to the commission of another offense may be reported separately if the damage is "substantial", except the incidental damage caused by fighting a fire caused by an arson offense should be indicated as part of the loss caused by burning.

#### **DRUG/NARCOTIC VIOLATIONS** (Except "DUI)

Offense Code **35A** (Crimes Against Society)

The unlawful cultivation, manufacture, distribution, sale, purchase, use, possession, transportation or importation of any controlled drug or narcotic substance.

#### DRUG EQUIPMENT VIOLATIONS

Offense Code **35B** (Crimes Against Society)

The unlawful manufacture, sale, purchase, possession, or transportation of equipment or devices utilized in preparing or using drugs or narcotics

#### **EMBEZZLEMENT**

Offense Code **270** (Crimes Against Property)

The unlawful misappropriation by an offender to his/her own use or purpose of money, property, or some other thing of value entrusted to his/her care, custody or control.

#### EXTORTION/BLACKMAIL

Offense Code **210** (Crimes Against Property)

To unlawfully obtain money, property, or any other thing of value, either tangible or intangible, through the use or threat of force, misuse of authority, threat of criminal prosecution, threat of destruction of reputation or social standing, or through other coercive means.

#### FRAUD - FALSE PRETENSES/SWINDLE/CONFIDENCE GAME

Offense Code **26A** (Crimes Against Property)

The intentional misrepresentation of existing fact or condition, or the use of some other deceptive scheme or device, to obtain money, goods, or other things of value.

#### FRAUD - CREDIT CARD/AUTOMATIC TELLER MACHINE FRAUD

Offense Code **26B** (Crimes Against Property)

The unlawful use of a credit (or debit) card or automatic teller machine for fraudulent purposes.

#### FRAUD - IMPERSONATION

Offense Code **26C** (Crimes Against Property)

Falsely representing one's identity or position, and acting in the character or position thus unlawfully assumed, to deceive others and thereby gain a profit or advantage, enjoy some right or privilege, or subject another person or entity to an expense, charge, or liability that would not have otherwise been incurred.

#### FRAUD - WELFARE FRAUD

Offense Code **26D** (Crimes Against Property)

The use of deceitful statements, practices, or devices to unlawfully obtain welfare benefits.

#### FRAUD - WIRE FRAUD

Offense Code **26E** (Crimes Against Property)

The use of an electric or electronic communications facility to intentionally transmit a false and/or deceptive message in furtherance of a fraudulent activity.

#### FRAUD - IDENTITY THEFT

Offense Code **26F** (Crime Against Property)

Wrongfully obtaining and using another person's personal data (e.g., name, date of birth, Social Security Number, driver's license number, credit card number).

#### FRAUD - HACKING/COMPUTER INVASION

Offense Code **26G** (Crime Against Property)

Wrongfully gaining access to another person's or institution's computer software, hardware, or network without authorized permissions or security clearances.

#### GAMBLING - BETTING/WAGERING

Offense Code **39A** (Crimes Against Society)

To unlawfully stake money or something else of value on the happening of an uncertain event or on the ascertainment of a fact in dispute.

#### GAMBLING - OPERATING/PROMOTING/ASSISTING GAMBLING

Offense Code **39B** (Crimes Against Society)

To unlawfully operate, promote, or assist in the operation of a game of chance, lottery, or other gambling activity.

#### **GAMBLING – GAMBLING EQUIPMENT VIOLATIONS**

Offense Code **39C** (Crimes Against Society)

To unlawfully manufacture, sell, buy, possess, or transport equipment, devices, and/or goods used for gambling purposes.

#### **GAMBLING – SPORTS TAMPERING**

Offense Code **39D** (Crimes Against Society)

To unlawfully alter, meddle in, or otherwise interfere with a sporting contest or event for the purpose of gaining a gambling advantage.

#### HOMICIDE – MURDER AND NON-NEGLIGENT MANSLAUGHTER

Offense Code **09A** (Crimes Against Persons)

The willful (non-negligent) killing of one human being by another.

"Assault to Murder" and Attempted Murder" are to be reported as Aggravated Assault.

#### **HOMICIDE – NEGLIGENT MANSLAUGHTER**

Offense Code **09B** (Crimes Against Persons)

The killing of another person through negligence. The offense does not include "Vehicular Manslaughter" which is reportable as offense 09E.

#### HUMAN TRAFFICKING – COMMERCIAL SEX ACTS

Offense Code **64A** (Crime Against Person)

Inducing a person by force, fraud, or coercion to participate in commercial sex acts, or in which the person induced to perform such act(s) has not attained 18 years of age.

#### HUMAN TRAFFICKING - INVOLUNTARY SERVITUDE

Offense Code **64B** (Crime Against Person)

The obtaining of a person(s) through recruitment, harboring, transportation, or provision, and subjecting such persons by force, fraud, or coercion into involuntary servitude, peonage, debt bondage, or slavery (not to include commercial sex acts).

#### KIDNAPPING/ABDUCTION

Offense Code **100** (Crimes Against Persons)

The unlawful seizure, transportation, and/or detention of a person against his/her will, or of a minor without the consent of his/her custodial parent(s) or legal guardian(s).

#### LARCENY/THEFT - POCKET-PICKING

Offense Code **23A** (Crimes Against Property)

The theft of articles from another person's physical possession by stealth where the victim usually does not become immediately aware of the theft.

#### LARCENY/THEFT - PURSE-SNATCHING

Offense Code **23B** (Crimes Against Property)

The grabbing or snatching of a purse, handbag, etc., from the physical possession of another person.

#### LARCENY/THEFT - SHOPLIFTING

Offense Code **23**C (Crimes Against Property)

The theft, by someone other than an employee of the victim, of goods or merchandise exposed for sale.

#### LARCENY/THEFT - THEFT FROM BUILDING

Offense Code **23D** (Crimes Against Property)

A theft from within a building which is either open to the general public or to which the offender has legal access.

#### LARCENY/THEFT – THEFT FROM COIN-OPERATED MACHINE OR DEVICE

Offense Code **23E** (Crimes Against Property)

A theft from a machine or device that is operated or activated by the use of coins.

#### LARCENY/THEFT - THEFT FROM MOTOR VEHICLE

Offense Code **23F** (Crimes Against Property)

The theft of articles from a motor vehicle, whether locked or unlocked. (Except "Theft of Motor Vehicle. Parts or Accessories)

#### LARCENY/THEFT - THEFT OF MOTOR VEHICLE PARTS OR ACCESSORIES

Offense Code **23G** (Crimes Against Property)

The theft of any part or accessory affixed to the interior or exterior of a motor vehicle in a manner which would make the item an attachment of the vehicle or necessary for its operation.

#### LARCENY/THEFT - ALL OTHER LARCENY

Offense Code **23H** (Crimes Against Property)

All thefts that do not fit any of the definitions of the specific subcategories of Larceny/Theft listed above.

This subcategory includes thefts from fenced enclosures, boats and airplanes. Thefts of animals, lawn mowers, lawn furniture, hand tools, and farm and construction equipment are also included where no break-in of a structure in involved.

#### MOTOR VEHICLE THEFT

Offense Code **240** (Crimes Against Property)

The theft of a motor vehicle, including automobiles, buses, recreational vehicles, trucks, and other motor vehicles.

#### PORNOGRAPHY/OBSCENE MATERIAL

Offense Code **370** (Crimes Against Society)

The violation of laws or ordinances prohibiting the manufacture, publishing, sale, purchase, or possession of sexually explicit material, e.g., literature, photographs, etc.

#### **PROSTITUTION**

Offense Code **40A** (Crimes Against Society)

To unlawfully engage in sexual relations for profit.

#### PROSTITUTION - ASSISTING OR PROMOTING

Offense Code **40B** (Crimes Against Society)

To solicit customers or transport persons for prostitution purposes; to own, manage, or operate a dwelling or other establishment for the purpose of providing a place where prostitution is performed; or to otherwise assist or promote prostitution.

#### PROSTITUTION – PURCHASING

Offense Code **40C** (Crime Against Society)

To purchase or trade anything of value for commercial sex acts.

#### **ROBBERY**

Offense Code **120** (Crimes Against Property)

The taking or attempting to take anything of value under confrontational circumstances from the control, custody, or care of another person by force or threat of force or violence and/or by putting the victim in fear of immediate harm.

Because some type of assault is an element of the crime of Robbery, an assault should not be reported as a separate crime as long as it was performed in furtherance of the robbery. However, if the injury results in death, a Homicide Offense must also be reported.

In a bank robbery, the primary victim would be the "Financial Institution," but the teller toward whom the robber pointed the gun and made a demand should also be reported as a victim.

#### **SEX OFFENSES – RAPE** (Except "Statutory Rape")

Offense Code **11A** (Crimes Against Persons)

The carnal knowledge of a person, without the consent of the victim, including instances where the victim is incapable of giving consent because of his/her age or because of his/her temporary or permanent mental or physical incapacity.

#### SEX OFFENSES - SODOMY

Offense Code 11B (Crimes Against Persons)

Oral or anal sexual intercourse with another person, without the consent of the victim, including instances where the victim is incapable of giving consent because of his/her age or because of his/her temporary or permanent mental or physical incapacity.

(This includes members of the same sex.)

#### SEX OFFENSES - SEXUAL ASSAULT WITH AN OBJECT

Offense Code **11C** (Crimes Against Persons)

To use an object or instrument to unlawfully penetrate, however slightly, the genital or anal opening of the body of another person, without the consent of the victim, including instances where the victim is incapable of giving consent because of his/her age or because of his/her temporary or permanent mental or physical incapacity.

#### SEX OFFENSES - FONDLING

Offense Code **11D** (Crimes Against Persons)

The touching of the private body parts of another person for the purpose of sexual gratification, without consent of the victim including instances where the victim is incapable of giving consent because of his/her age or because of his/her temporary or permanent mental or physical incapacity.

#### SEX OFFENSES, NON-FORCIBLE – INCEST

Offense Code **36A** (Crimes Against Persons)

Non-forcible sexual intercourse between persons who are related to each other within the degrees wherein marriage is prohibited by law.

#### SEX OFFENSES, NON-FORCIBLE - STATUTORY RAPE

Offense Code **36B** (Crimes Against Persons)

Non-forcible sexual intercourse with a person who is under the statutory age of consent.

"With the consent of the victim" is an element of Statutory Rape. In addition, there is no force or coercion used in Statutory Rape; the act is not an attack.

#### STOLEN PROPERTY OFFENSES

Offense Code **280** (Crimes Against Property)

Receiving, buying, selling, possessing, concealing, or transporting any property with the knowledge that it has been unlawfully taken, as by Burglary, Embezzlement, Fraud, Larceny/Theft, Robbery, etc.

#### WEAPON LAW VIOLATIONS

Offense Code **520** (Crimes Against Society)

The violation of laws or ordinances prohibiting the manufacture, sale, purchase, transportation, possession, concealment, or use of firearms, cutting instruments, explosives, incendiary devices or other deadly weapons.

#### **GROUP 'B' OFFENSES:**

BAD CHECKS (Except counterfeited or forged checks)

Offense Code **90A** (Crimes Against Property)

Knowingly and intentionally writing and/or negotiating checks drawn against insufficient or nonexistent funds.

#### **CURFEW/LOITERING/VAGRANCY**

Offense Code **90B** (Crimes Against Society)

The violation of a court order, regulation, ordinance, or law requiring the withdrawal of persons from the streets of other specified areas; prohibiting persons from remaining in an area or place in an idle or aimless manner; or prohibiting persons from going from place to place without visible means of support.

#### DISORDERLY CONDUCT

Offense Code **90C** (Crimes Against Society)

Any behavior that tends to disturb the public peace or decorum, scandalizes the community, or shock the public sense of morality.

#### DRIVING UNDER THE INFLUENCE

Offense Code **90D** (Crimes Against Society)

Driving or operating a motor vehicle or common carrier while mentally or physically impaired as the result of consuming an alcoholic beverage or using a drug or narcotic. This offense includes being in "Actual Physical Control."

#### **DRUNKENNESS (Except DUI)**

Offense Code **90E** (This is not a crime.)

To drink alcoholic beverages to the extent that one's mental faculties and physical coordination are substantially impaired.

#### **FAMILY OFFENSE, NON-VIOLENT**

Offense Code **90F** (Crimes Against Persons and **Society**)

Unlawful, nonviolent acts by a family member (or legal guardian) that threaten the physical, mental, or economic well-being or morals of another family member, and that are not classifiable as other offenses, such as Assault, Incest, Statutory Rape, etc.

This offense includes: Abandonment; Desertion; Neglect; Nonsupport; Nonviolent Abuse; or Non-Violent Cruelty to other family members. It also includes the nonpayment of court-ordered alimony, as long as it is not considered Contempt of Court within the reporting jurisdiction. Do not include victims of these offenses who are taken into custody for their own protection.

#### **LIQUOR LAW VIOLATIONS** (Except DUI and Drunkenness)

Offense Code **90G** (Crimes Against Society)

The violation of laws or ordinances prohibiting the manufacture, sale, purchase, transportation, possession, or use of alcoholic beverages.

#### PEEPING TOM

Offense Code **90H** (Crimes Against Society)

To secretly look through a window, doorway, keyhole, or other aperture for the purpose of voyeurism.

#### TRESPASS ON REAL PROPERTY

Offense Code **90J** (Crimes Against Society)

To unlawfully enter land, a dwelling, or other real property.

#### **ALL OTHER OFFENSES**

Offense Code **90Z** (Crimes Against Persons, Property and Society)

All crimes that are not Group A offenses and not included in one of the specifically named Group B crime categories listed above.

Traffic offenses, except for Hit and Run, are excluded.

# FULL-TIME LAW ENFORCEMENT EMPLOYEES

#### NUMBER OF FULL-TIME LAW ENFORCEMENT EMPLOYEES REPORTED BY UCR AGENCIES AS OF OCTOBER 31, 2017

		orcement	Civilian	Personnel	7	Total Full-Tim	ne	
Agency	Male	Female	Male	Female	Male	Female	Total	Population
Adams SO	5	1	1/24/20	1 0111110	5	1	6	2,243
Barnes SO	8			1	8	1	9	4,083
Valley City PD	11	1	0	1	11	2	13	6,558
Benson SO	3	1			3	1	4	6,588
Billings SO	5	1			5	1	6	806
Medora PD	2				2		2	136
Bottineau SO	11		4	5	15	5	20	6,446
Bowman SO	4			1	4	1	5	1,456
Bowman PD	4				4		4	1,724
Burke SO	4			1	4	1	5	1,892
Powers Lake PD	2				2		2	296
Burleigh SO	48	4	3	9	51	13	64	16,143
Bismarck PD	107	14	11	19	118	33	151	74,397
Lincoln PD	4				4		4	3,935
Bismarck State PD *	2				2		2	
Cass SO	81	24	22	39	103	63	166	15,420
Fargo PD	149	25	1	22	150	47	197	123,430
West Fargo PD	51	3		14	51	17	68	36.624
NDSU PD *	11	4	2	7	13	11	24	30,021
Cavalier SO	6	-	6	· · · · · · · · · · · · · · · · · · ·	12	11	12	3,711
Dickey SO	4			1	4	1	5	1,869
Ellendale PD	2			1	2	1	2	1,269
Oakes PD	2				2		2	1,769
Divide SO	6				6		6	2,414
Dunn SO	13	2		2	13	4	17	3,147
Killdeer PD	4	1			4	1	5	1,268
Eddy SO	3	1	1		4	1	5	2,297
Emmons SO	5	1	1	1	5	1	6	3,234
Foster SO	2			1	2	1	2	1,178
Carrington PD	4	1			4	1	5	2,039
Golden Valley SO	4	1		1	4	1	5	1,797
Grand Forks SO	32	1		6	32	7	39	9,615
Grand Forks PD	76	12	5	10	81	22	103	58,090
Northwood PD	1	1		10	1	1	2	913
Emerado PD	1	1			1	1	1	430
Thompson PD	1				1		1	1,016
UND PD *	16			1	16	1	17	1,010
Grant SO	3	1		1	3	1	4	2,318
Griggs SO	2	1			2	1	3	2,202
Hettinger SO	4	1		1	4	2	6	2,592
Kidder SO	3	1		1	3	1	4	1,645
Steele PD	1			1	1	1	1	707
LaMoure SO	4	1		1	4	2	6	2,756
Kulm PD		1		1	7		0	341
LaMoure PD	4	1		1	4	2	6	913
Logan SO	3	1		1	3		3	1,100
Napoleon PD	1				1		1	786
McHenry SO	7	1			7	1	8	5,918
McIntosh SO	2	1			2	1	3	1,626
Wishek PD	2	1			2	1	2	945
McKenzie SO	27	3	1	18	28	21	49	5,644
Watford City PD	17	6	1	4	17	10	27	8,015
Arnegard PD	2	U		7	2	10	2	161
McLean SO	25		9	8	34	8	42	9,621
Mercer SO	19	3	8	0	27	3	30	2,686
	5	3	0	1	5	1	6	3,420
Beulah PD Hazen PD	4			1	4	1	4	2,424
Morton SO		-	<u> </u>	7	34	10	44	8,261
Morton SO Mandan PD	32 29	3 5	<u>2</u> 1	7 5	34	10	44	22,369
Mandan PD	29	)	I	٦	30	10	4U	22,369

<sup>\*</sup> Included in City's Population

		orcement	Civilian	Personnel	7	Total Full-Tim	ne	
Agency	Male	Female	Male	Female	Male	Female	Total	Population
Mountrail SO	10	2	1	11	11	13	24	4,866
New Town PD	5	1		1	5	2	7	2,642
Stanley PD	4				4		4	2,974
Nelson SO	4	1		1	4	2	6	2,863
Oliver SO	4	-		1	4	1	5	1,831
Pembina SO	9		7		16		16	5,616
Cavalier PD	3				3		3	1,231
Pierce SO	3		20	14	23	14	37	1,345
Rugby PD	4	1			4	1	5	2,806
Ramsey SO	6	1		1	6	2	8	3,941
Devils Lake PD	13	3	1	1	14	4	18	7,344
Ransom SO	4			1	4	1	5	3,149
Lisbon PD	2	1		1	2	1	3	2,121
Renville SO	5	1			5	1	6	2,121
Sherwood PD	1	1			1	1	1	250
Richland SO	16	2	3	14	19	16	35	8,122
Wahpeton PD	11	3	3	2	19	5	16	7,841
NDSCS PD *	2			··•	2		4	7,041
Rolette SO		1		1 4	12	2		12.006
	6		6	4		4	16	13,086
Rolla PD	3			4	3	4	3	1,331
Sargent SO	5			1	5	1	6	3,811
Sheridan SO	3				3		3	1,292
Sioux SO	1				1		1	4,416
Slope SO	2				2		2	750
Stark SO	24	11		5	24	6	30	6,280
Dickinson PD	31	5	2	17	33	22	55	23,967
Belfield PD	3			1	3	1	4	1,055
South Heart PD	3				3		3	448
Steele SO	3				3		3	1,913
Stutsman SO	12	1	12	8	24	9	33	5,182
Jamestown PD	31			5	31	5	36	15,439
Towner SO	5		1		6		6	2,213
Traill SO	7	1		5	7	6	13	6,240
Hillsboro PD	1				1		1	1,584
Walsh SO	10	1	4	3	14	4	18	6,371
Grafton PD	8	1		1	8	2	10	4,240
Ward SO	31	4	29	26	60	30	90	15,604
Kenmare PD	1	1			1	1	2	1,053
Minot PD	64	17	4	24	68	41	109	50,118
Burlington PD	2				2		2	1,215
Surrey PD	4				4		4	1,453
Berthold PD	1				1		1	502
Wells SO	3		1		4		4	1,785
Harvey PD	3				3		3	1,737
Fessenden PD	1				1		1	462
Williams SO	33	4	16	22	49	26	75	4,777
Tioga PD	4	2	-	2	4	4	8	1,607
Williston PD	41	11	3	18	44	29	73	28,748
Ray PD	1	_			1	-	1	838
Highway Patrol	143	7	6	31	149	68	187	
Total	1,489	198	200	402	1,689	600	2,289	577,393

<sup>\*</sup> Included in City's Population